### **MEETING AGENDA**

The City Council/Successor Agency of the City of Firebaugh Vol. No. 22/06-20

Date/Time: June 20, 2022/6:00 p.m.

### \*SPECIAL NOTICE DUE TO COVID-19 MEETING WILL BE HELD TELECONFERENCE VIA WEBEX, & THE MEETING WILL BE HELD OPEN TO IN-PERSON MEETING

### PURSUANT TO PARAGRAPH 11 OF EXECUTIVE ORDER N-25-20, EXECUTED BY THE GOVERNOR OF CALIFORNIA ON MARCH 12, 2020

Members of the public who wish to address the Council may do so by submitting a written comments to the Deputy Clerk via email deputyclerk@ci.firebaugh.ca.us Please provide: Council Meeting Date, Item Number your comment are pertaining to, Name, Email and comment, no later than 3:00 PM the day of the meeting.

\*Pursuant to Government Code Section 54953 (b)(2), all action taken during this teleconferenced meeting shall be by roll call vote.

### Join Zoom Meeting

https://cityoffirebaugh.my.webex.com/cityoffirebaugh.my/j.php?MTID=mbed989356f5fe7c653c8537a89a67b39

Computer Meeting ID: 25513812463 Meeting password: QzNPDh34rB5

**Phone:** 1-650-479-3208 **Meeting No.** 25513812463 **Meeting password:** (79673434 from phones & video systems)

#### CALL TO ORDER

**ROLL CALL** Mayor Brady Jenkins

Mayor Pro Temp Felipe Pérez Council Member Marcia Sablan Council Member Elsa Lopez Council Member Freddy Valdez

In compliance with the Americans with Disabilities Act, if you need special assistance to access the Andrew Firebaugh Community Center to participate at this meeting, please contact the Deputy City Clerk at (559) 659-2043. Notification 48 hours prior to the meeting will enable the city to make reasonable arrangements to ensure accessibility to the Andrew Firebaugh Community Center.

Any writing or documents provided to the City Council regarding any item on this agenda will be made available for public inspection at City Hall, in the Deputy City Clerk's office, during normal business hours.

### PLEDGE OF ALLEGIANCE

APPROVAL OF THE AGENDA

**PUBLIC COMMENT** 

**PRESENTATION** 

### CONSENT CALENDAR

Items listed on the calendar are considered routine and are acted upon by one motion unless any Council member requests separate action. Typical items include minutes, claims, adoption of ordinances previously introduced and discussed, execution of agreements and other similar items.

- 1. APPROVAL OF MINUTES The City Council regular meeting on June 6, 2022.
- 2. WARRANT REGISTER Period starting May 1 and ending on May 31, 2022.

May 2022 General Warrants #42766 - #42879 \$ 822,937.68
Payroll Warrants #71774 - #71792 \$ 136,594.69

TOTAL \$ 959,532.37

3. RESOLUTION NO. 22-28 - A RESOLUTION OF THE CITY COUNCIL OF THE CITY OF FIREBAUGH AUTHORIZING USE OF EMERGENCY REMOTE TELECONFERENCING PROVISIONS.

#### PUBLIC HEARING

4. ORDINANCE NO. 22-03 - AN ORDINANCE OF THE CITY COUNCIL OF THE CITY OF FIREBAUGH ADDING A NEW SUBSECTION TO SECTION 2-4 OF CHAPTER 2 OF THE FIREBAUGH MUNICIPAL CODE REGARDING POLICE ACQUISITION AND USE OF "MILITARY EQUIPMENT" – SECOND READING.

Recommended Action: Council receives public comment & approves Ord. 22-03

#### **NEW BUSINESS**

5. THE CITY COUNCIL OF THE CITY OF FIREBAUGH TO DISCUSS & AUTHORIZE THE CITY MANAGER TO RE-NEGOTIATE OR ADJUST THE RATES ON THE LEASE AGREEMENT BETWEEN THE CITY OF FIREBAUGH AND THE VFW POST # 7380.

**Recommended Action:** Council receives public comment & takes action.

6. RESOLUTION NO. 22-29 - A RESOLUTION OF THE CITY COUNCIL OF THE CITY OF FIREBAUGH CONFIRMING THE DIAGRAM AND ASSESSMENT OF ANNUAL LEVY FOR FISCAL YEAR 2022-2023 FOR LANDSCAPING AND LIGHTING MAINTENANCE DISTRICT NO. 1 (Pursuant to the Landscaping and Lighting Act of 1972).

**Recommended Action:** Council receives public comment & approves Res. No. 22-29.

7. RESOLUTION NO. 22-30 - A RESOLUTION OF THE CITY COUNCIL OF THE CITY OF FIREBAUGH ADOPTING ANNUAL APPROPRIATIONS LIMIT FOR THE FISCAL YEAR 2022-23.

**Recommended Action:** Council receives public comment & approves Res. No. 22-30.

8. RESOLUTION NO. 22-31 - A RESOLUTION OF THE CITY COUNCIL OF THE CITY OF FIREBAUGH APPROVING THE CITY OF FIREBAUGH'S BUDGET FOR FISCAL YEAR 2022 – 2023.

**Recommended Action:** Council receives public comment & approves Res. No. 22-31.

9. RESOLUTION NO. 22-32 - A RESOLUTION OF THE CITY COUNCIL OF THE CITY OF FIREBAUGH, DESIGNATING VOTING DELEGATE AND ALTERNATE(S) FOR THE LEAGUE OF CALIFORNIA CITIES ANNUAL MEETING, SEPTEMBER 7-9, LONG BEACH.

**Recommended Action:** Council receives public comment & approves Res. No. 22-32.

### STAFF REPORTS

### **CLOSED SESSION**

10. Government Code Section 54957

PUBLIC EMPLOYEE EVALUATION: City Manager.

#### ANNOUNCEMENT AFTER CLOSED SESSION

### ADJOURNMENT

### Certification of posting the agenda

I declare under penalty of perjury that I am employed by the City of Firebaugh and that I posted this agenda on the bulletin boards at City Hall, June 17, 2022, at 5:00 p.m. by Rita Lozano Deputy City Clerk.

### **MEETING MINUTES**

The City Council/Successor Agency of the City of Firebaugh Vol. No. 22/06-06

### PURSUANT TO PARAGRAPH 11 OF EXECUTIVE ORDER N-25-20, EXECUTED BY THE GOVERNOR OF CALIFORNIA ON MARCH 12, 2020

City Council Meeting held via teleconferencing

\*Pursuant to Government Code Section 54953 (b) (2), all action taken during this teleconferenced meeting shall be by roll call vote.

Location of Meeting: Andrew Firebaugh Community Center

1655 13th Street, Firebaugh, CA 93622

Date/Time: June 6, 2022/6:00 p.m.

CALL TO ORDER Meeting called to order by Mayor Jenkins at 6:00 p.m.

ROLL CALL Mayor Brady Jenkins

Mayor Pro Tem Felipe Pérez

Council Member Marcia Sablan 6:02 pm

Council Member Elsa Lopez

ABSENT: Council Member Freddy Valdez

OTHERS: City Attorney James McCann; City Manager/Acting Public Works Director, Ben Gallegos; Deputy

Clerk, Rita Lozano; Finance Director, Pio Martin Police Chief, Sal Raygoza; Fire Chief, John Borboa; City Engineer, Mario Gouveia; Gouveia Engineering; Marc Benjamin (Brian Pacheco's Office);

Matthew Garcia, Ryan Gonzalez, Linda Espinosa, & others.

PLEDGE OF ALLEGIANCE Council Member Valdez led pledge of Allegiance.

### APPROVAL OF THE AGENDA

Motion to approve agenda by Council Member Valdez, second by Council Member Lopez, motion passed by 5-0 vote.

### **PUBLIC COMMENT**

Matt Garcia, VFW Manager, ask for Council to give City Manager permission to purchase tables & chairs from lifetime, because it's taking a toll on renting the VFW, & give permission to the City Manager to adjust the rates, the lease agreement included waiver of community events such as the Firemen's Dance, which VFW can't afford, so we would like to ask for reimbursement of the cost of PG&E during events, other events held at the building include the Blood Drive for the school, library event, and other events. Adjusting the rates will help us from being in the negative with additional costs, so if the City Manager can re-negotiate the agreements for these events, it would be helpful. Charles Fleming stated with fires at the river as far as cleanup there and problems with Fish & Game, Madera had a house burn down & they asked to be able to cleanup, maybe the city can possible reach out to Madera Co to assist with cleanup in the area and with the homeless encampment. Dos Palos has done cleanup along their riverbed. If we could look into cleaning along the homes near the river to avoid them from burning down as a preventative. Wanda Breshears (via email), "I am not able to attend tonight's meeting, but I wanted to express my appreciation, & thank you to our Fire Department, and our Police Department for your quick response to the recent fires, for your priority for the safety of the residents of our city. We are to pray for all those in authority! Ma To our police officers, our firemen for their dedication and commitment in keeping our city safe and peaceful. To our Mayor, City Councilmembers, City Manager for wisdom in making right decisions for our great city. Thank you, God Bless you all! Wanda Breshears." Linda Espinoza - "I want to say, thank you to the Police Dept. and the Fire Dept., it was scary & traumatizing with the kids in school. Thank you, because it was very scare, if we can cleanup that area, I agree with BJ. Other concern, in government camp area there's been gang activity, two guys have jumped others and/or are harassing others. My Mother lives in that area, she's 84 years old, so I ask if the police department can do more, there's a lot of elderly people living there. People are driving fast, speeding or racing, gang activity, I wish to tackle the problem now, before it gets more serious."

### **PRESENTATION**

Part-time Dispatcher Ana Santos and Reserve Officer Leo Pao Xiong were sworn in.

#### CONSENT CALENDAR

1. APPROVAL OF MINUTES - The City Council regular meeting on May 16, 2022.

Motion to approve Consent Calendar by Council Member Valdez, second by Council Member Sablan, motion passed by 5-0 vote.

#### **PUBLIC HEARING**

2. ORDINANCE NO. 22-03 - AN ORDINANCE OF THE CITY COUNCIL OF THE CITY OF FIREBAUGH ADDING A NEW SUBSECTION TO SECTION 2-4 OF CHAPTER 2 OF THE FIREBAUGH MUNICIPAL CODE REGARDING POLICE ACQUISITION AND USE OF "MILITARY EQUIPMENT" — SECOND READING.

Motion to continue Ord. No. 22-03 to June 20, 2022 & allow a 30-day posting of the policy for public review by Council Member Valdez, second by Council Member Sablan, motion passed by 5-0 vote.

3. RESOLUTION NO. 22-25 - A RESOLUTION CITY COUNCIL OF THE CITY OF FIREBAUGH APPROVING AN APPLICATION FOR FUNDING AND THE EXECUTION OF A GRANT AGREEMENT AND ANY AMENDMENTS THERETO FROM THE 2021-2022 FUNDING YEAR OF THE STATE CDBG PROGRAM.

Motion to approve Res. No. 22-25 by Council Member Lopez, second by Council Member Valdez, motion passed by 5-0 vote.

#### **NEW BUSINESS**

4. RESOLUTION NO. 22-26 - A RESOLUTION OF THE CITY COUNCIL OF THE CITY OF FIREBAUGH ACCEPTING THE PUBLIC IMPROVEMENTS FOR THE INSTALLATION OF HVAC UNITS, SMART THERMOSTATS, AND SOLAR PHOTOVOLTAIC SYSTEM, DIRECTING THE CITY CLERK TO RECORD A NOTICE OF COMPLETION WITH FRESNO COUNTY AND AUTHORIZING THE CITY MANAGER TO RELEASE THE FAITHFUL PERFORMANCE BOND AND LABOR & MATERIAL BOND FOR SAID IMPROVEMENTS.

Motion to approve Res. No. 22-26 by Council Member Valdez, second by Council Member Perez, motion passed by 5-0 vote.

5. RESOLUTION NO. 22-27 - A RESOLUTION OF THE CITY COUNCIL OF THE CITY OF FIREBAUGH AUTHORIZING CITY MANAGER TO EXECUTE AGREEMENT WITH THE CALIFORNIA DEPARTMENT OF TRANSPORTATION FOR THE CITY OF FIREBAUGH COMPLETE STREET PLAN - SUSTAINABLE COMMUNITIES COMPETITIVE - COMMUNITY CONNECTIVITY AND DOWNTOWN REVITALIZATION STUDY PROJECT.

Motion to approve Res. No. 22-27 by Council Member Valdez, second by Council Member Lopez, motion passed by 5-0 vote.

6. ADMINISTRATIVE REPORT: FY 2022/23 STREET & IMPACT PRELIMINARY BUDGET.

Finance Director Pio Martin presented the preliminary budget of the Street & Impact Funds.

### STAFF REPORTS

- <u>City Engineer, Mario Gouveia</u> 14<sup>th</sup> Street Rehab update.
- Fire Chief John Borboa recent fire at the bottom of the riverbed was the largest fire Firebaugh has had, we dodged a bullet, if the wind was blowing in a different direction, we may have lost city homes. Two homes were lost on the Madera County side, because of the recent fires in that area. Madera has cleaned up the river on their county side. There is potential to loss homes if the city can't clean up that area. Working on the finishing touches to the Mutual Aid Agreement with Fresno County, there will be an increase for provided services. Linda Espinosa thanked John and the Fire

Department for everything they did, it was very scary, especially for the kids in school. Everyone agrees no one wants to harass the homeless but we need to provide help or assistance to relocate them, because we can't allow them to put our community in danger & kids will start participating in the River Camp group in that same area. BJ Fleming's wife works with the Madera Sheriffs, maybe she can ask them for help with the homeless encampment or any kind of help to assist them. Fire Chief Borboa added the homeless has been doing open cooking and have fire to keep them warm in the winter, which a potential to start a fire & they have been seen urinating in the river, where many community members go to for fishing and swimming. Locals refer to the area as the "Firebaugh Beach". The last two fires in that area, started on the Madera County side but jumped to the city limits. City Manager and Police Chief are working on setting appointments with Madera County representatives to discuss this matter. Council Member Valdez asked what the Police Department is doing about the know issues. Police Chief Raygoza stated Officers have been enforcing laws, which is why the individuals are moving to the Madera County side, but the department can't just throw the people out of the area, because there are rules that must be followed. Fire Chief Borboa stated where the city limit property line is and where Madera County property line begins. Anyone who witnesses an issue was asked to notify the Police Department.

- Mr. Mark Benjamin of Board of Supervisor Brain Pacheco's Office stated he is willing to reach out to have someone assist and work with the city regarding this matter. Fresno County has programs to help the home individuals.
- > <u>Bethany Matos</u>, <u>Associate Dean of North District Center</u> nothing to report, registration is open for people that are looking for college classes, construction is going well, and the college is looking great.
- Police Chief Sal Raygoza working on the homeless issue, Fire Chief and Police Chief may disagree on the property lines of the city limits and Madera County but an appointment with representatives from Madera County has been made to discuss. PD will start enforcing the laws and issues at the river, but those individuals will be pushed to other areas and be spread out elsewhere, it is an endless battle. The city has issues with gang activities at the government camp, an arrest has been made, so we are hoping it will help reduce activity, since he was one of the leaders. The suspect had plans to commit a crime, a juvenile with a gun, we've had people coming from other communities. Speeding is an issue, PD has issued over 100 speeding tickets, this year ..., not sure what's going on, but this year has been difficult, crime has increase in several different areas. Council Member Sablan added, hopefully, the task force that Mr. Benjamin suggested should be a lead in the matter of the homeless and mental health, trying to get them help and assisting them. Police Chief reported the drone was helpful with the fire because it was able to provide information and assist on the direction the fire was going, BJ Fleming agreed, getting homeless individuals help or placement where they can't do harm to themselves and other would be great. Linda Espinoza recommended speed bumps be placed near the housing authority and Maldonado Park before someone gets hurt, & asked what the Housing Authority is doing, since the gang problems are taking place at their facility and area. Police Chief replied, they have a new manager and she's working on the matter.
- Finance Director, Pio Martin final Budget will be at the next meeting. New employee Rachel is working out great, she a quick learner.
- Eity Manager, Ben Gallegos De La Rosa has come out to work with our homeless. I heard a lot of thank you's to the fire department & police departments, and I want to thank the School District, their employees were helping with the fire and put their lives in danger to assist us, when they didn't have too. Thursday, June 9, 2022, interviews will be held for the Public Works director position. Planning a two-day vacation starting Friday, emails were sent to notify council. 14th Street Rehab project will begin soon as Mario has reported.
- > <u>City Attorney, James McCann</u> nothing to report, if any assists are needed from our office with homelessness or to just brainstorm the office is available.
- > Deputy City Clerk, Rita Lozano nothing to report.
- **Council Member Sablan** asked if the city or anyone is interested in acquiring back the property at 11th & O St, the City Manager stated he will be meeting with property owner to discuss the possibility.
- > <u>Council Member Valdez</u> Attended the ICSC, meet with several businesses, we would like to bring them to our city, the problem is, once the property owners that own empty lots find out the businesses are willing to work with the city, the property owners what millions of dollars for the businesses to purchase the property, so the businesses go to Mendota. Reach out to individuals on solar for the new buildings, City Manager stated he is working on it already

- > Council Member Lopez nothing to report
- > Council Member Perez nothing to report.
- > <u>Council Member Jenkins</u> requested to be invited he be at the meetings the City Manager mentioned during earlier.

### **CLOSED SESSION**

### ANNOUNCEMENT AFTER CLOSED SESSION

### **ADJOURNMENT**

Motion to adjourn at 8:06 pm by Council Member Sablan, second by Council Member Valdez, motion passes by a 5-0 vote.



# <u>REPORT TO CITY COUNCIL</u> — MEMORANDUM —

AGENDA	HEM	NO:	

COUNCIL MEETING DATE: \_\_\_\_\_ June 20, 2022

SUBJECT: Warrant Register Dated:

May 1, 2022 - May 31, 2022

### **RECOMMENDATION:**

In accordance with Section 37202 of the Government Code of the State of California there is presented here with a summary of the demands against the City of Firebaugh covering obligations to be paid during the period of:

MAY 1, 2022 – MAY 31, 2022

Each demand has been audited and I hereby certify to their accuracy and that there are sufficient funds for their payment as of this date.

### IT IS HEREBY RECOMMENDED THE CITY COUNCIL APPROVE THE REGISTER OF DEMANDS AS FOLLOWS:

GENERAL WARRANTS	# 42766 - #42879	\$ 822,937.68
PAYROLL WARRANTS	# 71774 - #71792	\$ 136 594 69

TOTAL WARRANTS...... \$ 959,532.37

Check	Check		Net	<b>W</b>
<u>Number</u> 42766	<u>Date</u> <u>Name</u> 5/4/2022 CITY OF FIREBAUGH	\$	Amount 52,010.85	Description ME CHECK APRIL 2022
42767	5/4/2022 CITY OF FIREBAUGH	\$	110,460.82	PAYROLL ENDING 04/29/2022
42768	5/4/2022 U.S. POSTMASTER	\$	947.11	UTILITY BILLING MAY 2022
42769	5/6/2022 FERNANDO CAMPA	\$	300.00	HEALTH INSURANCE STIPEND
42770	5/6/2022 JONATHAN GONZALES	\$	300.00	HEALTH INSURANCE STIPEND
42771	5/6/2022 BRADY JENKINS	\$	315.00	MONTHLY SALARY ATTENDANCE
42772	5/6/2022 SAMPSON LEE	\$	300.00	HEALTH INSURANCE STIPEND
42773	5/6/2022 SANDRA J. MARQUEZ	\$	300.00	HEALTH INSURANCE STIPEND
42774	5/6/2022 PACIFIC GAS & ELECTRIC	\$	25,790.03	ALL DEPTS #7355932148-1
42775	5/6/2022 PETTY CASH	\$	51.51	PURCHASED BATTERY 12V
42776	5/6/2022 SALVADOR RAYGOZA	\$	300.00	HEALTH INSURANCE STIPEND
42777	5/6/2022 JACQUELINE TABARES	\$	300.00	HEALTH INSURANCE STIPEND
42778	5/6/2022 ALFRED VALDEZ	\$	315.00	MONTHLY SALARY ATTENDANCE
42779	5/6/2022 GOLDEN ONE CREDIT UNION	\$	1,666.66	JOHN BORBOA MONTHLY STIPEND
42780	5/6/2022 RODDY A. LAKE	\$	241.53	POLICE MEDICAL RETIREE
42781	5/12/2022 ADAMS ASHBY GROUP, LLC	\$ \$		GENERAL ADMIN 20-CDBG-CV2 GENERAL ADMIN-WATERLINE
	Check Total:	_	5,250.00	
42782	5/12/2022 AGRI-VALLEY IRRIGATION LL	\$ \$		ADAPTER FEMALE SCHEDULE/CAP COUPLING/PRIMER PURPLE
		\$		NIPPLE SCHEDULE
		\$		SPRINKLER/NIPPLE SCHEDULE
		\$	99.83	SOLENOID LATCHING
		\$	135.38	ELECTRIC VALVE
		\$	18.76	VALVE BOX
	Check Total:	\$	373.72	
42783	5/12/2022 AMAZON CAPITAL SERVICES	\$	131.69	FD-AAA BATTERIES
42784	5/12/2022 ARMSTRONG'S PET WORLD Pag	e <sup>\$</sup> 1	of 11 <sup>74.67</sup>	K9 DOG FOOD KONA

Check Number 42785	Check Date Name 5/12/2022 AT&T	\$ \$		<u>Description</u> ALL DEPT INTERNET ALL DEPT INTERNET/TELEPHONE
	Check Total:	\$	1,327.66	
42786	5/12/2022 SEBASTIAN	\$	59.95	SENIOR CENTER ALARM SECURITY
42787	5/12/2022 AUTOZONE COMMERCIAL (137	\$ \$ \$ \$	62.71 16.29 3.12	PD-MOTOR OIL/OIL FILTER PD-CABLE LUGS/PRIMWIRE FD-DEGREASER PW-OIL FILTER PW-EXHAUST FLUID
		\$ \$ \$	112.89 7.01	FD-WIPES/SPEED WAX PD-BULBS/OIL FILTER/MOTOR PD-FUSES PD-FUSE
		\$ \$ \$ \$	55.16 61.86 10.46	PD-BULBS PD-BULBS PW-HALOGEN CAPSULE PW-REAR MIRROR REPAIR KIT
	Check Total:	-	480.36	
42788	5/12/2022 BEST UNIFORMS  Check Total:	\$ \$ \$	•	PD-BODY ARMOR FOR GUILLUM PD-BODY ARMOR FOR ORTIZ
42789	5/12/2022 COLLINS & SCHOETTLER	\$	500.00	CITY PLANNING APRIL 2022
42790	5/12/2022 COMCAST	\$	692.22	PD INTERNET #909093831
42791	5/12/2022 CORELOGIC SOLUTIONS, LLC.	\$	218.55	REALQUEST APRIL 2022
42792	5/12/2022 COUNTY OF FRESNO	\$	100.00	2022 CLASS REGISTRATION
42793	5/12/2022 DEPARTMENT OF JUSTICE  Check Total:	\$ \$ \$		FINGERPRINTS MARCH 2022 MARCH 2022 BLOOD ALCOHOL
42794	5/12/2022 FIREBAUGH HARDWARE COMI	\$	24.59	DRY WAL SCREWS
42795	5/12/2022 FRESNO COUNTY TREASURER	\$ \$ \$	820.50	21-PRISONER PROCESSING 22-PRISONER PROCESSING ACCESS FEES APRIL 2022
	Check Total:	\$	1,106.00	
42796	5/12/2022 GALLS, LLC	\$ e\$2		PD-LAW SERVICE PINS SET PD-PUBLIC SAFETY EQUIPMENT

Check	<u>Check</u>		Net	The state of the s
Number	Date Name	ď	Amount 65.40	Description
42796	5/12/2022 GALLS, LLC	\$		PD-LAW SERVICE PINS SET
	Check Total:	\$	1,135.06	
42797	5/12/2022 GUTHRIE PETROLEUM, INC.	\$	2,106.87	BULK UNLEADED GASOLINE
		\$	1,352.14	BULK UNLEADED GASOLINE
		\$	1,869.28	BULK UNLEADED GASOLINE
		\$	1,286.65	BULK UNLEADED GASOLINE
	Check Total:	\$	6,614.94	
42798	5/12/2022 HOME DEPOT CREDIT SERVICE	\$	759.16	RODEO GROUNDS SUPPLIES
42799	5/12/2022 JORGENSEN COMPANY	\$	38.14	PD-FIRE EXT RECHARGE
42800	5/12/2022 THE J.P. COOKE CO.	\$	120.06	2022-23 DOG LICENSE TAGS
42801	5/12/2022 KER WEST, INC. DBA	\$	315.00	HELP WANTED UTILITY MAINT.
	,	\$		PUBLIC NOTICE LLMD FY 2022
		\$		PUBLIC HEARING POLICE
	Check Total:		706.25	
42802	5/12/2022 RACHEL LOPEZ	\$	300.00	HEALTH INSURANCE STIPEND
42803	5/12/2022 RITA LOZANO	\$	33.93	MILEAGE REIMBURSEMENT
42804	5/12/2022 MANUELS TIRE SERVICE, INC	\$	529 55	BACKHOE-TIRE
12001	STEREOLE WITH COLLEGE THE SERVICE, INC.	\$		RADIAL PATCH
		\$		REAR RIGHT FLAT TIRE
		\$		TUBE
		\$		RADIAL PATCH
		\$		TRUCK#5-TIRES
	C1 1 T 1 1	_		TRUCK#3-TIKES
	Check Total:	\$	2,561.20	
42805	5/12/2022 MID-VALLEY DISPOSAL	\$	14.41	WATER TREATMENT PLANT
		\$	34.28	1325 O STREET
		\$	35,122.98	SERVICES PERFORMED APRIL
	Check Total:	\$	35,171.67	
42806	5/12/2022 OCCUPATIONAL HEALTH CNTI	\$	266.00	PD PRE-EMPLOYMENT PHYSICAL
42807	5/12/2022 PACIFIC GAS & ELECTRIC	\$	14.28	FIRE DEPT #3228327255-0
42808	5/12/2022 QUILL CORPORATION	\$	106.86	BLACK BINDERS-RITA
500		\$		RITA-FOLDERS/NOTARIAL SEAL
		\$		JANITORIAL SUPPLIES ALL DEPTS
		\$		CASH RECEIPT BOOKS-FRONT OFF.
	Pag			SENIOR CTR-CLOCK
	0	'رپ	27.07	22. Holt off Oboott

<u>Check</u> Number 42808	<u>Check</u> <u>Date</u> <u>Name</u> 5/12/2022 QUILL CORPORATION	\$ \$		Description SENIOR CTR-STORAGE CART COMM.CTR-TOILET PAPER/NAPKIN
	Check Total:		1,922.49	
42809	5/12/2022 SMART SOURCE LLC	\$	354.75	GREEN/BLUE LASER CHECKS
42810	5/12/2022 STATE FOODS SUPERMARKET	\$	69.50	FD-WATERS
42811	5/12/2022 TECH MASTER MANAGEMENT	\$ \$		PD-PEST CONTROL CITY HALL/PUBLIC WORKS/SEN. CTR
	Check Total:		190.00	CITT HALL/FUBLIC WORKS/SEN. CTR
42812	5/12/2022 THARP'S FARM SUPPLY	****	6.10 59.15 7.44 7.29 24.82 44.24 31.36 (1.62) 28.51 (28.51) 17.55 7.55 59.15 23.31 16.79 60.53 10.77 48.10 8.10 18.88 15.66 93.12	ROLLER FRAME NIPPLE EXTRACTOR GRAY IMP PAINT NYLON ADAPTOR/HOSE CLAMPS WATER PUMPS-HEX NUT/LOCK COVERALLS/SAFETY GLASSES WORK GLOVES WATER NOZZLE/CURVED EXT CURVED EXT DBL TAP GARDEN DBL TAP GARDEN TERRY TOWELS/CLEANER OSHA YELLOW GAL IMP PAINT WRENCH 9 VOLT BATTERY WATER SOFTNER/SPRAY NOZZLE CURTIS KEYS 9VOLT BATTERY/GRAFFITTI RODEO GROUNDSPATCHING 2PK BATTERY/MALE COUPLING GRAFFITTI REMOVER BOLT CUTTER/TRUFUEL
		\$ \$ \$	24.35	SUCTION HOSE/O-RING 1.2GAL WATERPROFR TEFLON/PINESOL
		\$ \$	6.42 4.43	NIPPLE EXTRACTOR MALE ADAPTER/CAP/BUSHING
		\$ \$ \$	12.94	DUPL RECPT COVER STANLEY 12 TAPE PD-100 PACK
		\$ \$	30.00	KNEE BOOT LEAKSEAL BLACK SPRAY CAMLOCK

Page<sup>\$</sup>4 of 11 8.61 CAMLOCK

Check	Check		Net	
Number	Date Name		Amount	Description
42812	5/12/2022 THARP'S FARM SUPPLY	\$	61.12	FLEXOGEN HOSE
		\$	20.34	PAINT BRUSH/ROLLER FRAME
		\$	15.66	GRAFFITTI REMOVER
		\$	29.77	GAS FLEX/FLG WAHER/CONNECTOR
		\$	454.12	32 SPRINKLER NOZZLE
		\$	815.30	DISC BLADE/HOLE CUT
		\$		FD-ROTARY LATCH
		\$		FD-WIPER BLADE/SCREW LATHER
		\$		FD-ALTERNATOR/CORE CHARGE
		\$		TUNE UP GREASE/9VOLT BATTERY
		\$_		TERRY TOWELS/BLEACH/BLADE
	Check Total:	\$	3,002.66	
42813	5/12/2022 THOMASON TRACTOR COMPA	\$	129.84	MOWERBLADE/V BELT
		\$	265.93	BLOWER/OIL
		\$	646.27	CLUTCH-MOWER
		\$	64.76	AUTOCUT
	Check Total:	\$	1,106.80	
42814	5/12/2022 U.S. BANK EQUIPMENT FINAN	\$	1,219.12	RNT/LEASE EQUIP 04/20-05
42815	5/12/2022 DATAPATH	\$	4,470.00	MONTHLY BILLING FOR MAY2022
42816	5/12/2022 VERIZON WIRELESS	\$	38.01	BRADY'S TABLET INTERNET
42817	5/12/2022 WITMER PUBLIC SAFETY GROU	\$	144.54	FD-YELLOW HELMET
42818	5/19/2022 CITY OF FIREBAUGH	\$	102,080.88	PAYROLL ENDING 5/13/2022
42819	5/19/2022 BENJAMIN GALLEGOS	\$	172.50	MEAL PER DIEM-ICSC CONFERENCE
42820	5/19/2022 BRADY JENKINS	\$	172.50	MEAL PER DEIM-ICSC CONFERENCE
42821	5/19/2022 ALFRED VALDEZ	\$	172.50	MEAL PER DIEM-ICSC CONFERENCE
42822	5/20/2022 SYNCB/AMAZON	\$	18.34	PD-TAGS AND HANG TAGS
<b></b>		\$		PD-MOUSE PAD
		\$		PD-ZIP PLASTIC BAGS
		\$		PD-BATTERIES/PISTOL ROD
		\$		PD-LABEL TAPE
		\$		PD-BUSINESS CARDS
		\$	87.30	PD-DRONE EQUIPMENT
		\$		PD-LAPTOP ACCIDENT PROTECT
		\$	31.26	PD-GUN CLEANING SOLVENT
	Pag	e <sup>\$</sup> 5	of 11 <sup>85.60</sup>	PD-CHARGER/ADJ DOOR LIMIT

Check	Check				Net	
Number	<u>Date</u>	Name			<b>Amount</b>	Description
42822	5/20/2022	SYNCB/AMAZON		\$	1,241.71	PD-PANASONIC TOUGHBOOK
			Check Total:	\$	1,863.82	
42823	5/20/2022	AMAZON CAPITAL	SERVICES	\$		FD-HP DESKTOP
				\$	353.27	FD-AMAZON TRUCK CHARGER
			Check Total:	\$	942.79	
42824	5/20/2022	AQUA-METRIC SAL	LES, CO.	\$	4,024.78	1" SR II REGISTER
42825	5/20/2022	ARDENT GENERAL	INC.	\$		NEW ELECTRICAL SERVICE
				\$		NEW ELECTRICAL SERVICE 2
				\$		EMERGENCY GENERATOR
				\$	27,514.73	FIREBAUGH FIRE STATION
			Check Total:	\$	100,311.45	
42826	5/20/2022	AT&T		\$	74.90	FIRE DEPT INTERNET
42827	5/20/2022	JULIO BARRIOS		\$	150.00	WORK BOOTS REIMBURSEMENT
42828	5/20/2022	BSK & ASSOCIATES	S, INC.	\$	46.50	LAB ANALYSIS
				\$	91.00	LAB ANALYSIS
				\$	51.00	LAB ANALYSIS
				\$	268.50	LAB ANALYSIS
				\$	51.00	LAB ANALYSIS
				\$	76.00	LAB ANALYSIS
				\$	55.89	LAB ANALYSIS
				\$	215.50	LAB ANALYSIS
				\$	76.00	LAB ANALYSIS
				\$	51.00	LAB ANALYSIS
				\$	55.89	LAB ANALYSIS
				\$	76.00	LAB ANALYSIS
				\$	51.00	LAB ANALYSIS
				\$	62.28	LAB ANALYSIS
				\$	37.50	LAB ANALYSIS
				\$	215.50	LAB ANALYSIS
				\$	76.00	LAB ANALYSIS
				\$	247.50	LAB ANALYSIS
				\$	276.00	LAB ANALYSIS
				\$	51.00	LAB ANALYSIS
				\$	46.50	LAB ANALYSIS
				\$	76.00	LAB ANALYSIS
				\$	62.28	LAB ANALYSIS
				\$	127.50	LAB ANALYSIS
				\$	124.52	LAB ANALYSIS
				\$	25.50	LAB ANALYSIS
			Page	e <sup>\$</sup> 6		LAB ANALYSIS

Check	Check		Net	
Number	<u>Date</u> <u>Name</u>		Amount	Description
42828	5/20/2022 BSK & ASSOCIATES, INC.	\$		LAB ANALYSIS
		\$		LAB ANALYSIS
		\$		LAB ANALYSIS
		\$		LAB ANALYSIS
		\$		LAB ANALYSIS
		<u>\$</u>		LAB ANALYSIS
	Check Total:	\$	3,876.68	
42829	5/20/2022 CASCADE FIRE EQUIPMENT CC	\$	1,337.73	FD-THREE TIER HOSE CART
42830	5/20/2022 CORBIN WILLITS SYSTEMS	\$	1,094.06	ADMINISTRATION C/W SERVICE
42831	5/20/2022 DEPT. OF TRANSPORTATION	\$	464.54	JANUARY-MARCH 2022 SIGNAL
42832	5/20/2022 DEPARTMENT OF JUSTICE	\$	102.00	FINGERPRINTS APRIL 2022
42833	5/20/2022 DISH	\$	83.34	SENIOR CENTER CABLE
42834	5/20/2022 FRESNO COUNTY EDC	\$	4,000.00	2021 FIREBAUGH RETAIL
42835	5/20/2022 FERGUSON WATERWORKS #14	\$	1,131.07	CLAMPS
42836	5/20/2022 FIREBAUGH SUPER MARKET	\$	28.26	RITA-DRINKS FOR VFW OPENING
		\$	10.66	RITA-DRINKS VFW EVENT
		\$	28.05	NOAH-WATER FOR SITES
	Check Total:	\$	66.97	
42837	5/20/2022 FIRST BANKCARD	\$	127 96	BEN-SOUTH WEST AIRLINES JENKINS
12057	J. Zoi Zoi Z i i i i i i i i i i i i i i i	\$		BEN-SOUTHWEST AIRLINES VALDEZ
		\$		BEN-SOUTHWEST AIRLINES BEN
		\$		BEN-WESTGARE LAS VEGAS RM
		\$		BEN-WESTGARE LAS VEGAS RM
		\$	215.41	BEN-WESTGATE LAS VEGAS RM
		\$	2,635.00	BEN-ICSC LAS VEGAS FEES
		\$	· ·	BEN-NNA SERVICES LLC NOTARY
		\$	325.11	FD-EBAY CHARGER
		\$	102.47	FD-EBAY SPEAKER MIC
		\$	39.00	PD-LIMIT FEE
		\$	24.48	PD-EB 2022 CENTRAL CA
		\$	60.50	PD-CHEWY.COM
		\$	174.45	PD-CROWN AWARDS INC
		\$	1,656.23	PD-EMERGENCY VEHICLE SPEC.
		\$	391.92	PD-CROWN AWARDS INC
		\$	16.67	PD-PEOPLEFACTS
		\$		PD-EXCEL SIGN COMPANY
	Pag	e <sup>\$</sup> 7	of 11 <sup>(4.32)</sup>	PD-CREDIT CROWN AWARDS

Check	Check		Net	
Number	<u>Name</u>		Amount	Description
42837	5/20/2022 FIRST BANKCARD	\$	1,310.83	PD-RUGGED DEPOT LLC
		\$	304.06	PD-EBAY VEHICLE DOCK DUAL
		\$	39.00	PD-FEES
		\$	41.47	PD-INTEREST FEES
		\$	44.32	PD-BLUE FLAME DINER MEETI
		\$	215.71	PIO-AMAZON AMERICAN FLAG
		\$	28.05	PIO-AMAZON CALIFORNIA FLAG
		\$	5.00	PIO-DYN.COM
		\$	80.92	PIO-BLUE FLAME INTERVIEW
		\$	430.96	PIO-AD BUSINESS SOLUTION
	Check Total:	\$	9,770.39	
	Check Total.	Ψ	7,110.57	
42838	5/20/2022 FRESNO OXYGEN	\$	244 14	FD-MEDICAL OXYGEN
12050	SIZUIZUZZ TRUBITO OZTTOLIT	\$		PW-SHOP
	CI 1 T 4 I	-		I W-SHOI
	Check Total:	\$	328.25	
42839	5/20/2022 GALLS, LLC	\$	275.98	NEW PATROL CAR FLASHLIGHT
42840	5/20/2022 ABIGAIL GARCIA	\$	150.00	CLEANING DEPOSIT REIMBURSE
42841	5/20/2022 GENERAL CODE	\$	4,067.00	CODE ANALYSIS/COMPOSITION
42842	5/20/2022 GLEIM-CROWN PUMP, INC.	\$	5,911.79	LABOR TO MACHINE LINE
		\$	17,193.76	LABOR TO MACHINE NEW HEAD
		\$	16,956.56	LABOR TO STEAM CLEAN
	Check Total:	\$	40,062.11	
42843	5/20/2022 JORGENSEN COMPANY	\$	572.80	FIRE EXT ANNUAL MAINTENAN
42844	5/20/2022 KER WEST, INC. DBA	\$	378.00	HELP WANTED PUBLIC WORKS
		\$	716.38	SPANISH PUBLIC NOTICE CDB
		\$	481.05	ENGLISH PUBLIC NOTICE CDB
	Check Total:	\$	1,575.43	
420.45		•		
42845	5/20/2022 KUSSMAUL ELECTRONICS LLC	\$	326.55	FD-SINGLE BARGRAPH DISPLAY
42846	5/20/2022 MID-VALLEY DISPOSAL	\$	434.50	8000 HELM CANAL
42847	5/20/2022 MIGUEL'S PLUMBING SERVICE	\$	7,500.00	COVID-19 MICRO BUSINESS
42848	5/20/2022 MOORE TWINING ASSOCIATES	\$	3,635.00	PROFESSIONAL SERVICE 3/2022
42849	5/20/2022 JOSE A. GOMEZ MORALES	\$	300.00	A/F HALL CANCELLATION/DEPOSIT
42850	5/20/2022 NORTHSTAR CHEMICAL	\$	2.857 10	SODIUM HYPOCHLORITE
			of 11	

Page 8 of 11

Check	Check		Net	
Number	<u>Date</u> <u>Name</u>		Amount	Description
42851	5/20/2022 ANAVEL PEREZ	\$	300.00	CLEANING DEPOSIT REIMBURSE
42852	5/20/2022 PROFORCE	\$	392.11	40CAL PRACTICE AMMO
		\$		PD-TASER/ARIS
		\$	-	TASER CARTRIGES REPLACED
	Check Total:	\$	7,163.19	
		~	,,100,11	
42853	5/20/2022 QUILL CORPORATION	\$	32.38	BUILDING-SHEET PROTECTORS
		\$	73.34	BUILDING-PORFOLIO BLACK 8
		\$	36.67	BUILDING-PORFOLIO BLACK
		\$	31.30	CITY HALL-LETTER BROCHURE
		\$	16.19	CITY HALL-CARDSTOCK
		\$	11.33	TAG EKY REPLACEMENT
		\$	43.18	PAYROLL ENVELOPES
	Check Total:	\$	244.39	
42854	5/20/2022 RELIABLE TRANSLATIONS, IN	\$	80.48	NOTICE CDBG 2022 NOFA TRANSLATE
42855	5/20/2022 RSG, INC.	\$	187.50	RSG2579-FY21-22 SUCCESSOR
42856	5/20/2022 INDERJIT SINGH	\$	300.00	CLEANING DEPOSIT REIMBURSE
		\$		Ck# 042856 Reversed
	Check Total:	_	=	
	Check Total.	Ψ		
42857	5/20/2022 SOLORIO TAYLOR TRANSLATO	\$	50.00	TRANSLATION FOR BUILDING
42858	5/20/2022 ADRIANA SOSA	\$	150.00	CLEANING DEPOSIT REIMBURSE
42859	5/20/2022 SPARKLETTS	\$	441.23	CITY HALL/SENIOR CTR/PD/P
42860	5/20/2022 STATE WATER RESOURCES CO	\$	4,646.68	WATER ARREARAGES PROGRAM-
42861	5/20/2022 STAPLES BUSINESS CREDIT	\$	80.35	PD-OFFICE SUPPLIES FOLDER
		\$		PD-OFFICE SUPPLIES FOLDER
	Check Total:	_	139.60	
42862	5/20/2022 STATE FOODS SUPERMARKET	\$	43.08	DOG FOOD
42863	5/20/2022 TWO BROTHERS CATHODIC SE	\$	1,162.38	ANNUAL SERVICE ON WATER TRT
42864	5/20/2022 USA BLUEBOOK	\$	2,682.65	SEWER LAB ANALYSIS
42865	5/20/2022 ANA VIZCARRA	\$	150.00	DUNKLE PARK ENCLOSED AREA
42866	5/20/2022 WITMER PUBLIC SAFETY GROU		229.48	FD-PELICAN RIGHT ANGEL

Page 9 of 11

Check Number 42867	<u>Check</u> <u>Date</u> Name  5/31/2022 A & J AUTO BODY	\$	Net Amount 2,493.00	Description PD UNIT#15-REPAIR
42868	5/31/2022 ARDENT GENERAL INC.	\$	19,797.16 27,466.05	NEW ELECTRICAL SERVICE NEW ELECTRICAL SERVICE 2 EMERGENCY GENERATOR FIREBAUGH FIRE STATION
	Check Total:			
42869	5/31/2022 AT&T MOBILITY  Check Total:	\$ \$ \$		CITY HALL/PW/COUNCIL CELL PD INTERNET/CELLPHONES
42870	5/31/2022 CALIFORNIA FORENSIC INSTI	\$	400.00	PD-LEE XIONG
42871	5/31/2022 CALIFORNIA ANIAMAL WELFA	\$	70.00	K.XIONG SEARCH WARRANT CLASS
42872	5/31/2022 DATA TICKET INC.	\$	300.00	DELINQUENT COLLECTIONS
42873	5/31/2022 FRESNO POLICE DEPARTMENT	\$	100.00	K9 UNIT LEGAL UPDATE-JORGE
42874	5/31/2022 GOUVEIA ENGINEERING, INC.	***	2,262.75 140.00 5,680.00 3,587.50 4,217.06 6,252.50 432.29 315.00 85.15 1,633.76 5,537.06 110.25 4,836.15 157.50 152.25 1,354.73 986.94 443.71 540.83	710.11 DIR REPORTING 725.01 PUBLIC WORKS GENERAL 725.12 TASK 1 MULTI-BENEFIT 725.12 TASK 3 MULTI-BENEFIT 725.12 TASK 5 MULTI-BENEFIT 725.13D UTILITY & SURFACE 730.09 SRF WWTP DESIGN 740.01 WATER GENERAL 745.01 STREETS GENERAL 745.25D CML-5224(023)POSO CANAL 745.28D CML-5224(026)ALLE 745.29D CML-5224(027) J & 745.32C CARDELLA STREET REPAIR 745.34D 14TH ST REHABILITATION 760.01 AIRPORT GENERAL 760.04 A.C.I.P 760.07 PAVEMENT MANAGEMENT 775.13 LLA-008-124-04 REV 780.03-2 GREYSTONE ESTS 780.03-3 GREYSTONE ESTS
	Check Total:			790.02 CIT I WIDE ASSESSMENT

42875 5/31/2022 LOZANO SMITH ATTORNEYS A \$ 4,823.72 GENERAL LEGAL MATTER THRU Page \$0 of 1\$80.00 PITCHESS MOTIONS THRU APRIL

Check	Check		Net	
Number	Date	Name	Amount	Description
			\$ 1,583.31	PERSONNEL MATTERS THRU APRIL
		Check Total:	\$ 6,987.03	
42876	5/31/2022 I	PITNEY BOWES #8000-9090-	\$ 629.71	POSTAGE REFILL 5/2/22
42877	5/31/2022 (	CSG CONSULTANTS, INC.	\$ 9,775.00	HOUSE BUILDING SERVICES
42878	5/31/2022 \$	STATE FOODS SUPERMARKET	\$ 7.99	SENIOR CTR-COFFEMATE
			\$ 47.98	SENIOR CENTER-CAKE
		Check Total:	\$ 55.97	
42879	5/31/2022	THE NEIL JONES FOOD CO.	\$ 300.00	A/F HALL CLEANING DEPOSIT

#### **ORDINANCE NO. 22-03**

AN ORDINANCE OF THE CITY COUNCIL OF THE CITY OF FIREBAUGH ADDING A NEW SUBSECTION TO SECTION 2-4 OF CHAPTER 2 OF THE FIREBAUGH MUNICIPAL CODE REGARDING POLICE ACQUISITION AND USE OF "MILITARY EQUIPMENT"

WHEREAS, on September 30, 2021, California Assembly Bill 481 ("AB 481") was signed into law; and

**WHEREAS**, AB 481 and Government Code sections 7070, through 7072 require that the City Council of the City of Firebaugh approve a Military Equipment Use Policy by ordinance; and

WHEREAS, the amendment of Section 2-4 (Law Enforcement) of Chapter 2 (Administration), to add Subsection 2-4.4 (Military Equipment Use Ordinance) is necessary to comply with the requirements of AB 481 and Government Code Sections 7070 through 7072.

**BE IT ORDAINED** by the Council of the City of Firebaugh as follows:

**SECTION 1.** Subsection 2-4.4, of Section 2-4, of Chapter 2 of the Firebaugh Municipal Code is hereby added to read as follows:

#### **SECTION 2-4**

### LAW ENFORCEMENT

### Subsection 2-4.4 "MILITARY EQUIPMENT" USE ORDINANCE

- 2-4.4.1: NAME OF ORDINANCE
- 2-4.4.2: FINDINGS AND DETERMINATIONS
- **2-4.4.3: DEFINITIONS**
- 2-4.4.4: MILITARY EQUIPMENT USE POLICY REQUIREMENT
- 2-4.4.5: USE IN EXIGENT CIRCUMSTANCES
- 2-4.4.6: REPORTS ON THE USE OF CONTROLLED EQUIPMENT
- 2-4.4.7: SEVERABILITY

### 2-4.4.1: NAME OF ORDINANCE

This Ordinance shall be known as the Military Equipment Use Ordinance.

### 2-4.4.2: FINDINGS AND DETERMINATIONS

- A. FINDINGS. The City Council finds:
  - 1. On September 30, 2021, Governor Gavin Newsom signed into law Assembly Bill 481, which codified procedures of funding, acquisition and use of military equipment by law enforcement agencies under Government Code sections 7070 through 7075.

- 2. Assembly Bill 481 requires law enforcement agencies to obtain approval from the applicable governing body by ordinance adopting a military equipment use policy prior to taking certain actions relating to funding, acquisition, or use of military equipment.
- 3. Assembly Bill 481 allows a city council of a city to approve the funding, acquisition, or use of military equipment within its jurisdiction only if it makes specified determinations pursuant to Government Code section 7071.
- 4. Assembly Bill 481 requires law enforcement agencies to annually submit to the applicable governing body a military equipment report for each approved type of military equipment for as long as the military equipment is available for use, and to make each annual report publicly available on its website for as long as the equipment is available for use.
- 5. Assembly Bill 481 requires a city council that has adopted an ordinance approving a military equipment use policy to annually review the military equipment report submitted by the law enforcement agency to determine whether each type of military equipment identified in the report continues to comply with the standard of approval.
- 6. Assembly Bill 481 requires a city council that has adopted an ordinance approving a military equipment use policy to annually review the ordinance and vote on whether to renew the ordinance at a regular meeting.
- 7. Policy 708 of the Firebaugh Police Department Policy Manual has been prepared by the Firebaugh Police Department as its proposed military equipment use policy, and it has been published on the Firebaugh Police Department's internet website since May 1, 2022.
- 8. A duly noticed public hearing was conducted by the City Council at its regular meeting on June 7, 2022, to consider and adopt Policy 708.
- B. DETERMINATIONS. Based on the above-findings and the information provided to the City Council at the public meeting, the City Council determines that Policy 708 of the Firebaugh Police Department Policy Manual complies with standards for approval under Government Code section 7071:
  - 1. The identified military equipment is necessary because there is no reasonable alternative that can achieve the same objective of officer and civilian safety.
  - 2. Policy 708 of the Firebaugh Police Department Policy Manual will safeguard the public's welfare, safety, civil rights, and civil liberties.
  - 3. The purchase and use of the military equipment identified in Exhibit A of Policy 708 is reasonably cost effective compared to available alternatives that can achieve the same objective of officer and civilian safety.
  - 4. All military equipment uses prior to the adoption of Policy 708 of the Firebaugh Police Department Policy Manual complied with applicable Department policy in effect at that time and will continue to conform with future compliance.
  - 5. Policy 708 of the Firebaugh Police Department Policy Manual is approved and adopted.

### **2-4.4.3: DEFINITIONS**

- A. "Military Equipment" includes all of the following (Gov. Code §7070):
  - 1. Unmanned, remotely piloted, powered aerial or ground vehicles.
  - 2. Mine-resistant ambush-protected ("MRAP") vehicles or armored personnel carriers.

    However, police versions of standard consumer vehicles are specifically excluded from this subdivision.
  - 3. High mobility multipurpose wheeled vehicles ("HMMWV"), commonly referred to as Humvees, two and one-half-ton trucks, five-ton trucks, or wheeled vehicles that have a breaching or entry apparatus attached. However, unarmored all-terrain vehicles ("ATVs") and motorized dirt bikes are specifically excluded from this subdivision.
  - 4. Tracked armored vehicles that provide ballistic protection to their occupants and utilize a tracked system instead of wheels for forward motion.
  - 5. Command and control vehicles that are either built or modified to facilitate the operational control and direction of public safety units.
  - 6. Weaponized aircraft, vessels, or vehicles of any kind.
  - 7. Battering rams, slugs, and breaching apparatuses that are explosive in nature. However, items designed to remove a lock, such as bolt cutters, or a handheld ram designed to be operated by one person, are specifically excluded from this subdivision.
  - 8. Firearms of .50 caliber or greater. However, standard issue shotguns are specifically excluded from this subdivision.
  - 9. Ammunition of .50 caliber or greater. However, standard issue shotgun ammunition is specifically excluded from this subdivision.
  - 10. Specialized firearms and ammunition of less than .50 caliber, including assault weapons as defined in sections 30510 and 30515 of the Penal Code, with the exception of standard issue service weapons and ammunition of less than .50 caliber that are issued to officers, agents, or employees of a law enforcement agency or a state agency.
  - 11. Any firearm or firearm accessory that is designed to launch explosive projectiles.
  - 12. "Flashbang" grenades and explosive breaching tools, "tear gas," and "pepper balls," excluding standard, service-issued handheld pepper spray.
  - 13. Taser Shockwave, microwave weapons, water cannons, and the Long-Range Acoustic Device ("LRAD").
  - 14. The following projectile launch platforms and their associated munitions: 40mm projectile launchers, "bean bag", rubber bullet, and specialty impact munition ("SIM") weapons.
  - 15. Any other equipment as determined by a governing body or a state agency to require additional oversight.

- 16. Notwithstanding paragraphs (1) through (15), "Military Equipment" does not include general equipment not designated as prohibited or controlled by the federal Defense Logistics Agency.
- B. "City" means any department, agency, bureau, and/or subordinate division of the City of Firebaugh.
- C. "Police Department" means any division, section, bureau, employee, volunteer and/or contractor of the Firebaugh Police Department.
- D. "City Council" means the governing body that is the Firebaugh City Council.
- E. "Military Equipment Use Policy" means a publicly released, written document that includes, at a minimum, all of the following:
  - 1. A description of each type of Military Equipment, the quantity sought, its capabilities, expected lifespan, and product descriptions from the manufacturer of the Military Equipment.
  - 2. The purposes and authorized uses for which the law enforcement agency or the state agency proposes to use each type of Military Equipment.
  - 3. The fiscal impact of each type of Military Equipment, including the initial costs of obtaining the equipment and estimated annual costs of maintaining the equipment.
  - 4. The legal and procedural rules that govern each authorized use.
  - 5. The training, including any course required by the Commission on Peace Officer Standards and Training, that must be completed before any officer, agent, or employee of the law enforcement agency or the state agency is allowed to use each specific type of Military Equipment to ensure the full protection of the public's welfare, safety, civil rights, and civil liberties and full adherence to the Military Equipment use policy.
  - 6. The mechanisms to ensure compliance with the Military Equipment use policy, including which independent persons or entities have oversight authority, and, if applicable, what legally enforceable sanctions are put in place for violations of the policy.
  - 7. For a law enforcement agency, the procedures by which members of the public may register complaints or concerns or submit questions about the use of each specific type of Military Equipment, and how the law enforcement agency will ensure that each complaint, concern, or question receives a response in a timely manner.
- F. "Exigent Circumstances" means a law enforcement agency's good faith belief that an emergency involving the danger of, or imminent threat of death or serious physical injury to any person is occurring, has occurred, or is about to occur.
- G. "State agency" means the law enforcement division of every state office, officer, department, division, bureau, board, and commission or other state body or agency, except those agencies provided for in Article IV (except Section 20 thereof) or Article VI of the California Constitution.
- H. "Type" means each item that shares the same manufacturer model number.

### 2-4.4.4: MILITARY EQUIPMENT USE POLICY REQUIREMENT

- A. The Firebaugh Police Department shall obtain approval of the City Council, by an ordinance adopting a Military Equipment Use Policy ("MEUP") at a regular meeting of the City Council held pursuant to the Ralph M. Brown Act (Chapter 9 (commencing with section 54950) of Part 1 of Division 2 of Title 5), prior to engaging in any of the following:
  - 1. Requesting Military Equipment made available pursuant to section 2576a of Title 10 of the United States Code.
  - 2. Seeking funds for Military Equipment, including, but not limited to, applying for a grant, soliciting or accepting private, local, state, or federal funds, in-kind donations, or other donations or transfers.
  - 3. Acquiring Military Equipment either permanently or temporarily, including by borrowing or leasing.
  - 4. Collaborating with another law enforcement agency in the deployment or other use of Military Equipment within the territorial jurisdiction of the City of Firebaugh.
  - 5. Using any new or existing Military Equipment for a purpose, in a manner, or by a person not previously approved by the governing body pursuant to this chapter.
  - 6. Soliciting or responding to a proposal for, or entering into an agreement with, any other person or entity to seek funds for, apply to receive, acquire, use, or collaborate in the use of, Military Equipment.
  - 7. Acquiring Military Equipment through any means not provided by this section.
- B. No later than May 1, 2022, if seeking to continue the use of any Military Equipment that was acquired prior to January 1, 2022, the Firebaugh Police Department shall commence a City Council approval process in accordance with this section. If the City Council does not approve the continuing use of Military Equipment, including by adoption pursuant to a Military Equipment Use Policy submitted pursuant to this code, within 180 days of submission of the proposed Military Equipment Use Policy to City Council, the Firebaugh Police Department shall cease its use of the Military Equipment until it receives the approval of City Council in accordance with this code.
- C. In seeking the approval of City Council, the Firebaugh Police Department shall submit a proposed Military Equipment Use Policy to City Council and make those documents available on the Police Department's internet website at least 30 days prior to any public hearing concerning the Military Equipment at issue.
- D. The governing body shall consider a proposed Military Equipment Use policy as an agenda item for an open session of a regular meeting and provide for public comment in accordance with the Ralph M. Brown Act (Chapter 9 (commencing with section 54950) of Part 1 of Division 2 of Title 5).

- E. The governing body shall only approve a Military Equipment Use Policy pursuant to this subsection if it determines all of the following:
  - 1. The Military Equipment is necessary because there is no reasonable alternative that can achieve the same objective of officer and civilian safety.
  - 2. The proposed Military Equipment use policy will safeguard the public's welfare, safety, civil rights, and civil liberties.
  - 3. If purchasing the equipment, the equipment is reasonably cost effective compared to available alternatives that can achieve the same objective of officer and civilian safety.
  - 4. Prior Military Equipment use complied with the Military Equipment Use Policy that was in effect at the time, or if prior uses did not comply with the accompanying Military Equipment Use Policy, corrective action has been taken to remedy nonconforming uses and ensure future compliance.
- F. In order to facilitate public participation, any proposed or final Military Equipment Use Policy shall be made publicly available on the internet website of the Police Department for as long as the Military Equipment is available for use.
- G. The City Council shall review any ordinance that is has adopted pursuant to this subsection approving the funding, acquisition, or use of Military Equipment at least annually and vote on whether to renew the ordinance at a regular meeting held pursuant to the Ralph M. Brown Act (Chapter 9 (commencing with section 54950) of Part 1 of Division 2 of Title 5).

#### 2-4.4.5: USE IN EXIGENT CIRCUMSTANCES

- A. Notwithstanding the provisions of this subsection, the Police Department may acquire, borrow and/or use Military Equipment in Exigent Circumstances without following the requirements of this code.
- B. If the Police Department acquires, borrows, and/or uses Military Equipment in Exigent Circumstances, in accordance with this section, it must take all of the following actions:
  - 1. Provide written notice of that acquisition or use to the City Council within 30 days following the commencement of such Exigent Circumstance, unless such information is confidential or privileged under local, state or federal law.
  - 2. If it is anticipated that the use will continue beyond the Exigent Circumstance, submit a proposed amended Military Equipment Use Policy to the City Council within 90 days following the borrowing, acquisition and/or use, and receive approval, as applicable, from the City Council.
  - 3. Include the Military Equipment in the Police Department's next annual Military Equipment Report.

### 2-4.4.6: REPORTS ON THE USE OF MILITARY EQUIPMENT

- A. The Police Department shall submit to City Council an annual Military Equipment Report for each type of Military Equipment approved by the City Council within one year of approval, and annually thereafter for as long as the Military Equipment is available for use.
- B. The Police Department shall also make each annual Military Equipment Report required by this section publicly available on its internet website for as long as the Military Equipment is available for use.
- C. The annual Military Equipment Report shall, at a minimum, include the following information for the immediately preceding calendar year for each type of Military Equipment:
  - 1. A summary of how the Military Equipment was used and the purpose of its use.
  - 2. A summary of any complaints or concerns received concerning the Military Equipment.
  - 3. The results of any internal audits, any information about violations of the Military Equipment Use Policy, and any actions taken in response.
  - 4. The total annual cost for each type of Military Equipment, including acquisition, personnel, training, transportation, maintenance, storage, upgrade, and other ongoing costs, and from what source funds will be provided for the Military Equipment in the calendar year following submission of the annual Military Equipment Report.
  - 5. The quantity possessed for each type of Military Equipment.
  - 6. If the Police Department intends to acquire additional Military Equipment in the next year, the quantity sought for each type of Military Equipment.
- D. Within 30 days of submitting and publicly releasing an annual Military Equipment Report pursuant to this section, the Police Department shall hold at least one well-publicized and conveniently located community engagement meeting, at which the general public may discuss and ask questions regarding the annual Military Equipment report and the law enforcement agency's funding, acquisition, or use of Military Equipment.
- E. The City Council shall determine, based on the annual Military Equipment Report submitted pursuant to this subsection, whether each type of Military Equipment identified in that report has complied with the standards for approval set forth in this code and the Military Equipment Use Policy. If the City Council determines that a type of Military Equipment identified in the annual Military Equipment Report has not complied with the standards for approval, the City Council shall either disapprove a renewal of the authorization of or that type of Military Equipment or require modification to the Military Equipment Use Policy in a manner that will resolve the lack of compliance.

### 2-4.4.7: SEVERABILITY

A. If any section, subsection, sentence, clause, phrase, or word of this subsection, or any application thereof to any person or circumstance, is held to be invalid or unconstitutional by a decision of a court of competent jurisdiction, such decision shall not affect the validity of the remaining portions or applications of this subsection.

- B. The City Council hereby declares that it would have passed this subsection and each and every section, subsection, sentence, clause, phrase, and word not declared invalid or unconstitutional without regard to whether any other portion of this subsection or application thereof would be subsequently declared invalid or unconstitutional.
- **SECTION 2**. This Ordinance shall take effect thirty (30) days after its adoption.

**SECTION 3.** The City Clerk is directed to cause this ordinance or a summary of this ordinance to be published once in a newspaper of general circulation published and circulated within the City of Firebaugh, within fifteen (15) days after its adoption. If a summary of the ordinance is published, the City Clerk shall cause a certified copy of the full text of the proposed ordinance to be posted in the office of the City Clerk at least five (5) days prior to the Council meeting at which the ordinance is adopted and again after the meeting at which the ordinance is adopted. The summary shall be approved by the City Attorney.

The foregoing Ordinance No. 22-03 was introduced at a regular meeting of the City Council of the City of Firebaugh on the 2<sup>nd</sup> day of May, 2022, and was passed and adopted at a regular meeting of the City Council on the 6<sup>th</sup> day of June, 2022, by the following vote:

AYES:	
NOES:	
ABSTAIN:	
ABSENT:	
APPROVED:	ATTEST:
Brady Jenkins, Mayor City of Firebaugh	Rita Lozano, Deputy City Clerk City of Firebaugh

### Military Equipment and Use

### 708.1 PURPOSE AND SCOPE

The purpose of this policy is to provide guidelines for the approval, acquisition, and reporting requirements of military equipment (Gov. Code §§ 7070, 7071, and 7072).

#### **708.1.1 DEFINITIONS**

Definitions related to this policy include (Gov. Code § 7070):

**Governing body** – The elected or appointed body that oversees Firebaugh Police Department ("Department").

**Military equipment** – Includes but is not limited to the following:

- Unmanned, remotely piloted, powered aerial or ground vehicles.
- Mine-resistant ambush-protected (MRAP) vehicles or armored personnel carriers.
- High mobility multipurpose wheeled vehicles (HMMWV), two-and-one-half-ton trucks, five-ton trucks, or wheeled vehicles that have a breaching or entry apparatus attached, excluding unarmored all-terrain vehicles and motorized dirt bikes.
- Tracked armored vehicles that provide ballistic protection to their occupants and utilize a tracked system instead of wheels for forward motion.
- Command and control vehicles that are either built or modified to facilitate the operational control and direction of public safety units.
- Weaponized aircraft, vessels, or vehicles of any kind.
- Battering rams, slugs, and breaching apparatuses that are explosive in nature. This does not include a handheld ram designed to be operated by one person.
- Firearms and ammunition of .50 caliber or greater, excluding standard-issue shotguns and standard Department-issued shotgun ammunition.
- Specialized firearms and ammunition of less than .50 caliber, including firearms and accessories identified as assault weapons pursuant to Penal Code sections 30510 and 30515, except standard Department-issued handguns.
- Any firearm or firearm accessory that is designed to launch explosive projectiles.
- Noise-flash diversionary devices and explosive breaching tools, including, but not limited to, grenades.
- Munitions containing tear gas or oleoresin capsicum ("OC"), excluding standard Department-issued handheld pepper spray.

- TASER® Shockwave, microwave weapons, water cannons, and Long Range Acoustic Devices ("LRADs").
- Kinetic energy weapons and munitions, including, but not limited to, projectile launchers, bean bag rounds, and rubber bullet.
- Any other equipment as determined by a governing body or a state agency to require additional oversight.
- Notwithstanding Government Code sections 7070 paragraphs (1) through (15).
   "Military Equipment" does not include general equipment not designated prohibited or controlled by the federal defense logistics agency.

### **708.2 POLICY**

It is the policy of the Department that Department members comply with the provisions of Government Code section 7071.

### 708.3 MILITARY EQUIPMENT COORDINATOR

The Chief of Police or his authorized designee shall designate an employee within the Department to act as the military equipment coordinator. The responsibilities of the military equipment coordinator include but are not limited to:

- (a) Acting as liaison to the governing body for matters related to the requirements of this policy.
- (b) Identifying Department equipment that qualifies as military equipment in the Department's current possession, or the equipment that the Department intends to acquire that requires approval by the governing body.
- (c) Conducting an inventory of all military equipment at least annually.
- (d) Collaborating with any allied agency that may use military equipment within the jurisdiction of the Department (Gov. Code § 7071).
- (e) Preparing for, scheduling, and coordinating the annual community engagement meeting to include:
  - 1. Publicizing the details of the meeting.
  - 2. Preparing for public questions regarding the Department's funding, acquisition, and use of equipment.
- (f) Preparing the annual military equipment report for submission to the Chief of Police and ensuring that the report is made available on the department website (Gov. Code § 7072).
- (g) Establishing the procedure for a person to register a complaint or concern, or how that person may submit a question about the use of a type of military equipment, and how the Department will respond in a timely manner.

### 708.4 MILITARY EQUIPMENT INVENTORY

The following constitutes a list of qualifying equipment for the Department:

See Exhibit A, attached hereto.

### 708.5 APPROVAL

The Chief of Police or the authorized designee shall obtain approval from the governing body by way of an ordinance adopting this military equipment policy. As part of the approval process, the Chief of Police or the authorized designee shall ensure the proposed military equipment policy is submitted to the governing body and is available on Department's website at least thirty (30) days prior to any public hearing concerning the military equipment at issue (Gov. Code § 7071). The military equipment policy must be approved by the governing body prior to engaging in any of the following (Gov. Code § 7071):

- (a) Requesting military equipment made available pursuant to Title 10 of the United States Code section 2576a.
- (b) Seeking funds for military equipment, including but not limited to applying for a grant; soliciting or accepting private, local, state, or federal funds; in-kind donations; or other donations or transfers.
- (c) Acquiring military equipment either permanently or temporarily, including by borrowing or leasing.
- (d) Collaborating with another law enforcement agency in the deployment or other use of military equipment within the jurisdiction of this Department.
- (e) Using any new or existing military equipment for a purpose, in a manner, or by a person not previously approved by the governing body.
- (f) Soliciting or responding to a proposal for, or entering into an agreement with, any other person or entity to seek funds for, apply to receive, acquire, use, or collaborate in the use of military equipment.
- (g) Acquiring military equipment through any means not provided above.

### 708.6 COORDINATION WITH OTHER JURISDICTIONS

Military equipment used by any member of this Department shall be approved for use and in accordance with this Department policy. Military equipment used by other jurisdictions while providing mutual aid to this Department, or otherwise engaged in law enforcement operations within this jurisdiction, shall comply with their respective military equipment use policies in rendering mutual aid.

### 708.7 ANNUAL REPORT

Upon approval of a military equipment policy, the Chief of Police or the authorized designee shall submit a military equipment report to the governing body for each type of military equipment approved within one year of approval, and annually thereafter for as long as the military equipment is available for Department use (Gov. Code § 7072).

The Chief of Police or the authorized designee shall also make each annual military equipment report publicly available on Department's website (https://firebaugh.org/police/) for as long as the military equipment is available for Department use. The report shall include all information

required by Government Code section 7072 for the preceding calendar year for each type of military equipment in Department's inventory.

### **708.8 COMMUNITY ENGAGEMENT**

Within thirty (30) days of submitting and publicly releasing the annual report, the Department shall hold at least one well-publicized and conveniently located community engagement meeting, at which the Department shall discuss the report and respond to public questions regarding the Department funding, acquisition, or use of military equipment.

Pursuant to California Government Code section 7070, subdivision (d)(7), members of the public may register complaints or concerns or submit questions about the use of each specific type of Military Equipment in this policy by any of the following means:

(a) Via email to: Salvador.raygoza@fcle.org

(b) Via phone call to: (559) 659-3051

(c) Via USPS mail to:

Firebaugh Police Department Attn: Military Equipment Use Coordinator 1575 11th Street Firebaugh, CA 93662



### Military Equipment Owned by the Firebaugh Police Department as identified by AB 481

Equipment Type: Unmanned Aircraft Systems (UAS/Drones) - Gov. Code § 7070, subd. (c)(1)

Quantity Owned/Sought: 3 owned

**Equipment Capabilities:** Remotely piloted aerial vehicles capable of providing live and recorded video images captured from aerial positions, including images enhanced by Forward Looking Infrared (FLIR) and optical zoom lenses.

### **Manufacturer Product Description:**

<u>DJI MAVIC Enterprise Pro Platinum:</u> Powerful, industrial-grade flight platform with world class agility and speed. The aircrafts visual sensors enable enhanced hovering precision. This platform comes with a Thermal Forward Looking InfraRed (FLIR) system which allows use at night or in low light situations.

<u>DJI MAVIC Air 2:</u> This product is a commercially purchased UAS platform equipped with a camera capable of still photography or video.

**Purpose/Authorized Uses:** UAS/Drones may be utilized to enhance the Department's mission of protecting lives and property when other means and resources are not available or are less effective. Uses may include but are not limited to: search and rescue; suspect apprehension; crime scene documentation; tactical operations; scene security; hazard monitoring, identification and mitigation; response to emergency calls; crisis communications; legally authorized surveillance.

**Fiscal Impacts:** The initial costs of equipment, licensing, software and training was approximately \$10,000. Ongoing cost associated with UAS operation and maintenance is estimated to be approximately \$1,000 per year.

Legal/Procedural Rules Governing Use: Any use of a UAS will be in strict accordance with constitutional and privacy rights and Federal Aviation Administration (FAA) regulations. The use of the UAS potentially involves privacy considerations. Absent a warrant or exigent circumstances, operators and observers shall adhere to FAA altitude regulations and shall not intentionally record or transmit images of any location where a person would have a reasonable expectation of privacy (e.g., residence, yard, enclosure). Operators and observers shall take reasonable precautions to avoid inadvertently recording or transmitting images of areas where there is a reasonable expectation of privacy. Reasonable precautions can include, for example, deactivating or turning imaging devices away from such areas or persons during UAS operations.

**Training Required:** Prior to piloting any UAS/Drone staff members must complete all training required by our FAA COA.

**Compliance:** The Chief of Police will ensure compliance with the military use policy. Violations of this policy will be dealt with according to department policies.

**Other Notes:** Lifespan for UAS's platforms are approximately 2-3 years due to ever-changing technology.

### **RESOLUTION NO. 22-28**

### A RESOLUTION OF THE CITY COUNCIL OF THE CITY OF FIREBAUGH AUTHORIZING USE OF EMERGENCY REMOTE TELECONFERENCING PROVISIONS

WHEREAS, the City Council of the City of Firebaugh ("City Council") is committed to open and transparent government, and full compliance with the Ralph M. Brown Act ("Brown Act"); and

WHEREAS, the Brown Act generally requires that a public agency take certain actions in order to use teleconferencing to attend a public meeting virtually; and

WHEREAS, the City Council recognizes that a local emergency persists due to the worldwide COVID-19 pandemic; and

WHEREAS, the California Legislature has recognized the ongoing state of emergency due to the COVID-19 pandemic and has responded by creating an additional means for public meetings to be held via teleconference (inclusive of internet-based virtual meetings); and

WHEREAS, on September 16, 2021, the California legislature passed Assembly Bill ("AB") 361, which amends Government Code, section 54953 and permits a local agency to use teleconferencing to conduct its meetings in any of the following circumstances: (A) the legislative body holds a meeting during a proclaimed state of emergency, and state or local officials have imposed or recommended measures to promote social distancing; (B) the legislative body holds a meeting during a proclaimed state of emergency for the purpose of determining, by majority vote, whether as a result of the emergency, meeting in person would present imminent risks to the health or safety of attendees; or (C) the legislative body holds a meeting during a proclaimed state of emergency and has determined, by majority vote, pursuant to subparagraph (B), that, as a result of the emergency, meeting in person would present imminent risks to the health or safety of attendees; and

WHEREAS, in order for the City Council to use teleconferencing as allowed by AB 361 after October 1, 2021, it must first adopt findings in a Resolution, allowing the City Council to conduct teleconferenced meetings for a period of thirty (30) days; and

WHEREAS, if the state of emergency remains active, or state or local officials have imposed or recommended measures to promote social distancing, in order to continue to teleconference under 361, the City Council shall make findings in a Resolution every thirty (30) days regarding the current state of the emergency.

WHEREAS, Governor Gavin Newsom declared a state of emergency for the State of California due to the COVID-19 pandemic in his order entitled "Proclamation of a State of Emergency," signed March 4, 2020; and

WHEREAS, the California Occupational and Safety Health Administration (CalOSHA) continues to recommend certain social distancing requirements, as described in detail in California Code of Regulations Title 8, section 3205 Covid Prevention; and

WHEREAS, on October 4, 2021, the City Council adopted Resolution No. 21-42 that found that the state and local emergencies have caused and will continue to cause imminent risks to the health or safety of attendees; and

WHEREAS, on May 16, 2022, the City Council last renewed the required AB 361 findings; and

WHEREAS, this Resolution is being brought at the next regular City Council meeting and is substantially compliant with the required renewed findings timeline under AB 361.

WHEREAS, the City Council is conducting its meetings through the use of telephonic and internet-based services so that members of the public may observe and participate in meetings and offer public comment.

**NOW, THEREFORE**, **BE IT RESOLVED**, by the City Council of the City of Firebaugh as follows:

- 1. The City Council is conducting meetings during a state of emergency.
- 2. CalOSHA recommends measures to promote social distancing.
- 3. The City Council has determined that given the state of emergency, holding in-person only meetings would present imminent risks to the health or safety of members and attendees.
- 4. The actions taken by the City Council through this Resolution may be applied to all City Boards and committees governed by the Brown Act unless otherwise desired by that Body.
- 5. The City Council authorizes the City Manager or their designee(s) to take all actions necessary to conduct City Council meetings in accordance with Government Code section 54953(e) and all other applicable provisions of the Brown Act, using teleconferencing for a period of thirty (30) days from the adoption of this Resolution after which the City Council will reconsider the circumstances of the state of emergency.
- 6. Staff is directed to return no later than thirty (30) days after the adoption of this Resolution with an item for the Council to consider making the findings required by AB 361 in order to continue meeting under its provisions.

The foregoing resolution is effective upon adoption and was approved and adopted at a regular meeting of the City Council of the City of Firebaugh held on the 20th day of June 2022, by the following vote:

AVEC.

AIES.	
NOES:	
ABSTAIN:	
ABSENT:	
APPROVED:	ATTEST:
	111 120 1
Brady Jenkins, Mayor	Rita Lozano, Deputy City Clerk
City of Firebaugh	City of Firebaugh

### STAFF REPORT

TO: Firebaugh City Council

AGENDA ITEM: Public Hearing and Approval of Resolution Confirming Diagram and Assessments for the

Annual Levy, 2022-2023 for Assessment District No. 92-1 (Pursuant to the Landscaping

and Lighting Act of 1972)

MEETING DATE: June 20, 2022

PREPARED BY: Mario Gouveia, City Engineer

### **RECOMMENDATION:**

1. Conduct a public hearing to receive testimony regarding proposed 2022-2023 assessments for the City of Firebaugh's Citywide Landscaping and Lighting Maintenance District No. 1.

2. Adopt Resolution 22-29 confirming the diagram and assessments for the annual levy of the City of Firebaugh's Landscaping and Lighting Maintenance District No. 1 for Fiscal Year 2022-2023 and direct the Deputy City Clerk to file the annual Engineer's Report with the County of Fresno, California.

### **BACKGROUND/DISCUSSION:**

On April 04, 2022, the City Council designated Gouveia Engineering, Inc. as the Engineer of Work and directed the filing of the City of Firebaugh Citywide Landscape and Lighting Maintenance Assessment District (LLMD) No. 1 Preliminary Engineer's Report for Fiscal Year 2022-2023.

On May 16, 2022, the City Council declared the intention to order improvements and levy and collect assessments for the City of Firebaugh Citywide Landscape and Lighting Assessment District No. 1 for Fiscal Year 2022-2023 and set the Public Hearing date for June 20, 2022.

The Landscape and Lighting Act of 1972 requires that an annual review and updated Engineer's Report be prepared to set Landscaping and Lighting Maintenance Assessment District rates each fiscal year. The Fiscal Year 2022-2023 assessments in the City of Firebaugh Citywide Landscaping and Lighting Maintenance Assessment District No. 1 Final Engineer's Report will be assessed on the Fiscal Year 2022-2023 property tax roll. As a part of the process, the Landscaping and Lighting Act of 1972 requires that an Engineer's Report must be filed and a Public Hearing be held.

The Engineer's Report for the LLMD contains a detailed description of the improvements being maintained, the boundaries of the Assessment District, and the proposed assessment for each property within the Assessment District and is on file with the Deputy City Clerk for review. No annexations of new property have occurred to the District over the past year.

### **FISCAL IMPACT:**

It is anticipated the City of Firebaugh will collect approximately \$63,279.70 from the City of Firebaugh Citywide Landscaping and Lighting Maintenance District No. 1 Assessments to cover estimated maintenance, utility and administration expenses for Fiscal Year 2022-2023.

### **ATTACHMENT:**

Resolution No. 22-29

### **RESOLUTION NO. 22-29**

### A RESOLUTION OF THE CITY COUNCIL OF THE CITY OF FIREBAUGH CONFIRMING THE DIAGRAM AND ASSESSMENT OF ANNUAL LEVY FOR FISCAL YEAR 2022-2023 FOR LANDSCAPING AND LIGHTING MAINTENANCE DISTRICT NO. 1

(Pursuant to the Landscaping and Lighting Act of 1972)

WHEREAS, pursuant to the Landscaping and Lighting Act of 1972 (Streets & Highways Code' 22500 et seq.) (the "Act"), the City Council of the City of Firebaugh declared its intention to form, conducted all proceedings to form and did form Landscaping and Lighting Maintenance District No. 1 of the City of Firebaugh (the "District"), and has thereafter levied and collected the first assessment and subsequent annual assessments for maintenance and operation of landscaping, street lighting and other permanent improvements which constitute a portion of the public street, sidewalk and drainage systems within the District (collectively, the "Improvements") and which provide direct special benefits to the various parcels assessed over and above benefits conferred on the public at large; and

WHEREAS, the City Engineer has prepared and filed with the City Clerk a report entitled "Engineer's Report of the City of Firebaugh Landscape and Lighting Maintenance District No. 1, 2022-2023," dated May 2022 (the "Annual Levy Report"), to which reference is hereby made, which Annual Levy Report contains a description of the existing Improvements in the District, the boundaries of the District and any zones therein, and the general location and proposed assessments on the assessable lots and parcels of land within the District; and

WHEREAS, the City Engineer also has prepared and filed with the City Clerk maps of the boundaries of the District; and

WHEREAS, on May 16, 2022, the City Council adopted Resolution No. 22-22, "A RESOLUTION OF INTENTION OF THE CITY COUNCIL OF THE CITY OF FIREBAUGH TO LEVY AND COLLECT THE ANNUAL ASSESSMENTS DISTRICT NO. 1 (*Pursuant to the Landscaping and Lighting Act of 1972*), whereby the City Council declared its intention to levy and collect the annual assessments for operation and maintenance of the Improvements within the District for the 2022 - 2023 fiscal year; and

WHEREAS, the amount of the assessments proposed in the Annual Levy Report for the 2022-2023 fiscal year, except those assessments on the lots and parcels of land within Zone A (Tract No. 5529), are the same or less than the amount of the District assessments in all previous fiscal years; and

WHEREAS, the assessments on the lots and parcels within Zone A (Tract No. 5529) were proposed to increase by the change in the Consumer Price Index-U for the San Francisco Bay area as of December 2007 (the "CPI") over the December 2007 base year CPI, not to exceed three percent, as previously approved by a majority vote of the owners of the lots and parcels in Zone A voting in a land owner ballot proceeding on the issue of the assessment conducted on August 6, 2007, in accordance with Article XIIID of the California Constitution and Section 53753 of the California Government Code; therefore, the proposed assessments on the lots and parcels in Zone A for fiscal year 2022-2023 are not deemed increased for purpose of these proposed annual assessment proceedings; and

WHEREAS, the assessments on the lots and parcels within Tract Nos. 6257, 6313, & 6314 were proposed to increase by the change in the Consumer Price Index-U for the San Francisco Bay area as of December 2021 (the "CPI") over the December 2021 base year CPI, not to exceed three percent, as previously approved by a majority vote of the owners of the lots and parcels Tract Nos. 6257, 6313, & 6314 voting in a land owner ballot proceeding on the issue of the assessment conducted on December 07, 2020, in accordance with Article XIIID of the California Constitution and Section 53753 of the California Government Code; therefore, the proposed assessments on the lots and parcels in Tract Nos. 6257, 6313, & 6314 for fiscal year 2022-2023 are not deemed increased for purpose of these proposed annual assessment proceedings; and

WHEREAS, the assessments on the lots and parcels within Tract No. 6252 were proposed to increase by the change in the Consumer Price Index-U for the San Francisco Bay area as of December 2021 (the "CPI") over the December 2021 base year CPI, not to exceed three percent, as previously approved by a majority vote of the owners of the lots and parcels Tract No. 6252 voting in a land owner ballot proceeding on the issue of the assessment conducted on

March 01, 2021, in accordance with Article XIIID of the California Constitution and Section 53753 of the California Government Code; therefore, the proposed assessments on the lots and parcels in Tract No. 6252 for fiscal year 2022-2023 are not deemed increased for purpose of these proposed annual assessment proceedings; and

WHEREAS, the proceeds of the assessments to be levied on the lots and parcels in the District will be used exclusively to finance the expenses for operation and maintenance of the Improvements for the 2022-2023 fiscal year, which operation and maintenance will provide direct special benefits to the various lots and parcels in the District, over and above the benefits conferred on the public at large; and

WHEREAS, the amount of the assessment on each lot or parcel in the District is proportional to and no greater than the special benefits conferred on such lot or parcel from operation and maintenance of the Improvements described in the Annual Levy Report; and

WHEREAS, after notice by publication of the Resolution of Intention as required by the Act, the City Council conducted a public hearing and heard and considered all objections and protests to proposed assessments on all lots and parcels within the District for fiscal year 2022-2023;

THEREFORE, the City Council of the City of Firebaugh resolves finds and determines as follows:

- 1. The recitals, findings and determinations in the Resolution of Intention are hereby restated and confirmed. The recitals in the Resolution of Intention and in this resolution, above, are true and correct.
  - 2. The map of the boundaries of the District, prepared by the City Engineer, is hereby approved.
- 3. The territories within the District, whose boundaries are set forth in the Annual Levy Report, are the territories directly and specially benefited, over and above the benefits conferred on the public at large, from operation and maintenance of the Improvements described in the Annual Levy Report.
- 4. The hearing on the annual levy of assessments in the District for fiscal year 2021-2022 was noticed and held in accordance with law.
- 5. The Annual Levy Report, including the diagram of the District and the assessment of the estimated costs of operation and maintenance of the Improvements contained in the Annual Levy Report, and each and every part of the Annual Levy Report, are finally adopted, confirmed and approved.
- 6. The assessment diagram showing the District and the lots and parcels of land within the District, all as contained in the Annual Levy Report, is finally approved and confirmed as the diagram of the lots and parcels within the District to be assessed to pay the costs of operation and maintenance of the Improvements described in the Annual Levy Report.
- 7. The assessment of the total amount of the costs and the individual assessments thereof on the lots and parcels within the District, in proportion to the direct special benefits to be conferred on each such lot or parcel from operation and maintenance of the Improvements, and of the expenses incidental thereto, as set forth in the Annual Levy Report, is finally approved and confirmed as the annual assessment for the 2022-2023 fiscal year to pay such costs.
- 8. The levy of the annual assessments within the District for fiscal year 2022-2023, as described in the Resolution of Intention and the Annual Levy Report, is hereby ordered.
- 9. The City Clerk is directed to record this resolution confirming the diagram and assessment for the annual levy for 2022-2023 of Assessment District No. 1 with the County of Fresno.
- 10. The Engineer of Work is directed to prepare and submit the levy of assessments to the Fresno County Auditor-Controller Treasurer-Tax Collector for placement on the Fiscal Year 2022-2023 secured property tax roll.
  - 11. This resolution shall take effect immediately upon adoption.

\* \* \* \* \*

# **CERTIFICATION**

The foregoing resolution is effective upon adoption and was approved and adopted at a regular meeting of the City Council of the City of Firebaugh held on the  $20^{th}$  day of June 2022, by the following vote:

AYES:	
NOES:	
ABSTAIN:	
ABSENT:	
APPROVED:	ATTEST:
Brady Jenkins, Mayor City of Firebaugh	Rita Lozano, Deputy City Clerk City of Firebaugh

# **CITY OF FIREBAUGH**

# FRESNO COUNTY, CALIFORNIA

# LANDSCAPING AND LIGHTING MAINTENANCE DISTRICT NO. 1



**ENGINEER'S REPORT** 

2022-2023

**MAY 2022** 

# **ENGINEER'S REPORT**

# LANDSCAPING AND LIGHTING MAINTENANCE DISTRICT NO. 1

(Pursuant to the Landscaping and Lighting Act of 1972)

The undersigned respectfully submits the enclosed report as directed by the City Council.

Dated: May 16, 2022	By Mario B. Gouveia P.E., Engineer of Work
I HEREBY CERTIFY that the enclosed Engineer's Report, to Boundary Diagrams thereto attached was filed with me on the	
	Rita Lozano, City Clerk, City of Firebaugh, Fresno County, California
	By Rita Lozano
I HEREBY CERTIFY that the enclosed Engineer's Report, to Boundary Diagrams thereto attached was approved and Firebaugh, California, on the 20th day of June, 2022.	ogether with Assessment and Assessment and confirmed by the City Council of the City of
	Rita Lozano, City Clerk, City of Firebaugh, Fresno County, California
	By Rita Lozano
I HEREBY CERTIFY that the enclosed Engineer's Report, to Boundary Diagrams thereto attached was filed with the Cou to Section 22641 of the Streets and Highways Code.	ogether with Assessment and Assessment and Inty Auditor of the County of Fresno pursuant
	Rita Lozano, City Clerk, City of Firebaugh, Fresno County, California
	By Rita Lozano

## **ENGINEER'S REPORT**

## LANDSCAPING AND LIGHTING MAINTENANCE DISTRICT NO. 1

(Pursuant to the Landscaping and Lighting Act of 1972)

The undersigned, Engineer of Work for the Assessment District, City of Firebaugh, Fresno County, California, makes this report, as directed by the City Council, pursuant to Section 22585 of the Streets and Highways Code (*Landscaping and Lighting Act of 1972*).

The improvements which are the subject of this report are briefly described as follows:

- 1. Storm Drainage Facilities
- 2. Landscape Maintenance
- 3. Lighting
- 4. Flood Control Levee

This report consists of six parts as follows:

- PART A. Plans and Specifications and description of district formation.
- PART B. An estimate of the cost of the improvements.
- PART C. An assessment of the estimated cost of the improvements on each benefited parcel of land within the assessment district.
- PART D. A statement of the method by which the undersigned has determined the amount proposed to be assessed against each parcel.
- PART E. A list of the names and addresses of the owners of real property within this assessment district, as shown on the last equalized assessment roll for taxes, or as known to the Clerk. The list is keyed to Exhibit C by assessment number.
- PART F. Assessment and boundary diagrams showing all of the parcels of real property within this assessment district and the description of the Landscaping and Lighting Maintenance District No. 1 boundary. The Assessment Diagram is keyed to Part C by assessment number.

Respectfully submitted,



Engineer of Work

## **PART A**

## PLANS AND SPECIFICATIONS AND DISTRICT BOUNDARY

## LANDSCAPING AND LIGHTING MAINTENANCE DISTRICT NO. 1

(Pursuant to the Landscaping and Lighting Act of 1972)

## PLANS AND SPECIFICATIONS

The plans and specifications for the street landscaping and lighting and storm drainage improvements to be maintained are on file at the Public Works Department of the City of Firebaugh and are incorporated herein by reference.

## DISTRICT FORMATION

WHEREAS, on October 1, 1990, the City Council of the City of Firebaugh directed inclusion of the storm drainage basin serving Tracts 4010 and 4060 in the landscaping and lighting maintenance district to provide funding to finance the improvement of said storm drainage basin and its maintenance; and

WHEREAS, on December 5, 1991, the Planning Commission of the City of Firebaugh approved the Tentative Subdivision Map of Tract 4608, in the City of Firebaugh, County of Fresno, State of California, subject to the terms of the "Conditions of Approval," which provided for the annexation to the existing landscaping and lighting maintenance district to provide funds to the City for the maintenance of the public lighting within street rights-of-way and landscaping within a landscaping easement included as a part of said district; and

WHEREAS, on February 18, 1991, the City Council of the City of Firebaugh directed the inclusion of Hacienda Villa Apartments, for storm drainage purposes, in the landscaping and lighting maintenance district to provide funding to finance the improvement of said storm drainage basin and its maintenance; and

WHEREAS, on August 31, 1992, the City Council of the City of Firebaugh directed the inclusion of Tract No. 4459, Riverview Estates, for storm drainage purposes, in the landscaping and lighting district to provide funding to finance the improvement of said storm drainage basin and its maintenance; and

WHEREAS, on August 2, 1993, the City Council of the City of Firebaugh directed the inclusion of Tract No. 4608, Riverview Estates #2, for storm drainage purposes, in the landscaping and lighting district to provide funding to finance the improvement of said storm drainage basin and its maintenance; and

WHEREAS, on December 20, 1999, the City Council of the City of Firebaugh directed the inclusion of Tract No. 4850, Circa Del Rio, for storm drainage purposes, in the landscaping and lighting district to provide funding to finance the maintenance of lighting and landscaping and the improvement of said storm drainage basin and its maintenance; and

WHEREAS, on March 19, 2001, the City Council of the City of Firebaugh ordered annexation and the inclusion of Phase I Tract 4851, (Cerca Del Rio II), for the maintenance of the public lighting and other improvements within street rights-of-way and for storm drain purposes, in the landscaping and lighting district to provide funding to finance such improvements and their maintenance; and

WHEREAS, on March 19, 2001, the City Council of the City of Firebaugh ordered annexation and inclusion of Phases II and III of Tract 4851 (Cerca Del Rio II), for the maintenance of the public lighting and other improvements within street rights-of-way and for storm drain purposes, in the landscaping and lighting district to provide funding for such improvements and their maintenance; and

WHEREAS, on March 19, 2001, the City Council of the City of Firebaugh ordered annexation and inclusion of Parcel "A" of Parcel Map 94-1, for maintenance of the public lighting and other improvements within the street rights-of-way and for storm drain purposes, in the landscaping and lighting district to provide funding for such improvements and their maintenance; and

WHEREAS, on May 17, 2004 the City Council of the City of Firebaugh ordered annexation and inclusion of Tract 5202 (Cerca Del Rio III), for maintenance of the public lighting and other improvements within the street rights-of-way and for storm drain purposes, in the landscaping and lighting district to provide funding for such improvements and their maintenance; and

WHEREAS, on July 18, 2005, the City Council of the City of Firebaugh ordered annexation and inclusion of Tract No. 5367, for maintenance of the public lighting and other improvements within the street rights-of-way and for offsite storm drain purposes, in the landscaping and lighting district to provide funding for such improvements and their maintenance; and

WHEREAS, on September 19, 2005, the City Council of the City of Firebaugh ordered annexation and inclusion of Tract 5529, for maintenance of the public lighting and other improvements within the street rights-of-way, for storm drain purposes and for the maintenance of the flood control levee and flood wall in the landscaping and lighting district to provide funding for such improvements and their maintenance; and

WHEREAS, the annual cost to maintain the Flood Control Levee, Flood Control Wall and Drainage Basin appurtenant to Tract 5529 will increase, therefore, the annual assessments for the maintenance of the Flood Control Levee should be increased in an amount consistent with a national consumer index inflation rate.

WHEREAS, on December 07, 2020, the City Council of the City of Firebaugh ordered annexation and inclusion of Tract No. 6257, 6313, and 6314, for maintenance of the public lighting and other improvements within the street rights-of-way and for offsite storm drain purposes, in the landscaping and lighting district to provide funding for such improvements and their maintenance; and

WHEREAS, on March 1, 2021, the City Council of the City of Firebaugh ordered annexation and inclusion of Tract No. 6252, for maintenance of the public lighting and other improvements within the street rights-of-way and for offsite storm drain purposes, in the landscaping and lighting district to provide funding for such improvements and their maintenance.

# **PART B**

# **ESTIMATE OF COST**

# CITY OF FIREBAUGH LANDSCAPING AND LIGHTING MAINTENANCE DISTRICT NO. 1

# **ENGINEER'S COST ESTIMATE**

# 2022-2023

ESTIMATE OF ASSESSMENT DISTRICT IMPROVEMENT COSTS (excluding Tract 5529, 6257, 6313, 6314, & 6252)

The estimate of Assessment District improvement costs for fiscal year 2022-2023 is as follows:

1,	MAINT	ENANCE COSTS (Drainage Basins)	\$	3,500.00			
2.	MAINT	MAINTENANCE COST (Landscaping Valle de Paz)					
3.	STRE	ET IMPROVEMENTS (Lighting)					
	a.	COSTS AND MAINTENANCE		665.00			
4.	INCID	ENTAL COSTS					
	a.	LEGAL FEES					
	b.	ENGINEERING FEES		2,000.00			
	C.	DISTRICT ADMINISTRATIVE COSTS					
	d.	COUNTY PROCESSING FEE					
	TOTA	LCOSTS	\$	21,467.00			
	TOTAI	L COST TO ASSESSMENT	\$	17,296.00			

ESTIMATE OF ASSESSMENT DISTRICT IMPROVEMENT COSTS FOR TRACT 5529 (Valle del Sol)

The estimate of Assessment District improvement costs for fiscal year 2022-2023 is as follows:

1,.	MAIN	TENANCE COSTS (Drainage Basins)	\$ 3,500.00
2.	MAIN	TENANCE COST (Flood Control Levee)	15,302.00
3.	STRE	ET IMPROVEMENTS (Lighting)	
	a.	COSTS AND MAINTENANCE	655.00
4.	INCID	ENTAL COSTS	
	a.	LEGAL FEES	400.00
	b.	ENGINEERING FEES	2,000.00
	C.	DISTRICT ADMINISTRATIVE COSTS	
	d.	COUNTY PROCESSING FEE	300.00
5.	RESE	RVE FUND	
	TOTA	L COSTS	\$ 22,167.00
	TOTA	L COST TO ASSESSMENT	\$ 22,010.48

# ESTIMATE OF ASSESSMENT DISTRICT IMPROVEMENT COSTS FOR TRACT 6257, 6313, & 6314 (Greystone Estates)

The estimate of Assessment District improvement costs for fiscal year 2022-2023 is as follows:

1.	MAINTENANCE COSTS (Storm Drains)	\$ 1,306.12
2.	MAINTENANCE COST (Landscape Maintenance)	
	a. ANNUAL LANDSCAPE MAINTENANCE & IMPROVEMENTS	3,774.74
	b. GRAFITTI ABATEMENT OF DECORATIVE WALL	2,060.00
3	STREET IMPROVEMENTS (Lighting)	
	a. COSTS AND MAINTENANCE	1,699.50
4.	INCIDENTAL COSTS	
	a. LEGAL FEES	41.20
	b. ENGINEERING FEES	1,545.00
	c. COUNTY PROCESSING FEE	103.00
	d. CITY OVERHEAD AND ADMINISTRATION	515.00
	TOTAL COSTS	\$ 11,044.56
	TOTAL COST TO ASSESSMENT	\$ 11,043.30

# ESTIMATE OF ASSESSMENT DISTRICT IMPROVEMENT COSTS FOR TRACT 6252 (Del Rio Estates)

The estimate of Assessment District improvement costs for fiscal year 2022-2023 is as follows:

1.€	MAINT	MAINTENANCE COSTS (Storm Drains)				
2.	MAINT	ENANCE COST (Landscape Maintenance)				
	a.	ANNUAL LANDSCAPE MAINTENANCE & IMPROVEMENTS		7,246.67		
	b.	GRAFITTI ABATEMENT OF DECORATIVE WALL		2,060.00		
3,	STREE	ET IMPROVEMENTS (Lighting)				
	a.	COSTS AND MAINTENANCE		1,081.50		
4.	INCIDE	ENTAL COSTS				
	a.	LEGAL FEES		41.20		
	b.	ENGINEERING FEES		1,545.00		
	C.	COUNTY PROCESSING FEE		103.00		
	d.	CITY OVERHEAD AND ADMINISTRATION		515.00		
	TOTAL	COSTS	\$	12,931.36		
	TOTAL	COST TO ASSESSMENT	\$	12,929.92		

B - 2

# **PART C**

# **ASSESSMENT ROLL**

# CITY OF FIREBAUGH FRESNO COUNTY, CALIFORNIA

# LANDSCAPING AND LIGHTING MAINTENANCE DISTRICT NO. 1

			(Fiscal Year 2022-2023)		
ASSESSMENT			ASSÈSSOR'S	TOTAL	
DIAGRAM NUMBER	CODE	LOT NO.	PARCEL NUMBER	ASSESSMENT	
(TD 4 0 T NO 4040)					
(TRACT NO. 4010)	0004	0.4	00700404	<b>625.00</b>	
1	6024	24	00726124	\$35.00 \$35.00	
2 3	6024	23	00726123	\$35.00 \$35.00	
3 4	6024	22 21	00726122 00726121	\$35.00 \$35.00	
5	6024 6024	20	00726121	\$35.00 \$35.00	
6	6024	20 19	00726119	\$35.00	
7	6024	18	00726118	\$35.00 \$35.00	
8	6024	17	00726117	\$35.00	
9	6024	16	00726117	\$35.00	
10	6024	15	00726115	\$35.00	
11	6024	14	00726114	\$35.00	
12	6024	13	00726113	\$35.00	
13	6024	12	00726112	\$35.00	
14	6024	11	00726111	\$35.00	
15	6024	10	00726110	\$35.00	
16	6024	9	00726109	\$35.00	
17	6024	8	00726108	\$35.00	
18	6024	7	00726107	\$35.00	
19	6024	6	00726106	\$35.00	
20	6024	5	00726105	\$35.00	
21	6024	4	00726104	\$35.00	
22	6024	3	00726103	\$35.00	
23	6024	2	00726102	\$35.00	
24	6024	1	00726101	\$35.00	
65	6024	40	00727101	\$35.00	
66	6024	39	00727102	\$35.00	
67	6024	38	00727103	\$35.00	
68	6024	37	00727104	\$35.00	
69	6024	36	00727105	\$35.00	
70	6024	35	00727106	\$35.00	
71 70	6024	34	00727107	\$35.00	
72	6024	33	00727108	\$35.00	
73	6024	32	00727109	\$35.00	
74 75	6024	31	00727110	\$35.00 \$35.00	
75 76	6024	30	00727111	\$35.00 \$35.00	
76 77	6024 6024	29 28	00727112 00727113	\$35.00 \$35.00	
7 <i>7</i> 78	6024	26 27	00727113	\$35.00 \$35.00	
76 79	6024	26	00727114	\$35.00 \$35.00	
79 80	6024	25 25	00727116	\$35.00 \$35.00	
81	6024	57	00727110	\$35.00 \$35.00	
82	6024	56	00727209	\$35.00 \$35.00	
83	6024	55	00727210	\$35.00	
84	6024	54	00726214	\$35.00	
			··	, · • •	

			(Fiscal Year 202	
ASSESSMENT	CODE	LOT NO	ASSESSOR'S	TOTAL
DIAGRAM NUMBER	CODE	LOT NO.	PARCEL NUMBER	ASSESSMENT
85	6024	53	00726213	\$35.00
86	6024	52	00726212	\$35.00
87	6024	51	00726211	\$35.00
88	6024	50	00726210	\$35.00
89	6024	49	00726209	\$35.00
90	6024	48	00726208	\$35.00
91	6024	47	00726207	\$35.00
92	6024	46	00726206	\$35.00
93	6024	45	00726205	\$35.00 \$35.00
94 95	6024 6024	44 43	00726204 00726203	\$35.00 \$35.00
96	6024	42	00726203	\$35.00 \$35.00
97	6024	41	00726201	\$35.00 \$35.00
98	6024	64	00727201	\$35.00
99	6024	63	00727202	\$35.00
100	6024	62	00727203	\$35.00
101	6024	61	00727204	\$35.00
102	6024	60	00727205	\$35.00
103	6024	59	00727206	\$35.00
104	6024	58	00727207	\$35.00
(TRACT NO. 4060)				
25	6024	22	00728123S	\$35.00
26	6024	21	00728122S	\$35.00
27	6024	20	00728121S	\$35.00
28	6024	19	00728120S	\$35.00
29	6024	18	00728119S	\$35.00 \$35.00
30	6024 6024	17 16	00728118S	\$35.00 \$35.00
31 32	6024	15	00728117S 00728116S	\$35.00 \$35.00
33	6024	14	00728115S	\$35.00
34	6024	13	00728114S	\$35.00
35	6024	12	00728113S	\$35.00
36	6024	11	00728112S	\$35.00
37	6024	10	00728111S	\$35.00
38	6024	9	00728110S	\$35.00
39	6024	8 7	00728109S	\$35.00
40	6024	7	00728108S	\$35.00
41	6024	6	00728107S	\$35.00
42	6024	5	00728106S	\$35.00
43	6024	4	00728105S	\$35.00
44	6024	6 5 4 3 2 1	00728104S	\$35.00
45 46	6024	2	00728103S	\$35.00 \$35.00
46 47	6024 6024	40	00728102S 00728218S	\$35.00 \$35.00
48	6024	39	00728217S	\$35.00 \$35.00
49	6024	38	00728216S	\$35.00
50	6024	37	00728215S	\$35.00
51	6024	36	00728214S	\$35.00
52	6024	35	00728213S	\$35.00
53	6024	34	00728212S	\$35.00
54	6024	33	00728211S	\$35.00
55	6024	32	00728210S	\$35.00
<b>56</b>	6024	31	00728209S	\$35.00
57	6024	30	00728208S	\$35.00
58	6024	29	00728207S	\$35.00
59	6024	28	00728206S	\$35.00

			(Fiscal Year 202	2-2023)
ASSESSMENT			ASSESSOR'S	TOTAL
DIAGRAM NUMBER	CODE	<u>LOT NO.</u>	PARCEL NUMBER	ASSESSMENT
60	6024	27	00728205S	\$35.00
61	6024	26	00728204S	\$35.00
62	6024	25	00728203S	\$35.00
63	6024	24	00728202S	\$35.00
64	6024	23	00728201S	\$35.00
(TRACT NO. 4459)				
105	6024	1	00729101S	\$35.00
106	6024	2	00729102S	\$35.00
107	6024	2 3 4	00729103S	\$35.00
108	6024	4	00729104S	\$35.00
109	6024	5 6 7	00729105S	\$35.00
110	6024	6	00729106S	\$35.00 \$35.00
111 112	6024 6024	8	00729107S 00729108S	\$35.00 \$35.00
113	6024	9	00729106S 00729109S	\$35.00 \$35.00
114	6024	10	00729109S 00729110S	\$35.00 \$35.00
115	6024	11	00729110S 00729111S	\$35.00
116	6024	12	00729112S	\$35.00
117	6024	13	00729113S	\$35.00
118	6024	14	00729114S	\$35.00
119	6024	15	00729115S	\$35.00
120	6024	16	00729201S	\$35.00
121	6024	17	00729202S	\$35.00
122	6024	18	00729203S	\$35.00
123	6024	19	00729204S	\$35.00
124	6024	20	00729205S	\$35.00
125	6024	21	00729206S	\$35.00
126	6024	22	00729207S	\$35.00
127	6024	23	00729208S	\$35.00 \$35.00
128 129	6024 6024	24 25	00729209S 00729324S	\$35.00 \$35.00
130	6024	26	00729324S 00729323S	\$35.00 \$35.00
131	6024	27	00729323S	\$35.00
132	6024	28	00729321S	\$35.00
133	6024	29	00729320S	\$35.00
134	6024	30	00729319S	\$35.00
135	6024	31	00729318S	\$35.00
136	6024	32	00729317S	\$35.00
137	6024	33	00729316S	\$35.00
138	6024	34	00729315S	\$35.00
139	6024	35	00729314S	\$35.00
140	6024	36	00729313S	\$35.00
141	6024	37	00729312S	\$35.00
142	6024	38	00729311S	\$35.00 \$35.00
143 144	6024 6024	39 40	00729310S 00729309S	\$35.00 \$35.00
145	6024	41	00729309S	\$35.00 \$35.00
146	6024	42	00729306S 00729307S	\$35.00 \$35.00
147	6024	43	00729307S	\$35.00
148	6024	44	00729305S	\$35.00
149	6024	45	00729304S	\$35.00
150	6024	46	00729303S	\$35.00
151	6024	47	00729302S	\$35.00
152	6024	48	00729301S	\$35.00
HACIENDA VILLA APAR				
153	6024		00730228	\$2,356.00

			(Fiscal Year 2022	2-2023)
ASSESSMENT			ASSÈSSOR'S	TOTAL
DIAGRAM NUMBER	CODE	LOT NO.	PARCEL NUMBER	ASSESSMENT
(TRACT NO. 4608)				
154	6024	1	00729210S	\$35.00
155	6024	2	00729211S	\$35.00
156	6024	3	00729212S 00729213S	\$35.00 \$35.00
157 158	6024 6024	4	00729213S 00729214S	\$35.00 \$35.00
159	6024	5 6	007292143 00729215S	\$35.00 \$35.00
160	6024	7	00729216S	\$35.00
161	6024	8	00729217S	\$35.00
162	6024	9	00729218S	\$35.00
163	6024	10	007291178	\$35.00
164	6024	11	00729118S	\$35.00 \$35.00
165 166	6024 6024	12 13	00729119S 00729120S	\$35.00 \$35.00
167	6024	14	00729120S 00729121S	\$35.00 \$35.00
168	6024	15	00729122S	\$35.00
169	6024	16	00729123S	\$35.00
170	6024	17	00729124S	\$35.00
171	6024	18	00729125\$	\$35.00
172	6024	19	00729126S	\$35.00
173	6024	20	00729127S	\$35.00 \$35.00
174 175	6024 6024	21 22	00729128S 00729129S	\$35.00 \$35.00
176	6024	23	007291293 00729130S	\$35.00 \$35.00
177	6024	24	00729131S	\$35.00
178	6024	44	007302278	\$35.00
179	6024	43	00730226S	\$35.00
180	6024	42	007302258	\$35.00
181	6024	41	00730224\$	\$35.00
182 183	6024 6024	40 39	00730223S 00730222S	\$35.00 \$35.00
184	6024	38	00730222S 00730221S	\$35.00 \$35.00
185	6024	37	00730220S	\$35.00
186	6024	36	007302198	\$35.00
187	6024	35	00730218S	\$35.00
188	6024	34	007302178	\$35.00
189	6024	33	00730216S	\$35.00
190 191	6024 6024	32 31	00730215S 00730214S	\$35.00 \$35.00
192	6024	30	007302143 00730213S	\$35.00
193	6024	29	00730212S	\$35.00
194	6024	28	00730211S	\$35.00
195	6024	27	00730210S	\$35.00
196	6024	26	00730209\$	\$35.00
197	6024	25	00730208S	\$35.00
198	6024 6024	24	00730207S 00730206S	\$35.00 \$35.00
199 200	6024	23 22	00730206S 00730205S	\$35.00 \$35.00
201	6024		00730203S 00730204S	\$35.00 \$35.00
202	6024	4 3 2 1	007302038	\$35.00
203	6024	2	00730202S	\$35.00
204	6024		007302018	\$35.00
205	6024	14	00730108S	\$35.00 \$35.00
206	6024	15 16	00730107S 00730106S	\$35.00 \$35.00
207 208	6024 6024	16 17	00730106S 00730105S	\$35.00 \$35.00
200	00Z4	1.7	007301000	ψου.υυ

			/Figgal Voor 2020	2022
ASSESSMENT			(Fiscal Year 2022 ASSESSOR'S	2-2023) TOTAL
DIAGRAM NUMBER	CODE	LOT NO.	PARCEL NUMBER	ASSESSMENT
	3322			,,,,,,,,,,,,,,,,,,,,,,,,,,,,,,,,,,,,,,,
209	6024	18	00730104S	\$35.00
210	6024	19	00730103S	\$35.00
211	6024	20	00730102S	\$35.00
212	6024	21	00730101S	\$35.00
213	6024	5	00730117S	\$35.00 \$35.00
214 215	6024 6024	6 7	00730116S 00730115S	\$35.00 \$35.00
216	6024	8	00730115S 00730114S	\$35.00 \$35.00
217	6024	9	007301143 00730113S	\$35.00 \$35.00
218	6024	10	00730112S	\$35.00
219	6024	11	00730112S	\$35.00
220	6024	12	00730110S	\$35.00
221	6024	13	007301098	\$35.00
(TRACT NO 4851, PHAS				·
222	6024	1	00731101S	\$35.00
223	6024	2	00731102S	\$35.00
224	6024	3	00731103S	\$35.00
225	6024	4	00731104S	\$35.00
226	6024	5	00731105S	\$35.00
227	6024	6	00731106S	\$35.00
228	6024	7	00731107S	\$35.00 \$35.00
229 230	6024 6024	8 9	00731108S	\$35.00 \$35.00
230	6024	10	00731109S 00731110S	\$35.00 \$35.00
232	6024	11	00731110S 00731111S	\$35.00
233	6024	12	007311113 00731112S	\$35.00
234	6024	13	00731113S	\$35.00
235	6024	14	00731114S	\$35.00
236	6024	15	00731115S	\$35.00
237	6024	16	00731116S	\$35.00
238	6024	17	00731117S	\$35.00
(TRACT NO. 4851, PHAS				
239	6024	18	00731118S	\$35.00
240	6024	19	00731119S	\$35.00
241	6024	20	00731120S	\$35.00
242	6024	21	00731121S	\$35.00 \$35.00
243 244	6024 6024	22 23	00731201S 00731202S	\$35.00 \$35.00
245	6024	24 24	00731202S 00731203S	\$35.00
246	6024	25	00731203S 00731204S	\$35.00
247	6024	26	00731205S	\$35.00
248	6024	27	00731206S	\$35.00
249	6024	28	00731207S	\$35.00
250	6024	29	00731208S	\$35.00
251	6024	30	00731209S	\$35.00
252	6024	31	00731210S	\$35.00
253	6024	32	00731211S	\$35.00
254	6024	33	00731212S	\$35.00
255	6024	34	00731213S	\$35.00
256	6024	35 36	00731214S	\$35.00 \$35.00
257 258	6024 6024	36 37	00731215S 00731216S	\$35.00 \$35.00
258 259	6024	37 38	00731216S 00731217S	\$35.00 \$35.00
260	6024	39	00731217S 00731218S	\$35.00
261	6024	40	00731210S 00731219S	\$35.00
262	6024	41	00731220S	\$35.00
			<del> </del>	

(Fiscal Year 2022-2023)

			(Fiscal Year 202	,
ASSESSMENT	0005	LOTNO	ASSESSOR'S	TOTAL
<u>DIAGRAM NUMBER</u>	CODE	LOT NO.	PARCEL NUMBER	ASSESSMENT
(PORTION OF REMAIN	IDED DADCEI	TDACT 4050\		
(PORTION OF REMAIN		., IRACI 4850)	00725102S	¢1 204 00
263	6024		007251025	\$1,284.00
(PARCEL MAP 94-1, PA	ARCEL			
<b>"A")</b> 264	6024		00706222	\$111.00
(TRACT NO. 4851, PHA			00700222	φ111.00
265	6024	1	00731239S	\$35.00
266	6024	2	00731238S	\$35.00
267	6024	3	00731237S	\$35.00
268	6024	4	00731236S	\$35.00
269	6024	5	00731235S	\$35.00
270	6024	6	00731234S	\$35.00
271	6024	7	00731233S	\$35.00
272	6024	8	00731232S	\$35.00
273	6024	9	00731231S	\$35.00
274	6024	10	00731230S	\$35.00
275	6024	11	00731229S	\$35.00
276	6024	12	00731228S	\$35.00
277	6024	13	00731227S	\$35.00
278	6024	14	00731226S	\$35.00
279	6024	15	00731225S	\$35.00
280	6024	16	00731224S	\$35.00
281	6024	17	00731223S	\$35.00
282	6024	18	00731222S	\$35.00
283	6024	19	00731221S	\$35.00
284	6024	20	00731318S	\$35.00
285	6024	21	00731317S	\$35.00
286	6024	22	00731316S	\$35.00
287	6024	23	00731315S	\$35.00
288	6024	24	00731314S	\$35.00
289	6024	25	00731313S	\$35.00
290	6024	26	00731312S	\$35.00
291	6024	27	00731311S	\$35.00
292	6024	28	00731310S	\$35.00
293	6024	29	00731309S	\$35.00
294	6024	30	00731308S	\$35.00
295	6024	31	00731307S	\$35.00
296	6024	32	00731306S	\$35.00
297	6024	33	00731305S	\$35.00
298	6024	34	00731304S	\$35.00
299	6024	35	00731303S	\$35.00
300	6024	36	00731302S	\$35.00
301	6024	37	00731301S	\$35.00
(TRACT NO. 4851, PHA	ASE III)			
302	6024	1	00731335S	\$35.00
303	6024	2	00731334S	\$35.00
304	6024	3	00731333S	\$35.00
305	6024	4	00731332S	\$35.00
306	6024	5	00731331S	\$35.00
307	6024	6	00731330S	\$35.00
308	6024	7	00731329S	\$35.00
309	6024	8	00731328S	\$35.00
310	6024	9	00731327S	\$35.00
311	6024	10	00731326S	\$35.00
312	6024	11	00731325S	\$35.00
313	6024	12	007313248	\$35.00

ACCECCMENT			(Fiscal Year 2022-2023)		
ASSESSMENT DIAGRAM NUMBER	CODE	LOT NO.	ASSESSOR'S PARCEL NUMBER	TOTAL ASSESSMENT	
DIAGRAM NOMBER	CODL	LOT NO.	PAROLE NOMBER	AGGEGGIVIEIVI	
314	6024	13	00731323S	\$35.00	
315	6024	14	00731322S	\$35.00	
316	6024	15	007313218	\$35.00	
317	6024	16	00731320S	\$35.00	
318	6024	17	00731319S	\$35.00	
319	6024	18	00731411S	\$35.00 \$35.00	
320	6024	19	00731410S 00731409S	\$35.00 \$35.00	
321 322	6024 6024	20 21	00731409S 00731408S	\$35.00 \$35.00	
322 323	6024	22	00731406S 00731407S	\$35.00 \$35.00	
324	6024	23	00731407S	\$35.00 \$35.00	
325	6024	24	00731405S	\$35.00	
326	6024	25	00731404S	\$35.00	
327	6024	26	00731403S	\$35.00	
328	6024	27	00731402S	\$35.00	
329	6024	28	00731401S	\$35.00	
330	6024	29	00732101S	\$35.00	
331	6024	30	00732102S	\$35.00	
332	6024	31	00732103S	\$35.00	
333	6024	32	00732104S	\$35.00	
334	6024	33	00732105S	\$35.00	
335	6024	34	00732106S	\$35.00	
336	6024	35	00732107S	\$35.00	
337	6024	36	00732108S	\$35.00	
338	6024	37	00732207S	\$35.00 \$35.00	
339	6024	38 39	00732206S	\$35.00 \$35.00	
340 341	6024 6024	40	00732205S 00732204S	\$35.00 \$35.00	
342	6024	41	00732204S 00732203S	\$35.00 \$35.00	
343	6024	42	00732203S	\$35.00	
344	6024	43	00732201S	\$35.00	
(TRACT 5202)	002 1		00.0220.0	400.00	
346	6024	1	00729155S	\$35.00	
347	6024	2	00729154S	\$35.00	
348	6024	3	00729153S	\$35.00	
349	6024	4	00729152S	\$35.00	
350	6024	5	00729151S	\$35.00	
351	6024	6	00729150S	\$35.00	
352	6024	7	00729149S	\$35.00	
353	6024	2 3 4 5 6 7 8 9	00729148S	\$35.00	
354	6024		00729147S	\$35.00 \$35.00	
355 356	6024	10 11	00729146S 00729145S	\$35.00 \$35.00	
356 357	6024 6024	12	00729143S 00729144S	\$35.00 \$35.00	
35 <i>7</i> 358	6024	13	00729144S 00729143S	\$35.00 \$35.00	
359	6024	14	00729143S	\$35.00	
360	6024	15	00729141S	\$35.00	
361	6024	16	00729140S	\$35.00	
362	6024	17	00729139\$	\$35.00	
363	6024	18	00729138S	\$35.00	
364	6024	19	00729137S	\$35.00	
365	6024	20	00729136S	\$35.00	
366	6024	21	007291358	\$35.00	
367	6024	22	007291348	\$35.00	
368	6024	23	00729133S	\$35.00	
369	6024	24	00729132S	\$35.00	

			(Fiscal Year 2022	(Fiscal Year 2022-2023)	
ASSESSMENT	0005	LOTNO	ASSESSOR'S	TOTAL	
DIAGRAM NUMBER	CODE	LOT NO.	PARCEL NUMBER	ASSESSMENT	
			· ·		
370	6024	25	00729414S	\$35.00	
371	6024	26	00729413S	\$35.00	
372	6024	27	00729412S	\$35.00	
373	6024	28	00729411S	\$35.00	
374	6024	29	00729410S	\$35.00	
375	6024	30	00729409S	\$35.00 \$35.00	
376 377	6024 6024	31 32	00729408S 00729407S	\$35.00 \$35.00	
377 378	6024	33	00729407S	\$35.00 \$35.00	
379	6024	34	00729400S 00729405S	\$35.00 \$35.00	
380	6024	35	00729404S	\$35.00	
381	6024	36	00729403S	\$35.00	
382	6024	37	00729402S	\$35.00	
383	6024	38	00729401S	\$35.00	
(TRACT 5367)					
384	6024	1	00810030	\$35.00	
385	6024	2	00810031	\$35.00	
386	6024	3	00810032	\$35.00	
387	6024	4	00810033	\$35.00	
388	6024	5	00810034	\$35.00	
389	6024	6	00810035	\$35.00 \$35.00	
390	6024	7 8	00810036	\$35.00 \$35.00	
391 (TRACT <b>5529</b> )	6024	0	00810037	<b>\$35.00</b>	
392	6024	1	00734101S	\$118.34	
393	6024	2	00734101S 00734102S	\$118.34	
394	6024	3	00734103S	\$118.34	
395	6024	4	00734104S	\$118.34	
396	6024	5	00734105S	\$118.34	
397	6024	6	00734106S	\$118.34	
398	6024	7	00734107S	\$118.34	
399	6024	8	00734108S	\$118.34	
400	6024	9	00734109S	\$118.34	
401	6024	10	00734110S	\$118.34	
402	6024	11	00734111S	\$118.34 \$448.34	
403	6024	12	00734112S	\$118.34 \$118.34	
404 405	6024 6024	13 14	00735501S 00735502S	\$118.34 \$118.34	
405	6024	15	00735503S	\$118.34	
407	6024	16	00735504S	\$118.34	
408	6024	17	00735505S	\$118.34	
409	6024	18	00734113S	\$118.34	
410	6024	19	00734114S	\$118.34	
411	6024	20	00734115S	\$118.34	
412	6024	21	00734116S	\$118.34	
413	6024	22	00734117S	\$118.34	
414	6024	23	00734118S	\$118.34	
415	6024	24	00734119S	\$118.34 \$118.34	
416	6024	25 26	00734120S	\$118.34 \$118.34	
417 418	6024 6024	26 27	00734121S 00734122S	\$118.34 \$118.34	
419	6024	28	00734122S 00734123S	\$118.34 \$118.34	
420	6024	29	00734123S	\$118.34	
421	6024	30	00734125S	\$118.34	
422	6024	31	00734126S	\$118.34	
423	6024	32	007341278	\$118.34	

ASSESSMENT DIAGRAM NUMBER  CODE LOT NO. PARCEL NUMBER ASSESSMENT  BASESSMENT  ASSESSMENT  ASSESSMENT  ASSESSMENT  BASESSMENT  ASSESSMENT  BASESSMENT  ASSESSMENT  ASSESSMENT  BASESSMENT  ASSESSMENT  BASESSMENT  ASSESSMENT  BASESSMENT  ASSESSMENT  BASESSMENT  BASESSMENT  ASSESSMENT  BASESSMENT  ASSESSMENT  BASESSMENT  ASSESSMENT  BASESSMENT  ASSESSMENT  BASESSMENT  ASSESSMENT  BASESSMENT  BASA  BASESSESMENT  BASA  BASESSESMET  BASA  BASESSES  BASSES  BASSES  BASSA  BASA	400E00MENT			(Fiscal Year 2022-2023)		
424 6024 33 00734128S \$118.34 425 6024 34 00734129S \$118.34 426 6024 35 00734130S \$118.34 427 6024 36 00734131S \$118.34 428 6024 37 00734132S \$118.34 430 6024 38 00734133S \$118.34 431 6024 40 00734134S \$118.34 432 6024 41 00734134S \$118.34 433 6024 42 00734134S \$118.34 434 6024 42 00734134S \$118.34 435 6024 44 00734135S \$118.34 436 6024 42 00734137S \$118.34 437 6024 44 0073420S \$118.34 438 6024 45 00734201S \$118.34 439 6024 46 00734201S \$118.34 431 6024 47 00734201S \$118.34 432 6024 48 0073420S \$118.34 433 6024 45 0073420S \$118.34 434 6024 50 00734201S \$118.34 435 6024 47 0073420S \$118.34 436 6024 50 0073420S \$118.34 437 6024 48 0073420S \$118.34 438 6024 47 0073420S \$118.34 439 6024 48 0073420S \$118.34 440 6024 50 0073420S \$118.34 441 6024 50 0073420S \$118.34 442 6024 51 0073420S \$118.34 443 6024 51 0073420S \$118.34 444 6024 51 0073420S \$118.34 445 6024 51 0073420S \$118.34 446 6024 50 0073420S \$118.34 447 6024 51 0073420S \$118.34 448 6024 57 0073420S \$118.34 449 6024 53 0073420S \$118.34 446 6024 53 0073420S \$118.34 447 6024 55 0073420S \$118.34 448 6024 57 0073420S \$118.34 449 6024 58 0073420S \$118.34 449 6024 59 0073420S \$118.34 449 6024 59 0073420S \$118.34 449 6024 51 0073420S \$118.34 449 6024 51 0073420S \$118.34 449 6024 53 0073421S \$118.34 446 6024 53 0073421S \$118.34 447 6022 56 0073421S \$118.34 448 6024 57 0073421S \$118.34 449 6024 56 0073421S \$118.34 449 6024 56 0073421S \$118.34 449 6024 57 0073421S \$118.34 449 6024 57 0073421S \$118.34 455 6024 64 007340SS \$118.34 456 6024 66 007360SS \$118.34 457 6024 66 007360SS \$118.34 458 6024 67 007360SS \$118.34 459 6024 68 0073421S \$118.34 469 6024 69 0073601S \$118.34 470 6024 89 0073601S \$118.34 471 6024 80 0073502S \$118.34 472 6024 81 0073560SS \$118.34 473 6024 86 0073560SS \$118.3		CODE	LOT NO			
425 6024 34 00734129S \$118.34 426 6024 35 00734130S \$118.34 427 6024 36 00734131S \$118.34 428 6024 37 00734131S \$118.34 429 6024 38 00734131S \$118.34 430 6024 39 00734134S \$118.34 431 6024 40 00734135S \$118.34 432 6024 41 00734135S \$118.34 433 6024 42 00734131S \$118.34 434 6024 43 00734138S \$118.34 435 6024 44 00 073420S \$118.34 436 6024 45 0073420S \$118.34 437 6024 46 0073420S \$118.34 438 6024 47 0073420S \$118.34 439 6024 48 0073420S \$118.34 440 6024 49 0073420S \$118.34 441 6024 50 0073420S \$118.34 442 6024 51 0073420S \$118.34 443 6024 52 0073420S \$118.34 444 6024 55 0073420S \$118.34 447 6024 55 0073420S \$118.34 448 6024 57 0073420S \$118.34 449 6024 55 0073421S \$118.34 449 6024 57 0073421S \$118.34 449 6024 57 0073421S \$118.34 455 6024 61 0073421S \$118.34 456 6024 67 0073421S \$118.34 457 6024 68 0073421S \$118.34 458 6024 57 0073421S \$118.34 459 6024 57 0073421S \$118.34 469 6024 57 0073421S \$118.34 469 6024 59 0073600S \$118.34 469 6024 59 0073600S \$118.34 469 6024 59 007360S \$118.34 469 6024 69 007360S \$118.34	DIAGRAWI NOWIBER	CODE	LOT NO.	PARCEL NOWBER	AGGEGGIVIENT	
425 6024 34 00734129S \$118.34 426 6024 35 00734130S \$118.34 427 6024 36 00734131S \$118.34 428 6024 37 00734131S \$118.34 429 6024 38 00734131S \$118.34 430 6024 39 00734134S \$118.34 431 6024 40 00734135S \$118.34 432 6024 41 00734135S \$118.34 433 6024 42 00734131S \$118.34 434 6024 43 00734138S \$118.34 435 6024 44 00 073420S \$118.34 436 6024 45 0073420S \$118.34 437 6024 46 0073420S \$118.34 438 6024 47 0073420S \$118.34 439 6024 48 0073420S \$118.34 440 6024 49 0073420S \$118.34 441 6024 50 0073420S \$118.34 442 6024 51 0073420S \$118.34 443 6024 52 0073420S \$118.34 444 6024 55 0073420S \$118.34 447 6024 55 0073420S \$118.34 448 6024 57 0073420S \$118.34 449 6024 55 0073421S \$118.34 449 6024 57 0073421S \$118.34 449 6024 57 0073421S \$118.34 455 6024 61 0073421S \$118.34 456 6024 67 0073421S \$118.34 457 6024 68 0073421S \$118.34 458 6024 57 0073421S \$118.34 459 6024 57 0073421S \$118.34 469 6024 57 0073421S \$118.34 469 6024 59 0073600S \$118.34 469 6024 59 0073600S \$118.34 469 6024 59 007360S \$118.34 469 6024 69 007360S \$118.34						
426 6024 35 00734130S \$118.34 427 6024 36 00734131S \$118.34 428 6024 37 00734132S \$118.34 429 6024 38 00734133S \$118.34 430 6024 39 00734134S \$118.34 431 6024 40 00734135S \$118.34 432 6024 41 00734135S \$118.34 433 6024 42 00734137S \$118.34 434 6024 43 00734137S \$118.34 435 6024 44 00734201S \$118.34 436 6024 45 00734201S \$118.34 437 6024 46 00734201S \$118.34 438 6024 47 0073420S \$118.34 439 6024 48 0073420S \$118.34 440 6024 49 0073420S \$118.34 441 6024 49 0073420S \$118.34 442 6024 51 0073420S \$118.34 443 6024 52 0073420S \$118.34 444 6024 53 0073420S \$118.34 445 6024 51 0073420S \$118.34 446 6024 55 0073420S \$118.34 447 6024 56 0073420S \$118.34 448 6024 57 0073420S \$118.34 449 6024 58 0073420S \$118.34 446 6024 59 0073420S \$118.34 447 6024 59 0073420S \$118.34 448 6024 57 0073420S \$118.34 449 6024 58 0073420S \$118.34 449 6024 59 0073420S \$118.34 449 6024 59 0073420S \$118.34 446 6024 57 0073420S \$118.34 447 6024 58 0073420S \$118.34 448 6024 57 0073420S \$118.34 449 6024 58 0073421S \$118.34 449 6024 58 0073421S \$118.34 449 6024 56 0073421S \$118.34 449 6024 56 0073421S \$118.34 449 6024 57 0073421S \$118.34 449 6024 58 0073421S \$118.34 449 6024 69 0073600S \$118.34 450 6024 61 0073600S \$118.34 451 6024 61 0073600S \$118.34 452 6024 61 0073600S \$118.34 453 6024 67 0073600S \$118.34 454 6024 67 0073600S \$118.34 455 6024 61 0073600S \$118.34 456 6024 67 0073600S \$118.34 457 6024 68 0073600S \$118.34 458 6024 67 0073600S \$118.34 459 6024 68 0073600S \$118.34 459 6024 68 0073600S \$118.34 450 6024 70 0073600S \$118.34 460 6024 70 0073600S \$118.34 460 6024 70 0073600S \$118.34 460 6024 70 0073601S \$118.34 460 6024 70 0073600S \$118.34 460 6024 71 0073600S \$118.34 460 6024 72 0073601S \$118.34 460 6024 77 0073600S \$118.34 460 6024 77 0073601S \$118.34 460 6024 77 0073601S \$118.34 470 6024 80 0073601S \$118.34 471 6024 80 0073601S \$118.34 472 6024 81 0073600S \$118.34 473 6024 82 0073510S \$118.34 476						
427 6024 36 00734131S \$118.34 428 6024 37 00734132S \$118.34 429 6024 38 00734132S \$118.34 430 6024 39 00734134S \$118.34 431 60024 40 00734135S \$118.34 432 6024 41 00734135S \$118.34 433 60024 42 00734137S \$118.34 434 6024 43 00734138S \$118.34 435 6024 44 00734201S \$118.34 436 6024 44 00734201S \$118.34 437 6024 45 00734201S \$118.34 438 60024 47 00734201S \$118.34 439 6024 48 00734201S \$118.34 439 6024 48 0073420S \$118.34 430 6024 49 0073420S \$118.34 431 6024 50 0073420S \$118.34 432 6024 51 0073420S \$118.34 433 6024 48 0073420S \$118.34 434 6024 50 0073420S \$118.34 440 6024 51 0073420S \$118.34 441 6024 50 0073420S \$118.34 442 6024 51 0073420S \$118.34 443 6024 52 0073420S \$118.34 444 6024 53 0073421S \$118.34 445 6024 55 0073421S \$118.34 446 6024 55 0073421S \$118.34 447 6024 56 0073421S \$118.34 448 6024 57 0073421S \$118.34 449 6024 58 0073421S \$118.34 449 6024 56 0073421S \$118.34 449 6024 57 0073421S \$118.34 449 6024 58 0073421S \$118.34 449 6024 58 007360S \$118.34 455 6024 64 007360S \$118.34 456 6024 65 007360S \$118.34 457 6024 66 0073600S \$118.34 458 6024 67 0073600S \$118.34 459 6024 67 0073600S \$118.34 459 6024 67 0073600S \$118.34 450 6024 67 0073600S \$118.34 451 6024 68 0073600S \$118.34 452 6024 67 0073600S \$118.34 453 6024 67 0073600S \$118.34 454 6024 67 0073600S \$118.34 456 6024 67 0073600S \$118.34 457 6024 68 0073601S \$118.34 458 6024 67 0073600S \$118.34 459 6024 68 0073601S \$118.34 469 6024 69 0073601S \$118.34 460 6024 69 0073601S \$118.34 461 6024 69 0073601S \$118.34 462 6024 67 0073601S \$118.34 463 6024 67 0073601S \$118.34 464 6024 67 0073601S \$118.34 465 6024 67 0073601S \$118.34 466 6024 77 0073601S \$118.34 467 6024 88 0073601S \$118.34 468 6024 77 0073601S \$118.34 470 6024 89 0073601S \$118.34 471 6024 80 0073560S \$118.34 476 6024 81 0073560S \$118.34 477 6024 80 0073560S \$118.34					-	
428 6024 37 00734132S \$118.34 429 6024 38 00734133S \$118.34 431 6024 40 00734135S \$118.34 432 6024 41 00734135S \$118.34 433 6024 42 00734135S \$118.34 434 6024 43 00734135S \$118.34 435 6024 44 00734201S \$118.34 436 6024 44 00734201S \$118.34 437 6024 45 00734202S \$118.34 438 6024 47 0073420S \$118.34 439 6024 48 0073420S \$118.34 439 6024 48 0073420S \$118.34 440 6024 49 0073420S \$118.34 441 6024 50 0073420S \$118.34 442 6024 51 0073420S \$118.34 444 6024 52 0073420S \$118.34 445 6024 55 0073420S \$118.34 446 6024 50 0073420S \$118.34 447 6024 51 0073420S \$118.34 448 6024 51 0073420S \$118.34 449 6024 51 0073420S \$118.34 449 6024 51 0073420S \$118.34 441 6024 52 0073420S \$118.34 442 6024 51 0073420S \$118.34 443 6024 52 0073420S \$118.34 444 6024 53 0073421S \$118.34 445 6024 55 0073421S \$118.34 446 6024 55 0073421S \$118.34 447 6024 56 0073421S \$118.34 448 6024 57 0073421S \$118.34 449 6024 58 0073421S \$118.34 449 6024 58 0073421S \$118.34 450 6024 59 0073600S \$118.34 450 6024 59 0073600S \$118.34 450 6024 69 0073600S \$118.34 451 6024 61 0073600S \$118.34 455 6024 61 0073600S \$118.34 456 6024 62 0073600S \$118.34 457 6024 66 0073600S \$118.34 458 6024 67 0073600S \$118.34 459 6024 69 0073600S \$118.34 460 6024 70 0073600S \$118.34 461 6024 70 0073600S \$118.34 466 6024 72 0073601S \$118.34 467 6024 69 0073601S \$118.34 468 6024 77 0073601S \$118.34 469 6024 70 0073601S \$118.34 460 6024 70 0073601S \$118.34 460 6024 70 0073601S \$118.34 461 6024 70 0073601S \$118.34 466 6024 77 0073601S \$118.34 467 6024 78 0073601S \$118.34 468 6024 77 0073601S \$118.34 469 6024 79 0073601S \$118.34 469 6024 79 0073601S \$118.34 460 6024 79 0073601S \$118.34 461 6024 70 0073601S \$118.34 462 6024 71 0073601S \$118.34 463 6024 72 0073601S \$118.34 464 6024 73 0073601S \$118.34 465 6024 74 0073601S \$118.34 466 6024 75 0073601S \$118.34 467 6024 78 0073601S \$118.34 468 6024 77 0073601S \$118.34 469 6024 78 0073601S \$118.34 470 6024 80 0073601S \$118.34 471 6024 80 0073600S \$118.34 478 6024 81 0073660S \$118.34						
429 6024 38 00734133S \$118.34 430 6024 40 00734134S \$118.34 431 6024 40 00734135S \$118.34 432 6024 41 00734135S \$118.34 433 6024 42 00734137S \$118.34 433 6024 43 00734137S \$118.34 435 6024 44 00734201S \$118.34 435 6024 44 00734201S \$118.34 436 6024 45 00734202S \$118.34 436 6024 45 00734202S \$118.34 437 6024 46 0073420S \$118.34 438 6024 47 0073420S \$118.34 439 6024 48 0073420S \$118.34 440 6024 49 0073420S \$118.34 440 6024 49 0073420S \$118.34 441 6024 50 0073420S \$118.34 442 6024 51 0073420S \$118.34 444 6024 52 0073420S \$118.34 444 6024 52 0073420S \$118.34 447 6024 52 0073420S \$118.34 448 6024 53 0073421S \$118.34 448 6024 55 0073421S \$118.34 449 6024 56 0073421S \$118.34 449 6024 57 0073421S \$118.34 449 6024 57 0073421S \$118.34 449 6024 58 0073421S \$118.34 449 6024 58 0073421S \$118.34 449 6024 59 0073421S \$118.34 449 6024 59 0073600S \$118.34 455 6024 64 007360S \$118.34 455 6024 66 007360S \$118.34 455 6024 67 007360S \$118.34 455 6024 69 007360S \$118.34 455 6024 69 007360OS \$118.34 455 6024 69 007360S \$118.34 455 6024 69 007360S \$118.34 455 6024 69 007360S \$118.34 455 6024 66 007360S \$118.34 455 6024 67 007360S \$118.34 455 6024 68 007360S \$118.34 455 6024 69 007360S \$118.34 455 6024 68 007360S \$118.34 455 6024 69 007360S \$118.34 455 6024 69 007360S \$118.34 455 6024 71 007360S \$118.34 456 6024 71						
430 6024 39 00734134S \$118.34 431 6024 40 00734135S \$118.34 432 6024 41 00734135S \$118.34 433 6024 42 00734137S \$118.34 434 6024 43 00734138S \$118.34 435 6024 44 00734201S \$118.34 436 6024 44 00734201S \$118.34 437 6024 45 00734201S \$118.34 437 6024 46 00734201S \$118.34 437 6024 46 00734203S \$118.34 439 6024 47 00734203S \$118.34 440 6024 49 0073420S \$118.34 441 6024 49 0073420S \$118.34 441 6024 50 0073420S \$118.34 442 6024 51 0073420S \$118.34 444 6024 53 0073420S \$118.34 448 6024 55 0073421S \$118.34 448 6024 55 0073421S \$118.34 448 6024 55 0073421S \$118.34 449 6024 56 0073421S \$118.34 449 6024 56 0073421S \$118.34 449 6024 56 0073421S \$118.34 449 6024 57 0073421S \$118.34 449 6024 58 0073421S \$118.34 455 6024 61 0073600S \$118.34 455 6024 62 0073600S \$118.34 455 6024 63 007360S \$118.34 455 6024 66 007360S \$118.34 455 6024 67 007360S \$118.34 455 6024 61 0073600S \$118.34 455 6024 62 0073600S \$118.34 455 6024 63 007360S \$118.34 455 6024 66 007360S \$118.34 455 6024 67 007360S \$118.34 455 6024 68 00						
431 6024 40 00734136S \$118.34 432 6024 41 00734136S \$118.34 433 6024 41 00734136S \$118.34 433 6024 42 00734137S \$118.34 434 6024 43 00734138S \$118.34 435 6024 44 00734201S \$118.34 436 6024 45 00734202S \$118.34 437 6024 46 00734202S \$118.34 438 6024 47 00734203S \$118.34 439 6024 48 00734205S \$118.34 440 6024 49 00734205S \$118.34 441 6024 50 00734205S \$118.34 441 6024 50 00734205S \$118.34 442 6024 51 00734205S \$118.34 444 6024 50 00734205S \$118.34 444 6024 50 00734205S \$118.34 445 6024 51 00734205S \$118.34 446 6024 52 00734205S \$118.34 447 6024 50 00734205S \$118.34 448 6024 55 00734205S \$118.34 448 6024 55 00734205S \$118.34 448 6024 55 0073421S \$118.34 448 6024 57 0073421S \$118.34 449 6024 58 0073421S \$118.34 449 6024 58 0073421S \$118.34 449 6024 58 0073421S \$118.34 450 6024 58 0073421S \$118.34 450 6024 69 00736001S \$118.34 455 6024 61 00736001S \$118.34 455 6024 61 00736001S \$118.34 455 6024 62 00736001S \$118.34 455 6024 66 00736001S \$118.34 455 6024 67 0073600S \$118.34 455 6024 77 0073600S \$118.34 470 6024 80 0073600S \$118.34						
432 6024 41 00734136S \$118.34 433 6024 42 00734137S \$118.34 434 6024 43 00734138S \$118.34 435 6024 44 00734201S \$118.34 436 6024 45 00734202S \$118.34 437 6024 46 00734203S \$118.34 438 6024 47 00734204S \$118.34 439 6024 48 00734205S \$118.34 440 6024 49 00734206S \$118.34 441 6024 50 00734208S \$118.34 442 6024 51 00734208S \$118.34 443 6024 51 00734208S \$118.34 444 6024 51 00734208S \$118.34 445 6024 51 00734208S \$118.34 446 6024 53 0073420S \$118.34 447 6024 56 0073421S \$118.34 448 6024 57 0073421S \$118.34 449 6024 58 0073421S \$118.34 447 6024 56 0073421S \$118.34 448 6024 57 0073421S \$118.34 449 6024 58 0073421S \$118.34 450 6024 59 0073600S \$118.34 451 6024 60 0073600S \$118.34 452 6024 61 007360S \$118.34 453 6024 62 0073600S \$118.34 454 6024 63 007360S \$118.34 455 6024 61 0073600S \$118.34 456 6024 63 0073600S \$118.34 457 6024 66 0073600S \$118.34 458 6024 67 0073600S \$118.34 459 6024 68 0073600S \$118.34 450 6024 69 0073600S \$118.34 451 6024 60 0073600S \$118.34 452 6024 61 0073600S \$118.34 453 6024 62 0073600S \$118.34 454 6024 63 0073600S \$118.34 455 6024 64 0073600S \$118.34 456 6024 67 0073600S \$118.34 457 6024 68 0073601S \$118.34 460 6024 70 0073600S \$118.34 461 6024 70 0073601S \$118.34 466 6024 73 0073601S \$118.34 467 6024 70 0073601S \$118.34 468 6024 71 0073601S \$118.34 469 6024 72 0073601S \$118.34 460 6024 73 0073601S \$118.34 461 6024 70 0073601S \$118.34 466 6024 73 0073601S \$118.34 467 6024 70 0073601S \$118.34 468 6024 77 0073601S \$118.34 469 6024 78 0073601S \$118.34 469 6024 78 0073601S \$118.34 469 6024 78 0073601S \$118.34 470 6024 80 0073610S \$118.34 471 6024 80 0073610S \$118.34 472 6024 81 0073601S \$118.34 473 6024 81 0073510S \$118.34 474 6024 83 0073510S \$118.34 475 6024 86 0073510S \$118.34 476 6024 87 0073601S \$118.34 477 6024 80 0073601S \$118.34 478 6024 81 0073560S \$118.34 477 6024 86 0073560S \$118.34 478 6024 87 0073600S \$118.34					=	
433 6024 42 00734137S \$118.34 434 6024 43 00734138S \$118.34 435 6024 44 00734201S \$118.34 436 6024 45 00734202S \$118.34 437 6024 46 00734202S \$118.34 438 6024 47 00734204S \$118.34 439 6024 48 00734205S \$118.34 440 6024 49 00734205S \$118.34 441 6024 50 00734205S \$118.34 442 6024 51 00734208S \$118.34 443 6024 52 00734208S \$118.34 444 6024 53 00734210S \$118.34 445 6024 52 00734209S \$118.34 446 6024 53 00734210S \$118.34 447 6024 55 00734211S \$118.34 448 6024 55 00734212S \$118.34 449 6024 55 00734212S \$118.34 447 6024 56 00734212S \$118.34 448 6024 57 00734214S \$118.34 449 6024 58 00734212S \$118.34 450 6024 59 00736001S \$118.34 451 6024 60 00736001S \$118.34 455 6024 61 00736001S \$118.34 456 6024 62 00736001S \$118.34 457 6024 63 00736001S \$118.34 458 6024 67 00736001S \$118.34 459 6024 68 00736001S \$118.34 451 6024 69 00736001S \$118.34 453 6024 62 00736001S \$118.34 454 6024 63 00736001S \$118.34 455 6024 66 00736002S \$118.34 456 6024 67 00736001S \$118.34 457 6024 68 0073601S \$118.34 458 6024 67 00736001S \$118.34 469 6024 67 00736001S \$118.34 460 6024 67 00736001S \$118.34 461 6024 70 0073601S \$118.34 466 6024 71 0073601S \$118.34 467 6024 72 0073601S \$118.34 468 6024 77 0073601S \$118.34 469 6024 79 0073601S \$118.34 460 6024 79 0073601S \$118.34 461 6024 70 0073601S \$118.34 462 6024 71 0073601S \$118.34 463 6024 72 0073601S \$118.34 464 6024 73 0073601S \$118.34 465 6024 74 0073601S \$118.34 466 6024 75 0073601S \$118.34 467 6024 80 0073510S \$118.34 468 6024 77 0073601S \$118.34 469 6024 78 0073601S \$118.34 470 6024 80 0073510S \$118.34 471 6024 80 0073510S \$118.34 472 6024 81 0073560S \$118.34 473 6024 85 0073560S \$118.34 474 6024 83 0073510S \$118.34 475 6024 86 0073560S \$118.34 476 6024 85 0073560S \$118.34 477 6024 86 0073560S \$118.34 478 6024 87 0073660S \$118.34						
434 6024 43 00734138S \$118.34 435 6024 44 00734201S \$118.34 436 6024 45 00734202S \$118.34 437 6024 46 00734203S \$118.34 438 6024 47 00734204S \$118.34 439 6024 48 00734205S \$118.34 440 6024 49 00734206S \$118.34 441 6024 50 00734208S \$118.34 442 6024 51 00734208S \$118.34 443 6024 52 00734208S \$118.34 444 6024 52 00734208S \$118.34 445 6024 51 00734208S \$118.34 446 6024 55 0073421S \$118.34 447 6024 56 0073421S \$118.34 448 6024 57 0073421S \$118.34 449 6024 58 0073421S \$118.34 449 6024 57 0073421S \$118.34 449 6024 57 0073421S \$118.34 449 6024 57 0073421S \$118.34 450 6024 59 00736001S \$118.34 451 6024 60 00736002S \$118.34 455 6024 61 0073600S \$118.34 456 6024 62 00736001S \$118.34 457 6024 63 0073600S \$118.34 458 6024 62 0073600S \$118.34 459 6024 63 0073600S \$118.34 450 6024 62 0073600S \$118.34 451 6024 63 0073600S \$118.34 452 6024 61 0073600S \$118.34 455 6024 62 0073600S \$118.34 456 6024 63 0073600S \$118.34 457 6024 66 0073600S \$118.34 458 6024 67 0073601S \$118.34 469 6024 70 0073600S \$118.34 460 6024 70 0073601S \$118.34 460 6024 70 0073601S \$118.34 461 6024 70 0073601S \$118.34 462 6024 71 0073601S \$118.34 463 6024 72 0073601S \$118.34 464 6024 73 0073601S \$118.34 465 6024 70 0073601S \$118.34 466 6024 77 0073601S \$118.34 467 6024 70 0073601S \$118.34 468 6024 72 0073601S \$118.34 469 6024 75 0073601S \$118.34 460 6024 70 0073601S \$118.34 461 6024 70 0073601S \$118.34 462 6024 72 0073601S \$118.34 463 6024 72 0073601S \$118.34 464 6024 73 0073601S \$118.34 465 6024 74 0073601S \$118.34 466 6024 75 0073601S \$118.34 467 6024 80 0073510S \$118.34 468 6024 77 0073601S \$118.34 469 6024 75 0073601S \$118.34 469 6024 75 0073601S \$118.34 460 6024 76 0073601S \$118.34 461 6024 70 0073601S \$118.34 462 6024 75 0073601S \$118.34 463 6024 72 0073601S \$118.34 464 6024 73 0073601S \$118.34 465 6024 76 0073601S \$118.34 466 6024 77 0073601S \$118.34 467 6024 80 0073510S \$118.34 477 6024 80 0073510S \$118.34 477 6024 80 00735604S \$118.34 477 6024 86 00735603S \$118.34 477 6024 86 00735603S \$118.34					* · · · · · · · · · · · · · · · · · · ·	
435 6024 44 007342018 \$118.34 436 6024 45 00734202S \$118.34 437 6024 46 00734203S \$118.34 438 6024 47 00734204S \$118.34 439 6024 49 00734206S \$118.34 440 6024 49 00734206S \$118.34 441 6024 50 00734206S \$118.34 442 6024 51 00734208S \$118.34 443 6024 52 00734209S \$118.34 444 6024 53 0073420SS \$118.34 445 6024 54 0073421S \$118.34 446 6024 55 0073421S \$118.34 447 6024 56 0073421S \$118.34 448 6024 57 0073421S \$118.34 449 6024 58 0073421S \$118.34 449 6024 57 0073421S \$118.34 449 6024 57 0073421S \$118.34 449 6024 57 0073421S \$118.34 450 6024 59 00736001S \$118.34 451 6024 60 00736002S \$118.34 455 6024 61 00736008S \$118.34 456 6024 62 00736001S \$118.34 457 6024 63 00736008S \$118.34 458 6024 67 00736008S \$118.34 459 6024 68 00736008S \$118.34 456 6024 67 00736008S \$118.34 457 6024 68 00736008S \$118.34 458 6024 67 00736008S \$118.34 459 6024 67 00736008S \$118.34 460 6024 70 00736008S \$118.34 461 6024 70 0073601S \$118.34 462 6024 71 00736008S \$118.34 463 6024 72 0073601S \$118.34 464 6024 70 0073601S \$118.34 465 6024 70 0073601S \$118.34 466 6024 70 0073601S \$118.34 467 6024 70 0073601S \$118.34 468 6024 77 0073601S \$118.34 469 6024 79 0073601S \$118.34 469 6024 79 0073601S \$118.34 460 6024 70 0073601S \$118.34 461 6024 70 0073601S \$118.34 462 6024 77 0073601S \$118.34 463 6024 72 0073601S \$118.34 464 6024 73 0073601S \$118.34 465 6024 79 0073601S \$118.34 466 6024 79 0073601S \$118.34 467 6024 80 0073601S \$118.34 468 6024 77 0073601S \$118.34 469 6024 79 0073601S \$118.34 469 6024 79 0073601S \$118.34 469 6024 79 0073601S \$118.34 460 6024 79 0073601S \$118.34 461 6024 70 0073601S \$118.34 462 6024 75 0073601S \$118.34 463 6024 77 0073601S \$118.34 464 6024 78 0073601S \$118.34 465 6024 78 0073601S \$118.34 467 6024 80 0073510S \$118.34 470 6024 80 0073510S \$118.34 471 6024 80 00735602S \$118.34 472 6024 81 00735602S \$118.34 473 6024 86 00735603S \$118.34 474 6024 80 00735603S \$118.34 475 6024 86 00735603S \$118.34 476 6024 86 00735603S \$118.34						
436 6024 45 00734202S \$118.34 437 6024 46 00734203S \$118.34 438 6024 47 00734204S \$118.34 439 6024 48 00734205S \$118.34 440 6024 49 00734206S \$118.34 441 6024 50 00734205S \$118.34 442 6024 51 00734209S \$118.34 443 6024 52 00734209S \$118.34 444 6024 53 00734210S \$118.34 445 6024 54 0073421S \$118.34 446 6024 55 0073421S \$118.34 447 6024 56 0073421S \$118.34 448 6024 57 0073421S \$118.34 449 6024 58 0073421S \$118.34 449 6024 57 0073421S \$118.34 448 6024 57 0073421S \$118.34 449 6024 58 0073421S \$118.34 449 6024 57 0073421S \$118.34 449 6024 58 0073421S \$118.34 455 6024 58 0073421S \$118.34 455 6024 59 00736001S \$118.34 455 6024 61 00736002S \$118.34 455 6024 61 00736002S \$118.34 455 6024 62 00736004S \$118.34 455 6024 62 00736005S \$118.34 456 6024 63 00736005S \$118.34 456 6024 63 00736005S \$118.34 456 6024 64 00736005S \$118.34 456 6024 66 00736005S \$118.34 456 6024 67 00736005S \$118.34 457 6024 68 0073601S \$118.34 460 6024 70 00736005S \$118.34 460 6024 70 00736005S \$118.34 460 6024 70 0073601S \$118.34 461 6024 70 0073601S \$118.34 462 6024 71 0073601S \$118.34 463 6024 72 0073601S \$118.34 466 6024 74 0073601S \$118.34 466 6024 77 0073601S \$118.34 467 6024 79 0073601S \$118.34 468 6024 77 0073601S \$118.34 469 6024 79 0073601S \$118.34 469 6024 80 0073501S \$118.34 477 6024 80 0073500S \$118.34 477 6024 80 0073560S \$118.34 477 6024 80 0073560S \$118.34 477 6024 86 0073560S \$118.34 477 6024 86 0073560						
437         6024         46         00734203S         \$118.34           438         6024         47         00734204S         \$118.34           439         6024         48         00734205S         \$118.34           440         6024         49         00734206S         \$118.34           441         6024         50         00734207S         \$118.34           442         6024         51         00734208S         \$118.34           443         6024         52         00734209S         \$118.34           444         6024         53         00734210S         \$118.34           444         6024         53         00734210S         \$118.34           445         6024         54         00734210S         \$118.34           446         6024         55         00734213S         \$118.34           447         6024         56         00734213S         \$118.34           448         6024         57         00734214S         \$118.34           449         6024         58         00734215S         \$118.34           450         6024         59         00736001S         \$118.34           451						
438 6024 47 00734204S \$118.34 439 6024 48 00734205S \$118.34 440 6024 49 00734206S \$118.34 441 6024 50 00734208S \$118.34 442 6024 51 00734208S \$118.34 443 6024 52 00734208S \$118.34 444 6024 53 00734210S \$118.34 445 6024 54 00734211S \$118.34 446 6024 55 00734212S \$118.34 447 6024 56 00734212S \$118.34 448 6024 57 00734214S \$118.34 449 6024 58 00734214S \$118.34 449 6024 58 00734214S \$118.34 449 6024 58 00734214S \$118.34 450 6024 59 00736001S \$118.34 451 6024 60 00736001S \$118.34 452 6024 61 00736003S \$118.34 453 6024 62 00736004S \$118.34 454 6024 63 00736005S \$118.34 455 6024 64 00736005S \$118.34 456 6024 65 00736005S \$118.34 457 6024 66 00736005S \$118.34 458 6024 67 00736005S \$118.34 459 6024 68 00736005S \$118.34 459 6024 69 00736007S \$118.34 459 6024 66 00736008S \$118.34 459 6024 67 00736007S \$118.34 460 6024 67 00736008S \$118.34 460 6024 69 0073601S \$118.34 460 6024 69 0073601S \$118.34 461 6024 70 0073601S \$118.34 462 6024 71 0073601S \$118.34 463 6024 72 0073601S \$118.34 464 6024 73 0073601S \$118.34 465 6024 74 0073601S \$118.34 466 6024 77 0073601S \$118.34 467 6024 79 0073601S \$118.34 468 6024 77 0073601S \$118.34 469 6024 78 0073601S \$118.34 469 6024 79 0073601S \$118.34 470 6024 80 0073501S \$118.34 471 6024 80 0073501S \$118.34 472 6024 81 0073500S \$118.34 473 6024 82 0073510S \$118.34 474 6024 83 0073560S \$118.34 475 6024 85 0073560S \$118.34 476 6024 85 0073560S \$118.34 477 6024 86 0073560S \$118.34 478 6024 87 0073560S \$118.34						
439 6024 48 00734205S \$118.34 440 6024 50 00734207S \$118.34 441 6024 50 00734207S \$118.34 442 6024 51 00734208S \$118.34 443 6024 52 00734209S \$118.34 444 6024 53 0073421DS \$118.34 445 6024 55 0073421DS \$118.34 446 6024 55 0073421DS \$118.34 447 6024 56 0073421S \$118.34 448 6024 57 0073421S \$118.34 449 6024 57 0073421S \$118.34 449 6024 59 0073421S \$118.34 449 6024 59 0073421S \$118.34 450 6024 59 00736001S \$118.34 451 6024 60 00736002S \$118.34 452 6024 61 00736002S \$118.34 453 6024 62 0073600S \$118.34 454 6024 63 0073600S \$118.34 455 6024 64 0073600S \$118.34 455 6024 66 0073600S \$118.34 456 6024 67 0073600S \$118.34 457 6024 66 0073600S \$118.34 458 6024 67 0073600S \$118.34 459 6024 66 0073600S \$118.34 456 6024 67 0073600S \$118.34 457 6024 66 0073600S \$118.34 458 6024 70 0073600S \$118.34 459 6024 67 0073600S \$118.34 459 6024 67 0073600S \$118.34 460 6024 70 0073601S \$118.34 461 6024 70 0073601S \$118.34 462 6024 71 0073601S \$118.34 463 6024 72 0073601S \$118.34 464 6024 77 0073601S \$118.34 465 6024 77 0073601S \$118.34 466 6024 77 0073601S \$118.34 467 6024 78 0073601S \$118.34 468 6024 77 0073601S \$118.34 469 6024 78 0073601S \$118.34 469 6024 78 0073601S \$118.34 470 6024 80 00735601S \$118.34 471 6024 81 00735601S \$118.34 472 6024 81 00735602S \$118.34 473 6024 82 00735601S \$118.34 474 6024 83 00735601S \$118.34 475 6024 84 00735601S \$118.34 476 6024 87 00735601S \$118.34 477 6024 88 00735601S \$118.34 477 6024 89 00735601S \$118.34 477 6024 81 00735601S \$118.34 477 6024 81 00735601S \$118.34 477 6024 82 00735601S \$118.34 477 6024 81 00735601S \$118.34 477 6024 86 00735601S \$118.34 477 6024 87 00735601S \$118.34 477 6024 87 00735601S \$118.34						
440         6024         49         00734206S         \$118.34           441         6024         50         00734207S         \$118.34           442         6024         51         00734208S         \$118.34           443         6024         52         00734208S         \$118.34           444         6024         53         00734210S         \$118.34           445         6024         54         00734211S         \$118.34           446         6024         55         00734212S         \$118.34           447         6024         56         00734213S         \$118.34           447         6024         56         00734214S         \$118.34           449         6024         58         00734214S         \$118.34           450         6024         58         00734215S         \$118.34           451         6024         59         00736001S         \$118.34           451         6024         60         00736002S         \$118.34           452         6024         61         00736003S         \$118.34           453         6024         62         00736004S         \$118.34           455						
441 6024 50 00734207S \$118.34 442 6024 51 00734208S \$118.34 443 6024 52 00734209S \$118.34 444 6024 53 00734210S \$118.34 445 6024 54 00734211S \$118.34 446 6024 55 00734212S \$118.34 447 6024 56 00734212S \$118.34 448 6024 57 00734212S \$118.34 449 6024 58 00734215S \$118.34 449 6024 58 00734215S \$118.34 450 6024 60 00736001S \$118.34 451 6024 61 00736001S \$118.34 452 6024 61 00736003S \$118.34 453 6024 62 00736004S \$118.34 455 6024 63 00736005S \$118.34 455 6024 63 00736005S \$118.34 455 6024 64 00736008S \$118.34 455 6024 64 00736008S \$118.34 455 6024 64 00736005S \$118.34 455 6024 64 00736005S \$118.34 456 6024 67 00736001S \$118.34 456 6024 67 00736005S \$118.34 456 6024 67 00736005S \$118.34 457 6024 66 00736005S \$118.34 458 6024 67 00736005S \$118.34 460 6024 70 0073601S \$118.34 460 6024 71 0073601S \$118.34 460 6024 72 0073601S \$118.34 460 6024 73 0073601S \$118.34 460 6024 74 0073601S \$118.34 460 6024 75 0073601S \$118.34 460 6024 76 0073601S \$118.34 460 6024 77 0073601S \$118.34 460 6024 78 0073601S \$118.34 460 6024 79 0073601S \$118.34 460 6024 78 0073601S \$118.34 470 6024 81 00735601S \$118.34 471 6024 82 00735601S \$118.34 471 6024 88 00735602S \$118.34 471 6024 87 00735604S \$118.34						
443 6024 52 00734209S \$118.34 444 6024 53 00734210S \$118.34 445 6024 54 00734211S \$118.34 446 6024 55 00734212S \$118.34 447 6024 56 00734213S \$118.34 448 6024 57 00734214S \$118.34 449 6024 58 00734214S \$118.34 449 6024 59 00736001S \$118.34 450 6024 60 00736001S \$118.34 451 6024 60 00736002S \$118.34 452 6024 61 00736003S \$118.34 453 6024 62 00736004S \$118.34 455 6024 63 00736005S \$118.34 456 6024 64 00736005S \$118.34 457 6024 66 00736008S \$118.34 458 6024 67 00736008S \$118.34 459 6024 68 00736008S \$118.34 459 6024 68 0073600S \$118.34 460 6024 68 0073601S \$118.34 460 6024 70 0073601S \$118.34 461 6024 70 0073601S \$118.34 461 6024 70 0073601S \$118.34 462 6024 71 0073601S \$118.34 463 6024 72 0073601S \$118.34 464 6024 73 0073601S \$118.34 465 6024 74 0073601S \$118.34 466 6024 75 0073601S \$118.34 467 6024 76 0073601S \$118.34 468 6024 77 0073601S \$118.34 469 6024 77 0073601S \$118.34 469 6024 78 0073601S \$118.34 469 6024 79 0073601S \$118.34 469 6024 77 0073601S \$118.34 469 6024 78 0073601S \$118.34 469 6024 79 0073601S \$118.34 469 6024 79 0073601S \$118.34 469 6024 79 0073601S \$118.34 470 6024 78 0073601S \$118.34 470 6024 78 0073601S \$118.34 471 6024 80 0073510S \$118.34 472 6024 81 0073510S \$118.34 473 6024 82 0073510S \$118.34 474 6024 83 0073510S \$118.34 475 6024 84 00735601S \$118.34 476 6024 87 00735601S \$118.34 477 6024 86 00735601S \$118.34 477 6024 86 00735601S \$118.34 477 6024 87 00735601S \$118.34 477 6024 88 00735601S \$118.34 477 6024 89 00735601S \$118.34 478 6024 87 00735601S \$118.34	441	6024	50	00734207S	\$118.34	
444         6024         53         00734210S         \$118.34           445         6024         54         00734211S         \$118.34           446         6024         55         00734212S         \$118.34           447         6024         56         00734213S         \$118.34           448         6024         57         00734214S         \$118.34           449         6024         58         00734214S         \$118.34           450         6024         59         00736001S         \$118.34           451         6024         60         00736002S         \$118.34           451         6024         61         00736003S         \$118.34           452         6024         61         00736004S         \$118.34           453         6024         62         00736004S         \$118.34           454         6024         63         00736004S         \$118.34           455         6024         64         00736006S         \$118.34           456         6024         65         00736007S         \$118.34           457         6024         66         00736008S         \$118.34           458	442	6024	51	00734208S	\$118.34	
445         6024         54         00734211S         \$118.34           446         6024         55         00734212S         \$118.34           447         6024         56         00734213S         \$118.34           448         6024         57         00734214S         \$118.34           449         6024         58         00734215S         \$118.34           450         6024         59         00736001S         \$118.34           451         6024         60         00736002S         \$118.34           451         6024         61         00736003S         \$118.34           452         6024         61         00736003S         \$118.34           453         6024         62         00736004S         \$118.34           454         6024         63         00736004S         \$118.34           455         6024         64         00736006S         \$118.34           456         6024         65         00736007S         \$118.34           457         6024         66         00736008S         \$118.34           458         6024         67         00736019S         \$118.34           459	443	6024		00734209S		
446         6024         55         00734212S         \$118.34           447         6024         56         00734213S         \$118.34           448         6024         57         00734214S         \$118.34           449         6024         58         00734215S         \$118.34           450         6024         59         00736001S         \$118.34           451         6024         60         00736002S         \$118.34           451         6024         61         00736003S         \$118.34           453         6024         62         00736004S         \$118.34           454         6024         63         00736005S         \$118.34           455         6024         64         00736005S         \$118.34           455         6024         63         00736005S         \$118.34           455         6024         64         00736007S         \$118.34           457         6024         66         00736008S         \$118.34           458         6024         67         00736008S         \$118.34           459         6024         68         00736018S         \$118.34           461						
447         6024         56         00734213S         \$118.34           448         6024         57         00734214S         \$118.34           449         6024         58         00734215S         \$118.34           450         6024         59         00736001S         \$118.34           451         6024         60         00736002S         \$118.34           452         6024         61         00736003S         \$118.34           453         6024         62         00736004S         \$118.34           454         6024         63         00736005S         \$118.34           455         6024         64         00736006S         \$118.34           456         6024         65         00736008S         \$118.34           457         6024         66         00736008S         \$118.34           458         6024         67         00736008S         \$118.34           459         6024         68         00736018S         \$118.34           461         6024         69         00736018S         \$118.34           461         6024         70         00736012S         \$118.34           462						
448         6024         57         00734214S         \$118.34           449         6024         58         00734215S         \$118.34           450         6024         59         00736001S         \$118.34           451         6024         60         00736002S         \$118.34           452         6024         61         00736003S         \$118.34           453         6024         62         00736004S         \$118.34           454         6024         63         00736004S         \$118.34           455         6024         64         00736006S         \$118.34           456         6024         65         00736007S         \$118.34           457         6024         66         00736008S         \$118.34           457         6024         67         00736008S         \$118.34           458         6024         67         00736008S         \$118.34           459         6024         68         00736018S         \$118.34           461         6024         69         00736010S         \$118.34           461         6024         70         00736012S         \$118.34           462						
449         6024         58         00734215S         \$118.34           450         6024         59         00736001S         \$118.34           451         6024         60         00736002S         \$118.34           452         6024         61         00736003S         \$118.34           453         6024         62         00736004S         \$118.34           454         6024         63         00736005S         \$118.34           455         6024         64         00736006S         \$118.34           456         6024         65         00736007S         \$118.34           457         6024         66         00736008S         \$118.34           458         6024         67         00736009S         \$118.34           459         6024         68         0073601S         \$118.34           460         6024         69         0073601S         \$118.34           461         6024         70         0073601S         \$118.34           462         6024         71         0073601S         \$118.34           463         6024         72         0073601S         \$118.34           464         <						
450         6024         59         00736001S         \$118.34           451         6024         60         00736002S         \$118.34           452         6024         61         00736003S         \$118.34           453         6024         62         00736004S         \$118.34           454         6024         63         00736005S         \$118.34           455         6024         64         00736007S         \$118.34           456         6024         65         00736007S         \$118.34           457         6024         66         00736008S         \$118.34           458         6024         67         00736008S         \$118.34           459         6024         68         00736010S         \$118.34           459         6024         68         0073601S         \$118.34           460         6024         69         0073601S         \$118.34           461         6024         70         0073601S         \$118.34           462         6024         71         0073601S         \$118.34           463         6024         72         0073601S         \$118.34           464         <						
451         6024         60         00736002S         \$118.34           452         6024         61         00736003S         \$118.34           453         6024         62         00736004S         \$118.34           454         6024         63         00736005S         \$118.34           455         6024         64         00736006S         \$118.34           456         6024         65         00736007S         \$118.34           457         6024         66         00736008S         \$118.34           458         6024         67         00736008S         \$118.34           459         6024         68         00736010S         \$118.34           460         6024         69         00736010S         \$118.34           461         6024         70         00736012S         \$118.34           461         6024         70         00736012S         \$118.34           462         6024         71         00736013S         \$118.34           463         6024         72         00736014S         \$118.34           464         6024         73         00736015S         \$118.34           465						
452         6024         61         00736003S         \$118.34           453         6024         62         00736004S         \$118.34           454         6024         63         00736005S         \$118.34           455         6024         64         00736006S         \$118.34           456         6024         65         00736007S         \$118.34           457         6024         66         00736008S         \$118.34           458         6024         67         00736009S         \$118.34           459         6024         68         00736010S         \$118.34           460         6024         69         00736011S         \$118.34           461         6024         70         00736012S         \$118.34           461         6024         71         00736012S         \$118.34           462         6024         71         00736012S         \$118.34           463         6024         72         00736014S         \$118.34           464         6024         73         00736015S         \$118.34           465         6024         74         00736016S         \$118.34           466						
453         6024         62         00736004S         \$118.34           454         6024         63         00736005S         \$118.34           455         6024         64         00736006S         \$118.34           456         6024         65         00736007S         \$118.34           457         6024         66         00736008S         \$118.34           458         6024         67         00736009S         \$118.34           459         6024         68         00736010S         \$118.34           460         6024         69         00736011S         \$118.34           461         6024         70         00736012S         \$118.34           462         6024         71         00736013S         \$118.34           463         6024         72         00736014S         \$118.34           464         6024         73         00736014S         \$118.34           465         6024         74         00736016S         \$118.34           466         6024         75         00736017S         \$118.34           467         6024         76         00736018S         \$118.34           468						
454       6024       63       00736005S       \$118.34         455       6024       64       00736006S       \$118.34         456       6024       65       00736007S       \$118.34         457       6024       66       00736009S       \$118.34         458       6024       67       00736019S       \$118.34         459       6024       68       00736010S       \$118.34         460       6024       69       00736011S       \$118.34         461       6024       70       00736012S       \$118.34         462       6024       71       00736012S       \$118.34         463       6024       72       00736014S       \$118.34         464       6024       73       00736015S       \$118.34         465       6024       74       00736016S       \$118.34         466       6024       75       00736018S       \$118.34         467       6024       76       00736018S       \$118.34         469       6024       77       00736019S       \$118.34         470       6024       78       00735102S       \$118.34         471       6024						
455         6024         64         00736006S         \$118.34           456         6024         65         00736007S         \$118.34           457         6024         66         00736008S         \$118.34           458         6024         67         00736009S         \$118.34           459         6024         68         00736010S         \$118.34           460         6024         69         00736011S         \$118.34           461         6024         70         00736012S         \$118.34           462         6024         71         00736014S         \$118.34           463         6024         72         00736014S         \$118.34           464         6024         73         00736015S         \$118.34           465         6024         74         00736016S         \$118.34           466         6024         75         00736017S         \$118.34           467         6024         76         00736018S         \$118.34           468         6024         77         00736019S         \$118.34           470         6024         78         00736020S         \$118.34           471					•	
456       6024       65       00736007S       \$118.34         457       6024       66       00736008S       \$118.34         458       6024       67       00736009S       \$118.34         459       6024       68       00736010S       \$118.34         460       6024       69       00736011S       \$118.34         461       6024       70       00736012S       \$118.34         462       6024       71       00736013S       \$118.34         463       6024       72       00736014S       \$118.34         464       6024       73       00736015S       \$118.34         465       6024       74       00736016S       \$118.34         466       6024       75       00736017S       \$118.34         467       6024       76       00736018S       \$118.34         469       6024       77       00736019S       \$118.34         470       6024       78       00736020S       \$118.34         471       6024       80       00735102S       \$118.34         472       6024       81       00735102S       \$118.34         473       6024						
457         6024         66         00736008S         \$118.34           458         6024         67         00736009S         \$118.34           459         6024         68         00736010S         \$118.34           460         6024         69         00736011S         \$118.34           461         6024         70         00736012S         \$118.34           462         6024         71         00736013S         \$118.34           463         6024         72         00736014S         \$118.34           464         6024         73         00736015S         \$118.34           465         6024         74         00736016S         \$118.34           466         6024         75         00736017S         \$118.34           467         6024         76         00736018S         \$118.34           468         6024         77         00736019S         \$118.34           469         6024         78         00736019S         \$118.34           470         6024         79         00735101S         \$118.34           471         6024         80         00735102S         \$118.34           472						
458         6024         67         00736009S         \$118.34           459         6024         68         00736010S         \$118.34           460         6024         69         00736011S         \$118.34           461         6024         70         00736012S         \$118.34           462         6024         71         00736013S         \$118.34           463         6024         72         00736014S         \$118.34           464         6024         73         00736015S         \$118.34           465         6024         74         00736016S         \$118.34           466         6024         75         00736017S         \$118.34           467         6024         76         00736018S         \$118.34           468         6024         77         00736019S         \$118.34           469         6024         78         00736020S         \$118.34           470         6024         79         00735101S         \$118.34           471         6024         80         00735102S         \$118.34           472         6024         81         00735103S         \$118.34           473						
459       6024       68       00736010S       \$118.34         460       6024       69       00736011S       \$118.34         461       6024       70       00736012S       \$118.34         462       6024       71       00736013S       \$118.34         463       6024       72       00736014S       \$118.34         464       6024       73       00736015S       \$118.34         465       6024       74       00736016S       \$118.34         466       6024       75       00736017S       \$118.34         467       6024       76       00736018S       \$118.34         468       6024       77       00736019S       \$118.34         469       6024       78       00736020S       \$118.34         470       6024       79       00735101S       \$118.34         471       6024       80       00735102S       \$118.34         472       6024       81       00735103S       \$118.34         473       6024       82       00735104S       \$118.34         474       6024       83       00735602S       \$118.34         475       6024						
460       6024       69       00736011S       \$118.34         461       6024       70       00736012S       \$118.34         462       6024       71       00736013S       \$118.34         463       6024       72       00736014S       \$118.34         464       6024       73       00736015S       \$118.34         465       6024       74       00736016S       \$118.34         466       6024       75       00736017S       \$118.34         467       6024       76       00736018S       \$118.34         468       6024       77       00736019S       \$118.34         469       6024       78       00736020S       \$118.34         470       6024       79       00735101S       \$118.34         471       6024       80       00735102S       \$118.34         472       6024       81       00735103S       \$118.34         473       6024       82       00735104S       \$118.34         474       6024       83       00735105S       \$118.34         475       6024       84       00735601S       \$118.34         476       6024						
462       6024       71       00736013S       \$118.34         463       6024       72       00736014S       \$118.34         464       6024       73       00736015S       \$118.34         465       6024       74       00736016S       \$118.34         466       6024       75       00736017S       \$118.34         467       6024       76       00736018S       \$118.34         468       6024       77       00736019S       \$118.34         469       6024       78       00736020S       \$118.34         470       6024       79       00735101S       \$118.34         471       6024       80       00735102S       \$118.34         472       6024       81       00735103S       \$118.34         473       6024       82       00735104S       \$118.34         474       6024       83       00735105S       \$118.34         475       6024       84       00735601S       \$118.34         476       6024       85       00735602S       \$118.34         477       6024       86       00735603S       \$118.34         478       6024				00736011S		
463       6024       72       00736014S       \$118.34         464       6024       73       00736015S       \$118.34         465       6024       74       00736016S       \$118.34         466       6024       75       00736017S       \$118.34         467       6024       76       00736018S       \$118.34         468       6024       77       00736019S       \$118.34         469       6024       78       00736020S       \$118.34         470       6024       79       00735101S       \$118.34         471       6024       80       00735102S       \$118.34         472       6024       81       00735103S       \$118.34         473       6024       82       00735104S       \$118.34         474       6024       83       00735105S       \$118.34         475       6024       84       00735601S       \$118.34         476       6024       85       00735602S       \$118.34         477       6024       86       00735603S       \$118.34         478       6024       87       00735604S       \$118.34	461	6024	70	00736012S	\$118.34	
464       6024       73       00736015S       \$118.34         465       6024       74       00736016S       \$118.34         466       6024       75       00736017S       \$118.34         467       6024       76       00736018S       \$118.34         468       6024       77       00736019S       \$118.34         469       6024       78       00736020S       \$118.34         470       6024       79       00735101S       \$118.34         471       6024       80       00735102S       \$118.34         472       6024       81       00735103S       \$118.34         473       6024       82       00735104S       \$118.34         474       6024       83       00735105S       \$118.34         475       6024       84       00735601S       \$118.34         476       6024       85       00735602S       \$118.34         477       6024       86       00735603S       \$118.34         478       6024       87       00735604S       \$118.34		6024		00736013S	\$118.34	
465       6024       74       00736016S       \$118.34         466       6024       75       00736017S       \$118.34         467       6024       76       00736018S       \$118.34         468       6024       77       00736019S       \$118.34         469       6024       78       00736020S       \$118.34         470       6024       79       00735101S       \$118.34         471       6024       80       00735102S       \$118.34         472       6024       81       00735103S       \$118.34         473       6024       82       00735104S       \$118.34         474       6024       83       00735105S       \$118.34         475       6024       84       00735601S       \$118.34         476       6024       85       00735602S       \$118.34         477       6024       86       00735603S       \$118.34         478       6024       87       00735604S       \$118.34						
466       6024       75       00736017S       \$118.34         467       6024       76       00736018S       \$118.34         468       6024       77       00736019S       \$118.34         469       6024       78       00736020S       \$118.34         470       6024       79       00735101S       \$118.34         471       6024       80       00735102S       \$118.34         472       6024       81       00735103S       \$118.34         473       6024       82       00735104S       \$118.34         474       6024       83       00735105S       \$118.34         475       6024       84       00735601S       \$118.34         476       6024       85       00735602S       \$118.34         477       6024       86       00735603S       \$118.34         478       6024       87       00735604S       \$118.34						
467       6024       76       00736018S       \$118.34         468       6024       77       00736019S       \$118.34         469       6024       78       00736020S       \$118.34         470       6024       79       00735101S       \$118.34         471       6024       80       00735102S       \$118.34         472       6024       81       00735103S       \$118.34         473       6024       82       00735104S       \$118.34         474       6024       83       00735105S       \$118.34         475       6024       84       00735601S       \$118.34         476       6024       85       00735602S       \$118.34         477       6024       86       00735603S       \$118.34         478       6024       87       00735604S       \$118.34						
468       6024       77       00736019S       \$118.34         469       6024       78       00736020S       \$118.34         470       6024       79       00735101S       \$118.34         471       6024       80       00735102S       \$118.34         472       6024       81       00735103S       \$118.34         473       6024       82       00735104S       \$118.34         474       6024       83       00735105S       \$118.34         475       6024       84       00735601S       \$118.34         476       6024       85       00735602S       \$118.34         477       6024       86       00735603S       \$118.34         478       6024       87       00735604S       \$118.34						
469       6024       78       00736020S       \$118.34         470       6024       79       00735101S       \$118.34         471       6024       80       00735102S       \$118.34         472       6024       81       00735103S       \$118.34         473       6024       82       00735104S       \$118.34         474       6024       83       00735105S       \$118.34         475       6024       84       00735601S       \$118.34         476       6024       85       00735602S       \$118.34         477       6024       86       00735603S       \$118.34         478       6024       87       00735604S       \$118.34						
470       6024       79       00735101S       \$118.34         471       6024       80       00735102S       \$118.34         472       6024       81       00735103S       \$118.34         473       6024       82       00735104S       \$118.34         474       6024       83       00735105S       \$118.34         475       6024       84       00735601S       \$118.34         476       6024       85       00735602S       \$118.34         477       6024       86       00735603S       \$118.34         478       6024       87       00735604S       \$118.34						
471       6024       80       00735102S       \$118.34         472       6024       81       00735103S       \$118.34         473       6024       82       00735104S       \$118.34         474       6024       83       00735105S       \$118.34         475       6024       84       00735601S       \$118.34         476       6024       85       00735602S       \$118.34         477       6024       86       00735603S       \$118.34         478       6024       87       00735604S       \$118.34						
472       6024       81       00735103S       \$118.34         473       6024       82       00735104S       \$118.34         474       6024       83       00735105S       \$118.34         475       6024       84       00735601S       \$118.34         476       6024       85       00735602S       \$118.34         477       6024       86       00735603S       \$118.34         478       6024       87       00735604S       \$118.34						
473       6024       82       00735104S       \$118.34         474       6024       83       00735105S       \$118.34         475       6024       84       00735601S       \$118.34         476       6024       85       00735602S       \$118.34         477       6024       86       00735603S       \$118.34         478       6024       87       00735604S       \$118.34						
474       6024       83       00735105S       \$118.34         475       6024       84       00735601S       \$118.34         476       6024       85       00735602S       \$118.34         477       6024       86       00735603S       \$118.34         478       6024       87       00735604S       \$118.34						
475       6024       84       00735601S       \$118.34         476       6024       85       00735602S       \$118.34         477       6024       86       00735603S       \$118.34         478       6024       87       00735604S       \$118.34						
476       6024       85       00735602S       \$118.34         477       6024       86       00735603S       \$118.34         478       6024       87       00735604S       \$118.34						
477       6024       86       00735603S       \$118.34         478       6024       87       00735604S       \$118.34						
478 6024 87 00735604S \$118.34						
	479	6024	88	00735605S	\$118.34	

ACCECCAMENT			(Fiscal Year 2022 ASSESSOR'S	2-2023) TOTAL
ASSESSMENT DIAGRAM NUMBER	CODE	LOT NO.	PARCEL NUMBER	ASSESSMENT
DI TOTO IN TOTAL	<u> </u>	201110.		
400	2024		007050000	0440.04
480	6024	89	00735606S 00735607S	\$118.34 \$118.34
481 482	6024 6024	90 91	00735608S	\$118.34 \$118.34
483	6024	92	00735609S	\$118.34 \$118.34
484	6024	93	00735610S	\$118.34
485	6024	94	00735611S	\$118.34
486	6024	95	00735612S	\$118.34
487	6024	96	00735613S	\$118.34
488	6024	97	00735614S	\$118.34
489	6024	98	00735615S	\$118.34
490	6024	99	00735616S	\$118.34
491	6024	100	00735617S	\$118.34
492	6024	101	00735618S	\$118.34
493	6024	102	00735619S	\$118.34
494	6024	103	00735620S	\$118.34
495	6024	104	00735621S	\$118.34
496	6024	105	00735622S	\$118.34
497	6024	106	00735623S	\$118.34
498	6024	107	00735624S	\$118.34
499	6024	108	00735625S	\$118.34
500	6024	109	00735626S	\$118.34
501	6024	110	00735627S	\$118.34 \$118.34
502	6024	111	00735628S	\$118.34 \$118.34
503 504	6024 6024	112 113	00735629S 00735630S	\$118.34 \$118.34
504 505	6024	114	00735631S	\$118.34 \$118.34
506	6024	115	00735206S	\$118.34 \$118.34
507	6024	116	00735200S 00735207S	\$118.34
508	6024	117	00735208S	\$118.34
509	6024	118	00735209S	\$118.34
510	6024	119	00735210S	\$118.34
511	6024	120	00735201S	\$118.34
512	6024	121	007352028	\$118.34
513	6024	122	00735203S	\$118.34
514	6024	123	00735204S	\$118.34
515	6024	124	00735205S	\$118.34
516	6024	125	00735308S	\$118.34
517	6024	126	007353098	\$118.34
518	6024	127	00735310S	\$118.34
519	6024	128	00735311S	\$118.34
520	6024	129	00735312S	\$118.34
521	6024	130	00735313S	\$118.34
522	6024	131	00735314S	\$118.34 \$148.34
523	6024	132	00735315S	\$118.34 \$118.34
524 525	6024 6024	133 134	00736039S 00736040S	\$118.34
525 526	6024	135	00736040S	\$118.34
527	6024	136	00736041S	\$118.34
52 <i>1</i> 528	6024	137	00736042S	\$118.34
529	6024	138	00736044S	\$118.34
530	6024	139	00736045S	\$118.34
531	6024	140	00736046S	\$118.34
532	6024	141	00735301S	\$118.34
533	6024	142	00735302S	\$118.34
534	6024	143	00735303S	\$118.34
535	6024	144	00735304S	\$118.34

			(Fiscal Year 2022	2-2023)
ASSESSMENT			ASSESSOR'S	TOTAL
DIAGRAM NUMBER	CODE	LOT NO.	PARCEL NUMBER	ASSESSMENT
536	6024	145	00735305S	\$118.34
537	6024	146	00735306S	\$118.34
538	6024	147	00735307S	\$118.34
539	6024	148	00735401S	\$118.34
540	6024	149	00735402S	\$118.34
541	6024	150	00735403S	\$118.34
542	6024	151	00736047S	\$118.34
543 544	6024 6024	152 153	00736048S 00736049S	\$118.34 \$118.34
545	6024	154	00734401S	\$118.34 \$118.34
546	6024	155	00734402S	\$118.34
547	6024	156	00734403S	\$118.34
548	6024	157	00734404S	\$118.34
549	6024	158	00734405S	\$118.34
550	6024	159	00734406S	\$118.34
551	6024	160	00734305S	\$118.34
552	6024	161	00734306S	\$118.34
553	6024	162	00734307S	\$118.34
554	6024	163	00734308S	\$118.34
555	6024	164	00734309\$	\$118.34
556 557	6024	165 166	00734301S	\$118.34 \$118.34
557 558	6024 6024	166 167	00734302S 00734303S	\$118.34 \$118.34
559°	6024	168	00734304S	\$118.34 \$118.34
560	6024	169	00736021S	\$118.34
561	6024	170	00736022S	\$118.34
562	6024	171	00736023S	\$118.34
563	6024	172	00736024S	\$118.34
564	6024	173	00736025S	\$118.34
565	6024	174	00736026S	\$118.34
566	6024	175	00736027\$	\$118.34
567	6024	176	00736028S	\$118.34
568	6024	177	00736029S	\$118.34
569 570	6024 6024	178 179	00736030S 00736031S	\$118.34 \$118.34
570 571	6024	180	00736031S	\$118.34 \$118.34
572	6024	181	00736032S 00736033S	\$118.34
573	6024	182	00736034S	\$118.34
574	6024	183	00736035S	\$118.34
575	6024	184	00736036S	\$118.34
576	6024	185	00736037S	\$118.34
577	6024	186	00736038S	\$118.34
TRACT 6257				
580	6024	1	00738001S	\$84.30
581 500	6024	2 3	00738002S	\$84.30
582	6024		00738003S	\$84.30
583 584	6024 6024	4 5	00738004S 00738005S	\$84.30 \$84.30
585	6024	6	00738006S	\$84.30
586	6024	6 7	00738007S	\$84.30
587	6024	8	00738008S	\$84.30
588	6024	9	00738009\$	\$84.30
589	6024	10	00738010S	\$84.30
590	6024	11	00738011S	\$84.30
591	6024	12	00738012S	\$84.30
592	6024	13	00738013S	\$84.30

			(Fiscal Year 2022	2-2023)
ASSESSMENT			ASSÈSSOR'S	TOTAL
DIAGRAM NUMBER	CODE	LOT NO.	PARCEL NUMBER	ASSESSMENT
593	6024	14	00738014S	\$84.30
594	6024	15	00738014S	\$84.30
595	6024	16	00738016S	\$84.30
596 507	6024	17	00738017S	\$84.30
597	6024	18	00738018S	\$84.30
598	6024	19	00738019S	\$84.30
599	6024	20	00738020S	\$84.30
600	6024	21	00738021S	\$84.30
601	6024	22	00738022S	\$84.30
602	6024	23	00738023S	\$84.30
603	6024	24	00738024S	\$84.30
604	6024	25	00738025S	\$84.30
605	6024	26	00738026S	\$84.30
606	6024	27	00738027S	\$84.30
607	6024	28	00738028S	\$84.30
608	6024	29	00738029S	\$84.30
609	6024	30	00738030S	\$84.30
610	6024	31	00738031S	\$84.30
611	6024	32	00738032S	\$84.30
612	6024	33	00738033S	\$84.30
613	6024	34	00738034S	\$84.30
614	6024	35	00738035S	\$84.30
615	6024	36	00738036S	\$84.30
616	6024	37	00738037S	\$84.30
617	6024	38	00738038S	\$84.30
618	6024	39	00738039S	\$84.30
619	6024	40	00738040S	\$84.30
620	6024	41	00738041S	\$84.30
621	6024	42	00739001S	\$84.30
622	6024	43	00739001S 00739002S	
				\$84.30 \$84.30
623	6024	44	00739003S	•
624	6024	45	00739004S	\$84.30
625	6024	46	00739005S	\$84.30
626	6024	47	00739006S	\$84.30
627	6024	48	00739007S	\$84.30
628	6024	49	00739008S	\$84.30
629	6024	50	00739009S	\$84.30
630	6024	51	00739010S	\$84.30
631	6024	52	00739011S	\$84.30
TRACT 6313	0004	50	007000440	404.00
632	6024	53	00739014S	\$84.30
633	6024	54	00739015S	\$84.30
634	6024	55	00739016S	\$84.30
635	6024	56	00739017S	\$84.30
636	6024	57	00739018S	\$84.30
637	6024	58	00739019S	\$84.30
638	6024	59	00739020S	\$84.30
639	6024	60	00739021S	\$84.30
640	6024	61	00739022S	\$84.30
641	6024	62	00739023S	\$84.30
642	6024	63	00739024S	\$84.30
643	6024	64	00739025S	\$84.30
644	6024	65	00739026S	\$84.30
645	6024	66	00739027S	\$84.30
646	6024	67	00739028S	\$84.30
647	6024	68	00739029S	\$84.30

			(Fiscal Year 2022	2-2023)
ASSESSMENT			ASSÈSSOR'S	TOTAL
<b>DIAGRAM NUMBER</b>	CODE	LOT NO.	PARCEL NUMBER	ASSESSMENT
648	6024	69	00739030S	\$84.30
649	6024	70	00739031S	\$84.30
650	6024	71	00739032S	\$84.30
651	6024	72	00739033S	\$84.30
652	6024	73	00739034S	\$84.30
653	6024	74	00739035S	\$84.30
654	6024	<b>75</b>	00739036S	\$84.30
655	6024	76	00739037S	\$84.30
656	6024	77	00739038S	\$84.30
657	6024	78	00739039S	\$84.30
658	6024	79	00739040S	\$84.30
659	6024	80	00739041S	\$84.30
660	6024	81	00739042S	\$84.30
661	6024	82	00739043S	\$84.30
662	6024	83	00739044S	\$84.30
663	6024	84	00739045S	\$84.30
664 TRACT 6314	6024	85	00739046S	\$84.30
	6024	06	007200408	<b>#04.20</b>
665	6024	86	00739049S	\$84.30
666	6024	87	00739050S	\$84.30
667	6024 6024	88	00739051S	\$84.30 \$84.30
668	6024	89	00739052S	\$84.30 \$84.30
669 670	6024	90 91	00739053S 00739054S	\$84.30 \$84.30
671	6024	92	00739054S 00739055S	\$84.30 \$84.30
672	6024	93	00739056S	\$84.30
673	6024	93 94	00739050S 00739057S	\$84.30
674	6024	95	00739057S 00739058S	\$84.30 \$84.30
675	6024	96	00739059S	\$84.30
676	6024	97	00739059S 00739060S	\$84.30
677	6024	98	00739060S 00739061S	\$84.30
678	6024	99	00739062S	\$84.30
679	6024	100	00739063S	\$84.30
680	6024	101	00739064S	\$84.30
681	6024	102	00739065S	\$84.30
682	6024	103	00739066S	\$84.30
683	6024	104	00739067S	\$84.30
684	6024	105	00739068S	\$84.30
685	6024	106	00739069S	\$84.30
686	6024	107	00739070S	\$84.30
687	6024	108	00739071S	\$84.30
688	6024	109	00739072S	\$84.30
689	6024	110	00738044S	\$84.30
690	6024	111	00738045S	\$84.30
691	6024	112	00738046S	\$84.30
692	6024	113	00738047S	\$84.30
693	6024	114	00738048S	\$84.30
694	6024	115	00738049S	\$84.30
695	6024	116	00738050S	\$84.30
696	6024	117	00738051S	\$84.30
697	6024	118	00738052S	\$84.30
698	6024	119	00738053S	\$84.30
699	6024	120	00738054S	\$84.30
700	6024	121	00738055S	\$84.30
701	6024	122	00738056S	\$84.30
702	6024	123	00738057S	\$84.30

			(Fiscal Year 202	
ASSESSMENT			ASSESSOR'S	TOTAL
DIAGRAM NUMBER	CODE	LOT NO.	PARCEL NUMBER	ASSESSMENT
703	6024	124	00738058S	\$84.30
704	6024	125	00738059S	\$84.30
705	6024	126	00738060S	\$84.30
706	6024	127	00738061S	\$84.30
707	6024	128	00738062S	\$84.30
708	6024	129	00738063S	\$84.30
709	6024	130	00738064S	\$84.30
710	6024	131	00738065S	\$84.30
TRACT 6252	00Z-1	101	00700000	ΨΟ 1.00
711	6024	1	00740002	\$145.28
712	6024	2	00740003	\$145.28
713	6024	3	00740004	\$145.28
714	6024	4	00740005	\$145.28
715	6024	5	00740006	\$145.28
716	6024	6	00740007	\$145.28
717	6024	7	00740008	\$145.28
718	6024	8	00740009	\$145.28
719	6024	9	00740010	\$145.28
720	6024	10	00740011	\$145.28
721	6024	11	00740012	\$145.28
722	6024	12	00740013	\$145.28
723	6024	13	00740014	\$145.28
724	6024	14	00740015	\$145.28
725	6024	15	00740016	\$145.28
726	6024	16	00740017	\$145.28
727	6024	17	00740018	\$145.28
728	6024	18	00740019	\$145.28
729	6024	19	00740020	\$145.28
730	6024	20	00740021	\$145.28
731	6024	21	00740022	\$145.28
732	6024	22	00740023	\$145.28
733	6024	23	00740024	\$145.28
734	6024	24	00740025	\$145.28
735	6024	25	00740026	\$145.28
736	6024	26	00740027	\$145.28
737	6024	27	00740028	\$145.28
738	6024	28	00740029	\$145.28
739	6024	29	00740030	\$145.28
740	6024	30	00740031	\$145.28
741	6024	31	00740032	\$145.28
742	6024	32	00740033	\$145.28
743	6024	33	00740034	\$145.28
DEL RIO PLACE APAR				
744	6024	34	00740035	\$8,135.68

## PART D

## METHOD OF APPORTIONMENT OF ASSESSMENT

## LANDSCAPING AND LIGHTING MAINTENANCE DISTRICT NO. 1

(Pursuant to the Landscaping and Lighting Act of 1972)

# Method of Assessment Spread

The basic objective of the Assessment Spread is to distribute costs in accordance with the benefits received. Costs are to be spread equally to each residential unit (RU) as follows:

- (a) For 2022-2023, Tracts 4010, 4060, 4459, 4608, 4850, 5202, 5367, 4851 Phases I, II, III, Parcel "A", Parcel "B" and Hacienda Villa Apartments have been completed and accepted by the City. The combined tracts consist of 390 lots or parcels. Each single-family residential lot is considered an assessable unit. The total square footage of each multi-residential lot is divided by 6,000 square feet to determine the number of assessable units for each multi-residential lot. There is a total of 387 single-family RU lots and 3 multi-residential lots consisting of 107.17 RU lots for a total of 494.17 RU assessable units, each of which benefit equally from the improvements maintained by this landscaping and lighting maintenance district.
- (b) For 2022-2023, Tract 5529 has been completed and accepted by the City. The total number of RU lots in this subdivision is 186, each of which benefit equally from the improvements maintained by this landscaping and lighting maintenance district.
- (c) For 2022-2023, Tract 6257, 6313, & 6314 have been completed and accepted by the City. The total number of RU lots in this subdivision is 131, each of which benefit equally from the improvements maintained by this landscaping and lighting maintenance district.
- (d) For 2022-2023, Tract 6252, Outlot "A" (Del Rio Place Apartments), and Outlot "B" have been completed and accepted by the City. Tract 6252 consists of 33 single family residental lots and Outlot "A" consists of 56 Muti-family units. The total number of RU lots in this subdivision is 89, each of which benefit equally from the improvements maintained by this landscaping and lighting maintenance district.

# Computing Individual Assessment

- (a) The total number of assessable units is 494.17 RU. The assessment will be \$35.00 per RU for 2022-2023 due to the limitations of assessments below. The total calculated amount to be assessed for Fiscal Year 2022-2023 is \$17,296.00 based on \$35.00 multiplied by 494.17. This sentence does not apply to Tract 5529, 6257, 6313, 6314, & 6252.
- (b) Tract 5529 The total number of assessable units is 186 RU. The total estimated cost to be assessed for Fiscal Year 2022-2023 is \$22,167.00. The maximum allowable assessment increase is equal to the change in CPI and shall not exceed 3.0%. The change in the CPI for Fiscal Year 2022-2023 was 3.2%. Consecquently, the total assessable cost of \$22,167.00 will not be fully recovered through the FY 2022/2023 assessment since the maximum assessable amount is limited to the FY 2020/2021 assessment escalated by 3.0%, or \$21,369.40 x 0.03, equaling \$22,010.48. The assessment will be \$118.34 per RU for 2022-2023. This applies only to Tract 5529.
- (c) Tract 6257, 6313, & 6314 \$11,044.56. The total number of assessable units is 131 RU. The total estimated cost to be assessed for Fiscal Year 2022-2023 is \$11,044.56. The maximum allowable assessment increase is equal to the change in CPI and shall not exceed 3.0%. The change in the CPI for Fiscal Year 2022-2023 was 3.2%. Consecquently, the total assessable cost of \$11,044.56 will be fully recovered through the FY 2022/2023 assessment since the maximum assessable amount is limited to the FY 2020/2021

assessment escalated by 3.0%, or \$10,722.88 x 0.03, equaling \$11,044.56. The assessment will be \$84.30\* per RU for 2022-2023. This applies only to Tract 6257, 6313, & 6314.

(d) Tract 6252 - The total number of assessable units is 89 RU. The total estimated cost to be assessed for Fiscal Year 2022-2023 is \$12,931.36 The maximum allowable assessment increase is equal to the change in CPI and shall not exceed 3.0%. The change in the CPI for Fiscal Year 2022-2023 was 3.2%. Consecquently, the total assessable cost of \$12,931.36 will be fully recovered through the FY 2022/2023 assessment since the maximum assessable amount is limited to the FY 2020/2021 assessment escalated by 3.0%, or \$12,554.72 x 0.03, equaling \$12,931.36. The assessment will be \$145.28\* per RU for 2022-2023. This applies only to Tract 6252.

\* Amount was rounded down one cent to conform to County Auditor requirements that the amount to be billed to the taxpayer must be an even amount (divisible by 2).

## Limitations on Assessments

- (a) Normally, the assessable costs may be revised upon preparation of the Engineer's Report for each fiscal year for which assessments are to be levied and collected as provided for in the Landscaping and Lighting Act of 1972 (State Streets and Highways Code Section 22500) and Division 15 Part 2 as amended per Proposition 218; however, this assessment district was created utilizing a fixed assessment of \$35.00 per assessable unit. This sentence does not apply to Tract 5529.
- (b) This Subsection (b) only applies to Tract 5529. Assessments in each successive year are subject to an annual adjustment tied to the Consumer Price Index-U for the San Francisco Bay Area as of December of each succeeding year (the "CPI"), with a maximum annual CPI adjustment not to exceed 3%. The calculation of the change in the CPI shall use December 2006 as the base year CPI. In the event that the annual change in the CPI exceeds 3%, any percentage change in excess of 3% can be cumulatively reserved and can be added to the annual change in the CPI for years in which the CPI change is less than 3%. If the actual assessment rate for any given year is not increased by an amount equal to a minimum of 3% or the yearly CPI change plus any CPI change in previous years that was in excess of 3%, the maximum authorized assessment shall increase by this amount. In such event, the maximum authorized assessment shall be equal to the base year assessment as adjusted by the increase to the CPI, plus any and all CPI adjustments deferred in any and all prior years.

The increases in these assessments, according to the formula described above, was approved by a majority vote of the owners of the lots in Tract No. 5529 voting in a land owner ballot proceeding on the issue of the assessment conducted on August 6, 2007, in accordance with Article XIIID of the California Constitution and Section 53753 of the California Government Code.

The following table indicates the annual CPI changes since December 2006 as well as the changes to the assessment for previous years and this year.

Annual CPI		CPI Change	Fiscal Year	Assessment Change
December 2006	210.4			
December 2007	218.485	3.84%	2008-2009	3.00%
December 2008	218.528	0.02%	2009-2010	0.86%
December 2009	224.239	2.61%	2010-2011	0.00%
December 2010	227.658	1.52%	2011-2012	-1.43%
December 2011	234.327	2.9%	2012-2013	2.9%
December 2012	239.533	2.2%	2013-2014	-14.66%
December 2013	245.711	2.6%	2014-2015	2.65%
December 2014	252.273	2.7%	2015-2016	2.7%

December 2015	260.289	3.2%	2016-2017	3.00%
December 2016	269.483	3.5%	2017-2018	3.00%
December 2017	277.414	2.9%	2018-2019	2.90%
December 2018	285.550	3.9%	2019-2020	3.00%
December 2019	295.004	3.3%	2020-2021	3.00%
December 2020	300.084	1.7%	2021-2022	1.70%
December 2021	309.721	3.2%	2022-2023	3.00%

The maximum annual CPI adjustment is not to exceed 3%. In accordance with the foregoing limitations, the assessment for 2022-2023 will be \$118.34 per RU.

(c) This Subsection (b) only applies to Tract Tract 6257, 6313, & 6314. Assessments in each successive year are subject to an annual adjustment tied to the Consumer Price Index-U for the San Francisco Bay Area as of December of each succeeding year (the "CPI"), with a maximum annual CPI adjustment not to exceed 3%. The calculation of the change in the CPI shall use December 2021 as the base year CPI.

The increases in these assessments, according to the formula described above, was approved by a majority vote of the owners of the lots in Tract No 6257, 6313, & 6314 voting in a land owner ballot proceeding on the issue of the assessment conducted on December 07, 2020, in accordance with Article XIIID of the California Constitution and Section 53753 of the California Government Code.

Annual CPI		CPI Change	Fiscal Year	Assessment Change
December 2021	309.721	3.2%	2022-2023	3.00%

The maximum annual CPI adjustment is not to exceed 3%. In accordance with the foregoing limitations, the assessment for 2022-2023 will be \$84.30 per RU.

(d) This Subsection (b) only applies to Tract 6252. Assessments in each successive year are subject to an annual adjustment tied to the Consumer Price Index-U for the San Francisco Bay Area as of December of each succeeding year (the "CPI"), with a maximum annual CPI adjustment not to exceed 3%. The calculation of the change in the CPI shall use December 2021 as the base year CPI.

The increases in these assessments, according to the formula described above, was approved by a majority vote of the owners of the lots in Tract No. 6252 voting in a land owner ballot proceeding on the issue of the assessment conducted on March 1, 2021, in accordance with Article XIIID of the California Constitution and Section 6252 of the California Government Code.

Annual CPI		CPI Change	Fiscal Year	Assessment Change
December 2021	309.721	3.2%	2022-2023	3.00%

The maximum annual CPI adjustment is not to exceed 3%. In accordance with the foregoing limitations, the assessment for 2022-2023 will be \$145.28 per RU.

# **PART E**

# **PROPERTY OWNERS LIST**

# LANDSCAPING AND LIGHTING MAINTENANCE DISTRICT NO. 1

(Pursuant to the Landscaping and Lighting Act of 1972)

The names and addresses of each property owner are shown on the County Assessor's Tax Assessment Roll as identified by the Assessor's Parcel Number in Part C of this report.

## **PART F**

## **ASSESSMENT DIAGRAM**

## LANDSCAPING AND LIGHTING MAINTENANCE DISTRICT NO. 1

(Pursuant to the Landscaping and Lighting Act of 1972)

The assessment and boundary diagrams for these proceedings, entitled "Assessment Diagram of City of Firebaugh Landscaping and Lighting Maintenance District No. 1" and "Boundary Diagram of City of Firebaugh Landscaping and Lighting Maintenance District No. 1" are on file in City Hall and attached hereto and made a part hereof and as amended to show new land divisions or annexations of new parcels to the district.

## DESCRIPTION OF THE BOUNDARY

The exterior boundary of this District is shown on a map entitled, "Boundary Diagram of City of Firebaugh Landscaping and Lighting Maintenance District No. 1", which is on file in City Hall and attached hereto and made a part hereof and as amended to show new land divisions or annexations of new parcels to the district. The District boundary is further described as follows:

- A. Tract 4010, Valle De Paz, in the City of Firebaugh, County of Fresno, State of California, as recorded in Volume 48 of Plats, at Page 22, Fresno County Records.
- B. Tract 4060, Valle De Paz II, in the City of Firebaugh, County of Fresno, State of California, as recorded in Volume 49 of Plats, at Page 49, Fresno County Records.
- C. A parcel lying adjacent to a portion of the North side of Tract 4060, being more particularly described as follows:
  - Beginning at the most northerly corner of Lot 1 of Tract 4060, Valle De Paz II, in the City of Firebaugh, County of Fresno, thence north along the westerly right-of-way of Storey Road a distance of 115.00 feet to a point; thence west perpendicular to said right-of-way a distance of 335.00 feet to a point; thence South, parallel to said right-of-way a distance of 375.00 feet to a point on the northerly boundary of said Tract 4060; thence northerly along said northerly boundary to the most northerly corner of Lot 1, said point being the Point of Beginning.
- D. Tract 4459, Riverview Estates, in the City of Firebaugh, County of Fresno, as recorded in Volume 54 of Plats at Pages 54 and 55, Fresno County Records.
- E. Hacienda Villa Apartments:
  - Beginning at the Northeast corner of Parcel B according to the map entitled "Parcel Map No. 84-1 in the City of Firebaugh, County of Fresno, California," recorded in Book 42 of Parcel Maps at Page 80, Fresno County Records, said point being on the West line of a 60-foot street known as Storey Avenue; thence South 89°37'00" East 60.00 feet to the East line of Storey Avenue North 00°23'00" East 160.00 feet to the True Point of Beginning; thence continuing along the East line of Storey Avenue North 00°23'00" East 535.00 feet; thence South 89°37'00" East 535.00 feet; thence South 00°23'00" West, 535.00 feet; thence North 89°37'00" West 535.00 feet to the True Point of Beginning.
- G. Tract 4608, Riverview Estates, Phase II, in the City of Firebaugh, County of Fresno, State of California, as recorded in Volume 56 of Plats, at Pages 26 and 27, Fresno County Records.
- H. Tract 4850, Cerca Del Rio, in the City of Firebaugh, County of Fresno, State of California, as recorded in Volume 63 of Plats, at pages 8 and 9, Fresno County Records.

- H. Tract No. 4851, Phase 1, Cerca Del Rio II, in the City of Firebaugh, County of Fresno, State of California, as recorded in Volume 64 of Plats at page 17, Fresno County Records.
- Parcel "A" of Parcel Map 94-1, in the City of Firebaugh, County of Fresno, State of California, as recorded in Volume 25 of Parcel Maps at page 57, Fresno County Records.
- J. Parcel "B" being a portion of remainder Parcel as shown on the map of Tract No. 4850 as recorded in Volume 63 at pages 8 and 9, Fresno County Records.
- K. Tract No. 4851, Phase II, Cerca Del Rio II, in the City of Firebaugh, County of Fresno, and State of California as recorded in Volume 64 of Plats at page 80, Fresno County Records.
- L. Tract No. 4851, Phase III, Cerca Del Rio II, in the City of Firebaugh, County of Fresno, State of California, as recorded Volume 65 of Plats at page 12, Fresno County Records.
- M. Tract 5202, Cerca Del Rio III, in the City of Firebaugh, County of Fresno, State of California, as recorded in Volume 68 of Plats, at Pages 70 and 71, Fresno County Records.
- N. Tract 5367, in the City of Firebaugh, County of Fresno, State of California, as recorded in Volume 71 of Plats, at pages 59 and 60, Fresno County Records.
- O. Tract 5529, in the City of Firebaugh, County of Fresno, State of California, as recorded in Volume 78 of Plats, at pages 79 through 82, Fresno County Records.

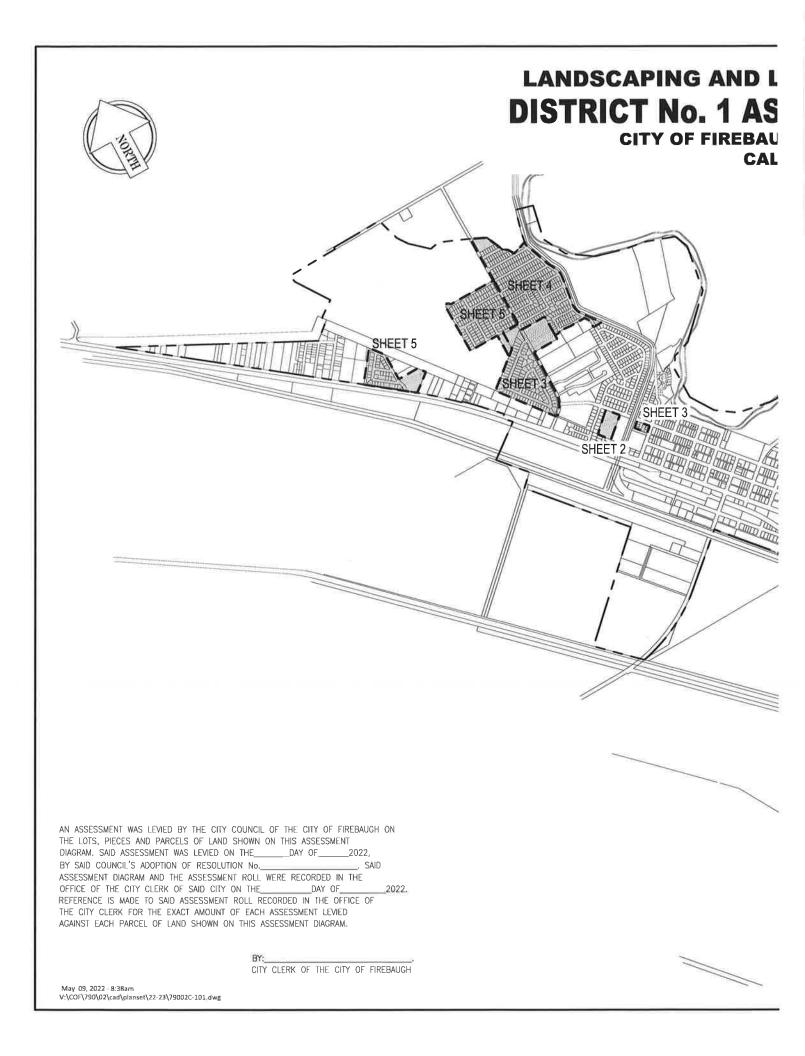
All that real property situated in the west half of Section 20, Township 12 South, Range 14 East, Mount Diablo Base and Meridian, City of Firebaugh, County of Fresno, State of California, more partifularly described as follows:

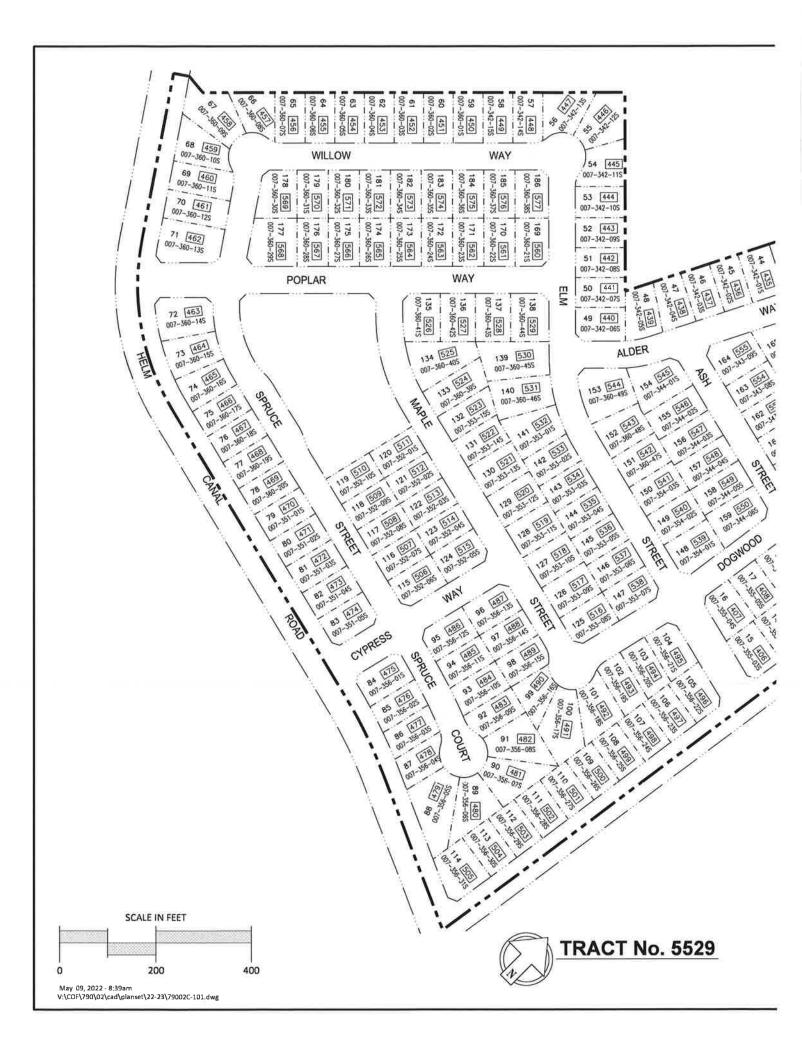
- P. Tract 6257, in the City of Firebaugh, County of Fresno, State of California, as recorded in Volume 89 of Plats, at pages 49-51, Fresno County Records.
- Q. Tract 6313, in the City of Firebaugh, County of Fresno, State of California, as recorded in Volume 89 of Plats, at pages 4-6, Fresno County Records.
- R. Tract 6314, in the City of Firebaugh, County of Fresno, State of California, as recorded in Volume 90 of Plats, at pages 4-6, Fresno County Records.

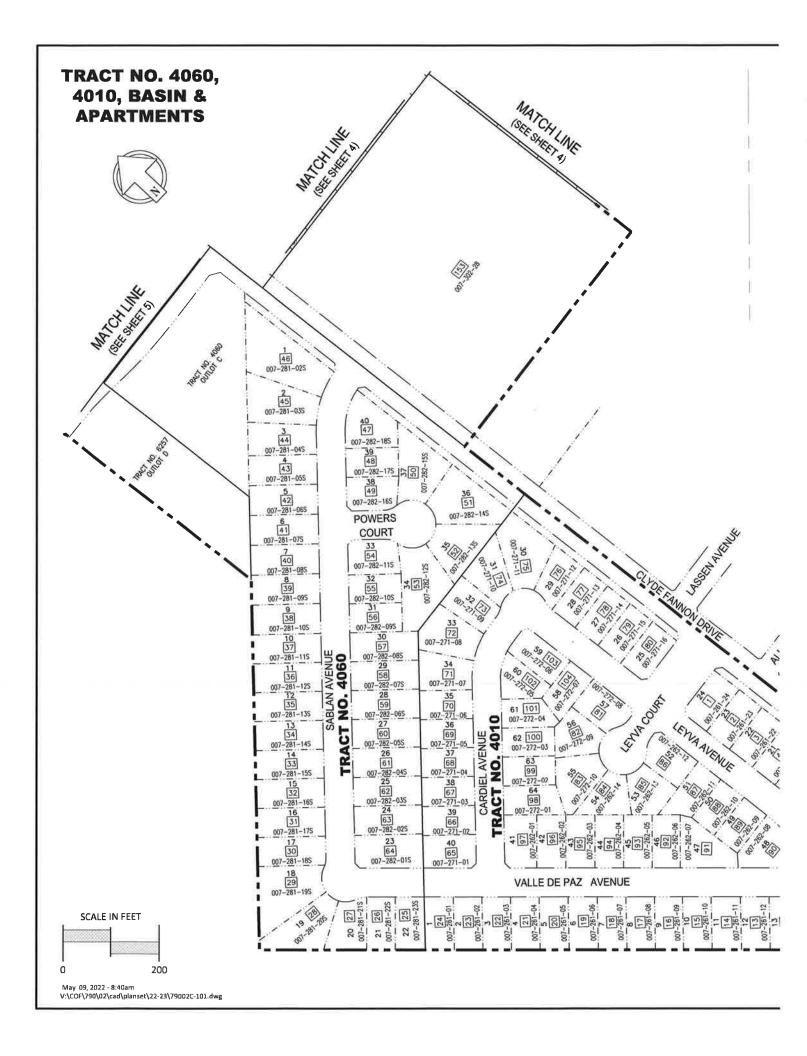
All that real property situated in portions of Sections 19 & 20, Township 12 South, Range 14 East, Mount Diablo Base and Meridian, City of Firebaugh, County of Fresno, State of California, more partifularly described as follows:

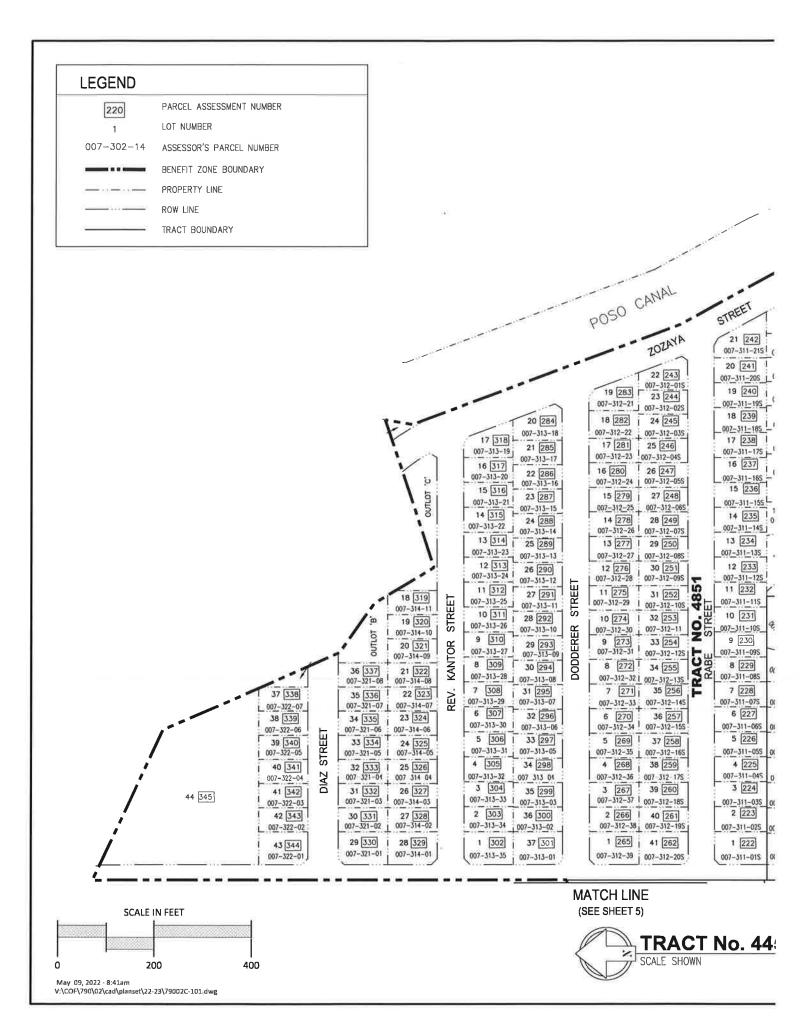
S. Tract 6252, in the City of Firebaugh, County of Fresno, State of California, as recorded in Volume 89 of Plats, at pages 95-98, Fresno County Records.

Together with Outlot "A: of said Tract Map No. 6252.

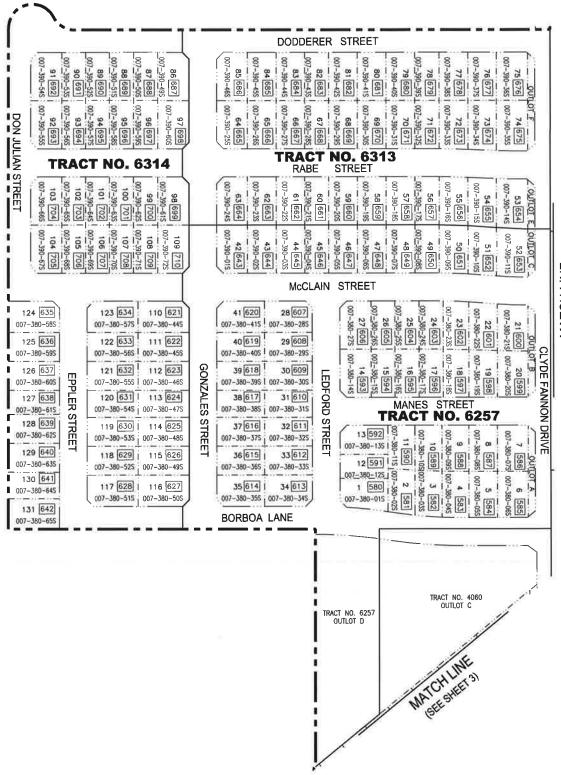















# **CLERK'S CERTIFICATION TO COUNTY AUDITOR**

# LANDSCAPING AND LIGHTING MAINTENANCE DISTRICT NO. 1

(Pursuant to the Landscaping and Lighting Act of 1972)

# TO THE COUNTY AUDITOR OF THE COUNTY OF FRESNO:

I do hereby certify that the attached document is a tru assessment and assessment and boundary diagrams, confirmed by the City Council of the City of Firebaugh of 2022	for Assessment District No. 1, City of Firebaugh,
The document is certified, and is filed with you, pursual Code.	ant to Section 22641 of the Streets and Highways
Dated:	
	City Clerk City of Firebaugh

[SEAL]

## **RESOLUTION NO. 22-30**

# A RESOLUTION OF THE CITY COUNCIL OF THE CITY OF FIREBAUGH ADOPTING ANNUAL APPROPRIATIONS LIMIT FOR THE FISCAL YEAR 2022-23

WHEREAS, Article XIII B of the California Constitution requires cities to adopt annual appropriations limits; and

WHEREAS, Government Code Section 7910 requires each local government to establish its appropriation limit by resolution each year at a regularly scheduled meeting or a noticed public meeting; and

**NOW, THEREFORE, BE IT RESOLVED THAT** the Appropriations Limit for the City of Firebaugh for Fiscal Year 2022-2023 is hereby set at \$13,961,987 as per attached Exhibit "A", which is incorporated herein by this reference.

**BE IT FURTHER RESOLVED THAT** any challenge to said Appropriations Limit must be filed in writing with the City Manager by no later June 30, 2022. If a challenge is made to attack, review, set aside, void or annul the action of the City Council herein, the matter shall be set for hearing before the Firebaugh City Council at its next available regular meeting. Legal challenges must be brought within 45 days after this Resolution is adopted.

The foregoing Resolution was duly adopted by the Firebaugh City Council adopted at a regular meeting of the City Council of the City of Firebaugh held on June 20, 2022.

AYES:	
NOES:	
ABSENT:	
ABSTAIN:	
APPROVED	ATTEST
Brady Jenkins Mayor	Rita Lozano Deputy City Clerk

## **EXHIBIT "A"**

# ARTICLE XIII B-APPROPRIATIONS LIMIT FOR THE CITY OF FIREBAUGH FOR FISCAL YEAR 2022-2023

Appropriation Limit for Previous Fiscal	Year 2021 - 2022	\$12,558,631
Population in January 2021 Population in January 2022		8,164 8,439
Percentage change in the City: Percentage increase in Fresno County:		3.37% 0.19%
California per Capita Personal Income:		7.55%
Calculation of Factor for FY 2022-2023		
Per Capita converted to a ratio:	(7.55 + 100)/100 =	1.0755
Population converted to ratio:	(3.37+ 100)/100 =	1.0337
Calculation of factor for FY 2022-2023	1.0755 x 1.0337 =	1.1117

Appropriation Limit for Fiscal Year 2022-2023: \$12,558,631\*1.1117 \$13,961,987

#### **RESOLUTION NO. 22-31**

#### A RESOLUTION OF THE CITY COUNCIL OF THE CITY OF FIREBAUGH APPROVING THE CITY OF FIREBAUGH'S BUDGET FOR FISCAL YEAR 2022 - 2023

WHEREAS, the City Staff has proposed to the City Council of the City of Firebaugh the attached Budget for fiscal year 2022 - 2023, which is incorporated herein by this reference; and

WHEREAS, it is the intention of the City Council to adopt said Budget as the City's budget for the fiscal year 2022 - 2023.

# NOW, THEREFORE, BE IT RESOLVED BY THE CITY COUNCIL OF THE CITY OF FIREBAUGH AS FOLLOWS:

That certain budget for the fiscal year July 1, 2022 - June 30, 2023, attached and on file in the office of the City Clerk entitled, "City of Firebaugh Budget – Fiscal Year 2022 - 2023", which is hereby referred to and incorporated herein by reference, is hereby adopted by the City Council of the City of Firebaugh as the Formal Annual Budget of the City of Firebaugh for the fiscal year July 1, 2022-June 30, 2023.

The foregoing Resolution was approved and adopted by the City Council of the City of Firebaugh, on the 20th day of June 2022, by the following votes:

AYES:	<b>Board Members</b>	
NOES:	<b>Board Members</b>	
<b>ABSENT:</b>	<b>Board Members</b>	
ABSTAIN:	<b>Board Members</b>	
APPROVED		ATTEST
Brady Jenkins Mayor		Rita Lozano Deputy City Clerk
11249 01		Doputy Oily Cities
CLERK'S CERTII	FICATE	
		Firebaugh (the "City") certify that the foregoing resolution was duly passed and by Council held on June 20, 2022.
DATE: June 20, 2	022	
		Rita Lozano, Deputy City Clerk



TO:

Mayor Brady Jenkins and Council Members

FROM:

Pio Martin, Finance Director

DATE:

June 16, 2022

SUBJECT:

Presentation of City Budget Fiscal Year 2022-2023

### Presentation of City of Firebaugh Fiscal Year 2022 - 2023

### > Total Budget for fiscal year 2022-2023


Fund	Revenue	Salaries	Operation Expense	Net Revenue
General Fund / COPS	4,093,790	2,544,853	2,132,306	(583,369)
Streets Funds	1,170,530	217,885	888,833	63,812
<b>Enterprise Funds</b>	4,359,646	1,347,224	2,661,465	350,957
Impact Fees	0.00	0.00	1,302,000	(1,302,000)
Total	9,623,966	4,109,962	6,984,604	(1,470,600)


### > Total Budget for City Grants Budget

Fund	Revenue	Match Amount	Operation Expense	Net Revenue
City Grants	18,563,674	134,996	15,228,678	0.00

# City of Firebaugh Fiscal Year 2022—2023

**Budget** 





#### **RESOLUTION NO. 22-XX**

#### A RESOLUTION OF THE CITY COUNCIL OF THE CITY OF FIREBAUGH APPROVING THE CITY OF FIREBAUGH'S BUDGET FOR FISCAL YEAR 2022 - 2023

WHEREAS, the City Staff has proposed to the City Council of the City of Firebaugh the attached Budget for fiscal year 2022 - 2023, which is incorporated herein by this reference; and

WHEREAS, it is the intention of the City Council to adopt said Budget as the City's budget for the fiscal year 2022 - 2023.

# NOW, THEREFORE, BE IT RESOLVED BY THE CITY COUNCIL OF THE CITY OF FIREBAUGH AS FOLLOWS:

That certain budget for the fiscal year July 1, 2022 - June 30, 2023, attached and on file in the office of the City Clerk entitled, "City of Firebaugh Budget – Fiscal Year 2022 - 2023", which is hereby referred to and incorporated herein by reference, is hereby adopted by the City Council of the City of Firebaugh as the Formal Annual Budget of the City of Firebaugh for the fiscal year July 1, 2022 - June 30, 2023.

The foregoing Resolution was approved and adopted by the City Council of the City of Firebaugh, on the 16<sup>th</sup> day of June 2022, by the following votes:

<b>AYES:</b>	<b>Board Members</b>	
NOES:	<b>Board Members</b>	
<b>ABSENT:</b>	<b>Board Members</b>	
ABSTAIN:	<b>Board Members</b>	
APPROVED		ATTEST
Brady Jenkins		Rita Lozano
Mayor		Deputy City Clerk

#### **CLERK'S CERTIFICATE**

I, Rita Lozano, Deputy City Clerk of the City of Firebaugh (the "City") certify that the foregoing resolution was duly passed and adopted at a regular meeting of the Firebaugh City Council held on June 16, 2022.

DATE:	June	22.	2022
D111 L.	Jane	~~,	

 Rita Lozano, Deputy City Clerk

## TABLE OF CONTENTS

City of Firebaugh Directory3
Total Summary of Funds
Revenue General Fund Budget 5
Revenue General Fund Percentage Budget
General Fund Salaries7
General Fund Expenses 8
General Fund Summary9-10
General Fund Revenue
004 - General Fund Parks
004 - General Fund Senior Center
004 - General Fund Elected Officials14
004 - General Fund Administration
004 - General Fund Police
004 - General Fund Fire17
004 - General Fund Code Enforcement
004 - General Fund Building and Inspections
004 - General Fund Public Works
004 - General Fund Planning and Zoning21
006 - Public Safety
008 - Law Enforcement
061 - Special Events
086 - Community Center25
STREET TOTAL BUDGETS
012 - Gas Tax27
013 - Road Maintenance Rehab
025 - Local Transportation Fund
028 - Transportation Department Act (TDA)
033 - Measure C-1
034 -Measure C-2
035 - Measure C-3
067 - Gas Tax
ENTERPRISE TOTAL BUDGETS35
016 - State Aid Aviation36
036 - Water Enterprise
037 - Water Capital Enterprise39
040 - Sewer Enterprise

## TABLE OF CONTENTS

041 - Sewer Capital Enterprise	42
043 - Light & Landscape	43
080 - Solid Waste	44
IMPACT FEE TOTALS	45
094 - Admin / Public Safety	46
095 - Sewer Impact	47
096 - Strom Drain Impact	48
097 - Traffice Impact	49
098 - Park / Rec Impact	50
099 - Water Impact	51
GRANT TOTAL BUDGETS	52
078 - Highway 33	53
127 - CML-5224-(023)-Pedestrian Walkway	54
129 - C-06-8124-210 Wastewater Treatment Plant Improvement	55
131 - 18-CDBG-Waterline Replacement	56
132 - Multi-Benefit Flood Management Project	57
133 - CARES Act Airport	58
134 - Tobacco Grant (Firebaugh Las Deltas)	. 59
135 - STPL 5224(025)	60
136 - 20-CDBG-12000 FIRE	61
137 - CML 5224(026) SAIPAN ALLEY	62
138 - CML 5224(027) J STREET	63
139 - 20 CDBG-CV1-030 FOOD BANK	64
140 - LOCAL EARLY ACTION PLANNING (LEAP)	65
	66
196 - SB170 PUBLIC SAFETY	67 68 .

# <u>City of Firebaugh – Directory</u>

City of Firebaugh 1133 "P" Street Firebaugh, CA 93622 559.659.2043 - Phone 559.659.3412 - Fax www.firebaugh.org

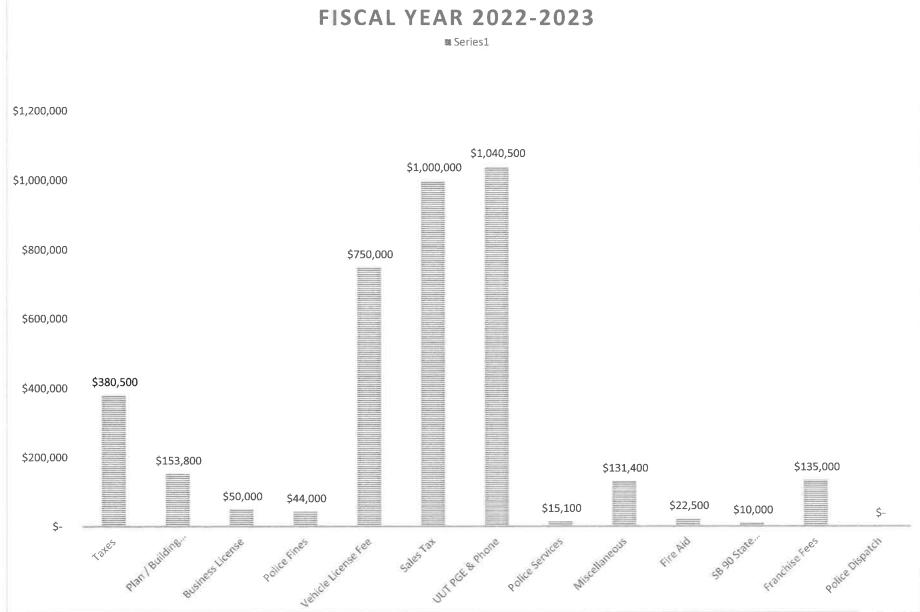
City Council meets every 1<sup>st</sup> and 3<sup>rd</sup> Monday of every month at Andrew Firebaugh Community Center 1655 13<sup>th</sup> Street, Firebaugh, CA 93622.

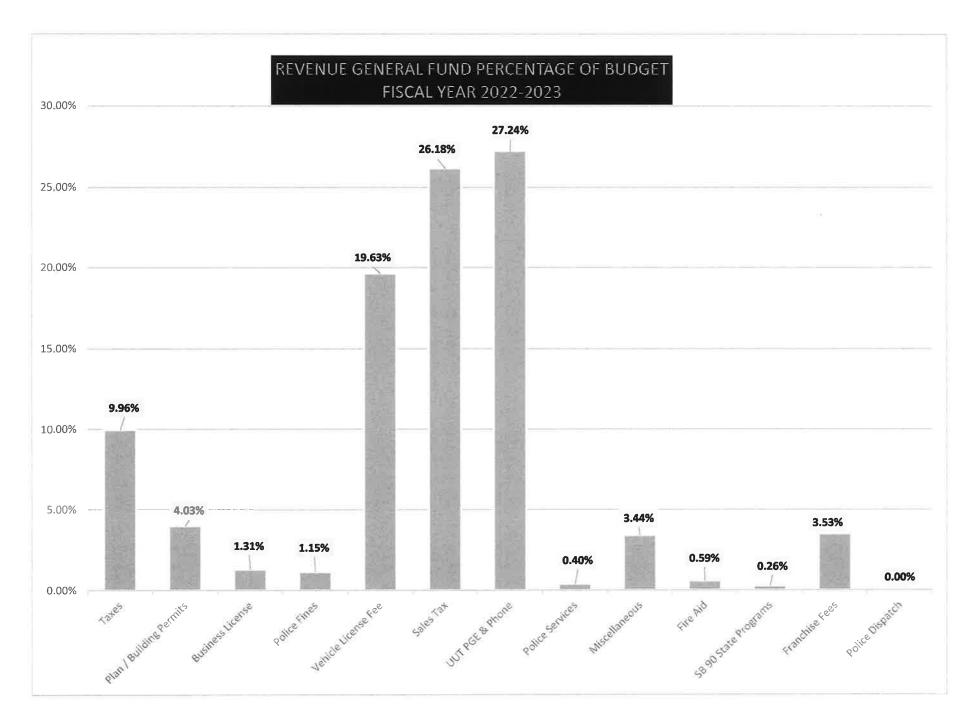
City Council	
Mayor, Brady Jenkins	Term Expires 2024
Mayor Pro-Tem, Felipe Perez	Term Expires 2022
Council Member, Dr. Marcia Sablan	Term Expires 2022
Council Member Elsa Lopez	Term Expires 2024
Council Member, Freddy Valdez	Term Expires 2024
<u>Departments</u>	
City Manager, Ben Gallegos	559.659.5905
bgallegos@firebaugh.org	
Finance Director, Pio Martin	559.659.5901
pmartin@firebaugh.org	
City Clerk, Rita Lozano	559.659.5904
rlozano@firebaugh.org	
Accounts Payable / Payroll, Nancy Vaca	559.659.5907
nvaca@firebaugh.org	
Building Department / Planning, Isabel Saldivar	559.659.5900
isaldivar@firebaugh.org	550 650 0040
Utility Billing, Rachel Lopez	559.659-2043
rlopez@firebaugh.org	550 650 5046
Accounts Receivable, Olga Flores	559.659.5846
oflores@firebaugh.org	EEO 407 0011
Senior Center, Anita Sanchez	559-407-8811
seniorcenter@firebaugh.org Police Chief, Salvador Raygoza	559.659.3051
Fire Chief, John Borboa	559.659.2073
Fire Chief, John Bordoa	339.039.2073
Contract Services	
City Attorney, James Sanchez, Lozano Smith Attorney at Law	559.431.5600
City Engineer, Mario Gouveia, Gouveia Engineering, Inc.	209.854.3300
City Planner, Karl Schoettler, Collins & Planning Consultants	559.734.8737
City Building Inspectors, CSG Consultants, INC.	559.659.5900

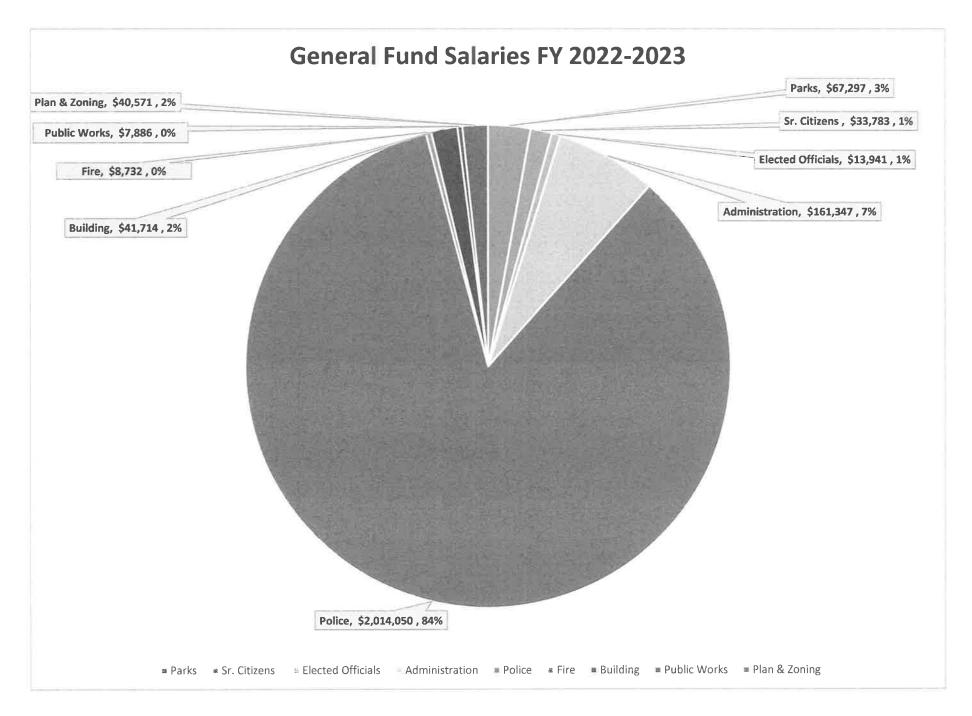
#### **Total Summary of Funds**

004 - General Fund	Funds	Revenue	Salaries	Expenses	Total Salaries and Expenses	Surplus / (Deficit)
109   Asset Forfits			2,389,320			
019 - Asset Forfitis   016 - Special Events   130,430   21,030   106,550   127,580   2,250   086 - Community Center   22,000   23,977   19,116   48,513   (23,513)   (23,513)   (23,513)   (23,513)   (23,513)   (23,513)   (23,513)   (23,513)   (23,513)   (23,513)   (23,513)   (23,513)   (23,513)   (23,513)   (23,513)   (23,513)   (23,513)   (23,513)   (23,513)   (23,513)   (23,513)   (23,513)   (23,513)   (23,513)   (23,513)   (23,513)   (23,513)   (23,513)   (23,513)   (23,513)   (23,513)   (23,513)   (23,513)   (23,513)   (23,513)   (23,513)   (23,513)   (23,513)   (23,513)   (23,513)   (23,513)   (23,513)   (23,513)   (23,513)   (23,513)   (23,513)   (23,513)   (23,513)   (23,513)   (23,513)   (23,513)   (23,513)   (23,513)   (23,513)   (23,513)   (23,513)   (23,513)   (23,513)   (23,513)   (23,513)   (23,513)   (23,513)   (23,513)   (23,513)   (23,513)   (23,513)   (23,513)   (23,513)   (23,513)   (23,513)   (23,513)   (23,513)   (23,513)   (23,513)   (23,513)   (23,513)   (23,513)   (23,513)   (23,513)   (23,513)   (23,513)   (23,513)   (23,513)   (23,513)   (23,513)   (23,513)   (23,513)   (23,513)   (23,513)   (23,513)   (23,513)   (23,513)   (23,513)   (23,513)   (23,513)   (23,513)   (23,513)   (23,513)   (23,513)   (23,513)   (23,513)   (23,513)   (23,513)   (23,513)   (23,513)   (23,513)   (23,513)   (23,513)   (23,513)   (23,513)   (23,513)   (23,513)   (23,513)   (23,513)   (23,513)   (23,513)   (23,513)   (23,513)   (23,513)   (23,513)   (23,513)   (23,513)   (23,513)   (23,513)   (23,513)   (23,513)   (23,513)   (23,513)   (23,513)   (23,513)   (23,513)   (23,513)   (23,513)   (23,513)   (23,513)   (23,513)   (23,513)   (23,513)   (23,513)   (23,513)   (23,513)   (23,513)   (23,513)   (23,513)   (23,513)   (23,513)   (23,513)   (23,513)   (23,513)   (23,513)   (23,513)   (23,513)   (23,513)   (23,513)   (23,513)   (23,513)   (23,513)   (23,513)   (23,513)   (23,513)   (23,513)   (23,513)   (23,513)   (23,513)   (23,513)   (23,513)   (23,513)   (23,513)   (23,513)   (23,513)   (23,513)   (23,513)		· ·	105 106	•		
1961   Special Events   130,430   21,030   106,550   127,580   28,350   28,369   28,369   28,369   28,369   28,369   28,369   28,348,513   23,215   28,369   28,369   28,369   28,369   28,369   28,369   28,369   28,369   28,369   28,369   28,369   28,369   28,369   28,369   28,369   28,369   28,369   28,369   28,369   28,369   28,369   28,369   28,369   28,369   28,369   28,369   28,369   28,369   28,369   28,369   28,369   28,369   28,369   28,369   28,369   28,369   28,369   28,369   28,369   28,369   28,369   28,369   28,369   28,369   28,369   28,369   28,369   28,369   28,369   28,369   28,369   28,369   28,369   28,369   28,369   28,369   28,369   28,369   28,369   28,369   28,369   28,369   28,369   28,369   28,369   28,369   28,369   28,369   28,369   28,369   28,369   28,369   28,369   28,369   28,369   28,369   28,369   28,369   28,369   28,369   28,369   28,369   28,369   28,369   28,369   28,369   28,369   28,369   28,369   28,369   28,369   28,369   28,369   28,369   28,369   28,369   28,369   28,369   28,369   28,369   28,369   28,369   28,369   28,369   28,369   28,369   28,369   28,369   28,369   28,369   28,369   28,369   28,369   28,369   28,369   28,369   28,369   28,369   28,369   28,369   28,369   28,369   28,369   28,369   28,369   28,369   28,369   28,369   28,369   28,369   28,369   28,369   28,369   28,369   28,369   28,369   28,369   28,369   28,369   28,369   28,369   28,369   28,369   28,369   28,369   28,369   28,369   28,369   28,369   28,369   28,369   28,369   28,369   28,369   28,369   28,369   28,369   28,369   28,369   28,369   28,369   28,369   28,369   28,369   28,369   28,369   28,369   28,369   28,369   28,369   28,369   28,369   28,369   28,369   28,369   28,369   28,369   28,369   28,369   28,369   28,369   28,369   28,369   28,369   28,369   28,369   28,369   28,369   28,369   28,369   28,369   28,369   28,369   28,369   28,369   28,369   28,369   28,369   28,369   28,369   28,369   28,369   28,369   28,369   28,369   28,369   28,369   28,369   28,369   28,369   28,369		100,500	105,100	130,091	243,777	(142,057)
		130.430	21.030	106 550	127 580	2.850
1012 - Gas Tax						
1912 - Gas Tax	ooo community contor					
13   Rosal Maintenance Rehab   179,943     179,943     179,943     2   2   2   2   2   2   2   2   2   2   2   2   2   2   2   2   2   2   2   2   2   2   2   2   2   2   2   2   2   2   2   2   2   2   2   2   2   2   2   2   2   2   2   2   2   2   2   2   2   2   2   2   2   2   2   2   2   2   2   2   2   2   2   2   2   2   2   2   2   2   2   2   2   2   2   2   2   2   2   2   2   2   2   2   2   2   2   2   2   2   2   2   2   2   2   2   2   2   2   2   2   2   2   2   2   2   2   2   2   2   2   2   2   2   2   2   2   2   2   2   2   2   2   2   2   2   2   2   2   2   2   2   2   2   2   2   2   2   2   2   2   2   2   2   2   2   2   2   2   2   2   2   2   2   2   2   2   2   2   2   2   2   2   2   2   2   2   2   2   2   2   2   2   2   2   2   2   2   2   2   2   2   2   2   2   2   2   2   2   2   2   2   2   2   2   2   2   2   2   2   2   2   2   2   2   2   2   2   2   2   2   2   2   2   2   2   2   2   2   2   2   2   2   2   2   2   2   2   2   2   2   2   2   2   2   2   2   2   2   2   2   2   2   2   2   2   2   2   2   2   2   2   2   2   2   2   2   2   2   2   2   2   2   2   2   2   2   2   2   2   2   2   2   2   2   2   2   2   2   2   2		4,000,00	2,544,055	2,152,500	4,077,133	(303,507)
13   Road Maintenance Rehab   179,943   - 179,943   179,943   - 8,660     - 8,660     - 8,660     - 8,660     - 8,660     - 8,660     - 8,660     - 8,660     - 8,660     - 8,660     - 8,660     - 8,660     - 8,660     - 8,660     - 8,660     - 8,660     - 8,660     - 8,660     - 8,660     - 8,660     - 6,482     6,482     6,482     6,482     6,482     6,482     6,482     6,482     6,482	012 - Gas Tax	151,689		91,300	91,300	60,389
1025   1026   Transportation Fund   8,662   27,651   101,572   245,656   303 - Measure C-1   188,210   98,326   52,956   151,282   33,938   303,408   303,408   303,619   77,258   64,822   1	013 - Road Maintenance Rehab	179,943				18
183, 200   183, 200   183, 200   183, 200   183, 200   183, 200   183, 200   183, 200   183, 200   183, 200   183, 200   183, 200   183, 200   183, 200   183, 200   183, 200   183, 200   183, 200   183, 200   183, 200   183, 200   183, 200   183, 200   183, 200   183, 200   183, 200   183, 200   183, 200   183, 200   183, 200   183, 200   183, 200   183, 200   183, 200   183, 200   183, 200   183, 200   183, 200   183, 200   183, 200   183, 200   183, 200   183, 200   183, 200   183, 200   183, 200   183, 200   183, 200   183, 200   183, 200   183, 200   183, 200   183, 200   183, 200   183, 200   183, 200   183, 200   183, 200   183, 200   183, 200   183, 200   183, 200   183, 200   183, 200   183, 200   183, 200   183, 200   183, 200   183, 200   183, 200   183, 200   183, 200   183, 200   183, 200   183, 200   183, 200   183, 200   183, 200   183, 200   183, 200   183, 200   183, 200   183, 200   183, 200   183, 200   183, 200   183, 200   183, 200   183, 200   183, 200   183, 200   183, 200   183, 200   183, 200   183, 200   183, 200   183, 200   183, 200   183, 200   183, 200   183, 200   183, 200   183, 200   183, 200   183, 200   183, 200   183, 200   183, 200   183, 200   183, 200   183, 200   183, 200   183, 200   183, 200   183, 200   183, 200   183, 200   183, 200   183, 200   183, 200   183, 200   183, 200   183, 200   183, 200   183, 200   183, 200   183, 200   183, 200   183, 200   183, 200   183, 200   183, 200   183, 200   183, 200   183, 200   183, 200   183, 200   183, 200   183, 200   183, 200   183, 200   183, 200   183, 200   183, 200   183, 200   183, 200   183, 200   183, 200   183, 200   183, 200   183, 200   183, 200   183, 200   183, 200   183, 200   183, 200   183, 200   183, 200   183, 200   183, 200   183, 200   183, 200   183, 200   183, 200   183, 200   183, 200   183, 200   183, 200   183, 200   183, 200   183, 200   183, 200   183, 200   183, 200   183, 200   183, 200   183, 200   183, 200   183, 200   183, 200   183, 200   183, 200   183, 200   183, 200   183, 200   183, 200	025 - Local Transportation Fund	8,662	2	7(4)		8,662
034 Measure C-2         6,482         -         503,363         503,363         503,363         (287,068)         (287,088)         (287,088)         (287,088)         (287,088)         (287,088)         (287,088)         (287,088)         (287,088)         (287,088)         (287,088)         (287,088)         (287,088)         (287,088)         (287,088)         (287,088)         (287,088)         (287,088)         (287,088)         (287,088)         (287,088)         (287,088)         (287,088)         (287,088)         (287,088)         (287,088)         (287,088)         (287,088)         (287,088)         (287,088)         (287,088)         (287,088)         (287,088)         (287,088)         (287,088)         (287,088)         (287,088)         (287,088)         (287,088)         (287,088)         (287,088)         (287,088)         (287,088)         (287,088)         (287,088)         (287,088)         (287,088)         (287,088)         (287,088)         (287,088)         (287,088)         (287,088)         (287,088)         (287,088)         (287,088)         (287,088)         (287,088)         (287,088)         (287,088)         (287,088)         (287,088)         (287,088)         (287,088)         (287,088)         (287,088)         (287,088)         (287,088)         (287,088)         (287,088)         (287,088)<	028 - Transportation Department Act (TDA)	349,208	75,921	27,651	103,572	245,636
16.25   16.29   16.29   16.29   16.29   16.29   16.29   16.20   17.25   16.29   17.25   16.29   17.25   16.29   17.25   16.29   17.25   16.29   17.25   16.29   17.25   16.29   17.25   16.29   17.25   16.29   17.25   16.29   17.25   17.25   17.25   17.25   17.25   17.25   17.25   17.25   17.25   17.25   17.25   17.25   17.25   17.25   17.25   17.25   17.25   17.25   17.25   17.25   17.25   17.25   17.25   17.25   17.25   17.25   17.25   17.25   17.25   17.25   17.25   17.25   17.25   17.25   17.25   17.25   17.25   17.25   17.25   17.25   17.25   17.25   17.25   17.25   17.25   17.25   17.25   17.25   17.25   17.25   17.25   17.25   17.25   17.25   17.25   17.25   17.25   17.25   17.25   17.25   17.25   17.25   17.25   17.25   17.25   17.25   17.25   17.25   17.25   17.25   17.25   17.25   17.25   17.25   17.25   17.25   17.25   17.25   17.25   17.25   17.25   17.25   17.25   17.25   17.25   17.25   17.25   17.25   17.25   17.25   17.25   17.25   17.25   17.25   17.25   17.25   17.25   17.25   17.25   17.25   17.25   17.25   17.25   17.25   17.25   17.25   17.25   17.25   17.25   17.25   17.25   17.25   17.25   17.25   17.25   17.25   17.25   17.25   17.25   17.25   17.25   17.25   17.25   17.25   17.25   17.25   17.25   17.25   17.25   17.25   17.25   17.25   17.25   17.25   17.25   17.25   17.25   17.25   17.25   17.25   17.25   17.25   17.25   17.25   17.25   17.25   17.25   17.25   17.25   17.25   17.25   17.25   17.25   17.25   17.25   17.25   17.25   17.25   17.25   17.25   17.25   17.25   17.25   17.25   17.25   17.25   17.25   17.25   17.25   17.25   17.25   17.25   17.25   17.25   17.25   17.25   17.25   17.25   17.25   17.25   17.25   17.25   17.25   17.25   17.25   17.25   17.25   17.25   17.25   17.25   17.25   17.25   17.25   17.25   17.25   17.25   17.25   17.25   17.25   17.25   17.25   17.25   17.25   17.25   17.25   17.25   17.25   17.25   17.25   17.25   17.25   17.25   17.25   17.25   17.25   17.25   17.25   17.25   17.25   17.25   17.25   17.25   17.25   17.25   17.25   17.25   17.25   17.2	033 - Measure C-1	185,210	98,326	52,956	151,282	33,928
1,10,40	034 -Measure C-2	6,482		1.54	-	6,482
1,170,530			*			
1016 - State Aid Aviation	067 - Gas Tax					
Water Enterprise   2,076,330   575,198   1,429,843   2,005,041   71,289   1,377   1,480   1,490,115   1,490,115   1,490,115   1,490,115   1,490,115   1,490,115   1,490,115   1,490,115   1,490,115   1,490,115   1,490,115   1,490,115   1,490,115   1,490,115   1,490,115   1,490,115   1,490,115   1,490,115   1,490,115   1,490,115   1,490,115   1,490,115   1,490,115   1,490,115   1,490,115   1,490,115   1,490,115   1,490,115   1,490,115   1,490,115   1,490,115   1,490,115   1,490,115   1,490,115   1,490,115   1,490,115   1,490,115   1,490,115   1,490,115   1,490,115   1,490,115   1,490,115   1,490,115   1,490,115   1,490,115   1,490,115   1,490,115   1,490,115   1,490,115   1,490,115   1,490,115   1,490,115   1,490,115   1,490,115   1,490,115   1,490,115   1,490,115   1,490,115   1,490,115   1,490,115   1,490,115   1,490,115   1,490,115   1,490,115   1,490,115   1,490,115   1,490,115   1,490,115   1,490,115   1,490,115   1,490,115   1,490,115   1,490,115   1,490,115   1,490,115   1,490,115   1,490,115   1,490,115   1,490,115   1,490,115   1,490,115   1,490,115   1,490,115   1,490,115   1,490,115   1,490,115   1,490,115   1,490,115   1,490,115   1,490,115   1,490,115   1,490,115   1,490,115   1,490,115   1,490,115   1,490,115   1,490,115   1,490,115   1,490,115   1,490,115   1,490,115   1,490,115   1,490,115   1,490,115   1,490,115   1,490,115   1,490,115   1,490,115   1,490,115   1,490,115   1,490,115   1,490,115   1,490,115   1,490,115   1,490,115   1,490,115   1,490,115   1,490,115   1,490,115   1,490,115   1,490,115   1,490,115   1,490,115   1,490,115   1,490,115   1,490,115   1,490,115   1,490,115   1,490,115   1,490,115   1,490,115   1,490,115   1,490,115   1,490,115   1,490,115   1,490,115   1,490,115   1,490,115   1,490,115   1,490,115   1,490,115   1,490,115   1,490,115   1,490,115   1,490,115   1,490,115   1,490,115   1,490,115   1,490,115   1,490,115   1,490,115   1,490,115   1,490,115   1,490,115   1,490,115   1,490,115   1,490,115   1,490,115   1,490,115   1,490,115   1,490,115   1,490,115   1,490,115		1,170,530	217,885	888,833	1,106,718	63,812
Water Enterprise   2,076,330   575,198   1,429,843   2,005,041   71,289   1,377   1,480   1,490,115   1,490,115   1,490,115   1,490,115   1,490,115   1,490,115   1,490,115   1,490,115   1,490,115   1,490,115   1,490,115   1,490,115   1,490,115   1,490,115   1,490,115   1,490,115   1,490,115   1,490,115   1,490,115   1,490,115   1,490,115   1,490,115   1,490,115   1,490,115   1,490,115   1,490,115   1,490,115   1,490,115   1,490,115   1,490,115   1,490,115   1,490,115   1,490,115   1,490,115   1,490,115   1,490,115   1,490,115   1,490,115   1,490,115   1,490,115   1,490,115   1,490,115   1,490,115   1,490,115   1,490,115   1,490,115   1,490,115   1,490,115   1,490,115   1,490,115   1,490,115   1,490,115   1,490,115   1,490,115   1,490,115   1,490,115   1,490,115   1,490,115   1,490,115   1,490,115   1,490,115   1,490,115   1,490,115   1,490,115   1,490,115   1,490,115   1,490,115   1,490,115   1,490,115   1,490,115   1,490,115   1,490,115   1,490,115   1,490,115   1,490,115   1,490,115   1,490,115   1,490,115   1,490,115   1,490,115   1,490,115   1,490,115   1,490,115   1,490,115   1,490,115   1,490,115   1,490,115   1,490,115   1,490,115   1,490,115   1,490,115   1,490,115   1,490,115   1,490,115   1,490,115   1,490,115   1,490,115   1,490,115   1,490,115   1,490,115   1,490,115   1,490,115   1,490,115   1,490,115   1,490,115   1,490,115   1,490,115   1,490,115   1,490,115   1,490,115   1,490,115   1,490,115   1,490,115   1,490,115   1,490,115   1,490,115   1,490,115   1,490,115   1,490,115   1,490,115   1,490,115   1,490,115   1,490,115   1,490,115   1,490,115   1,490,115   1,490,115   1,490,115   1,490,115   1,490,115   1,490,115   1,490,115   1,490,115   1,490,115   1,490,115   1,490,115   1,490,115   1,490,115   1,490,115   1,490,115   1,490,115   1,490,115   1,490,115   1,490,115   1,490,115   1,490,115   1,490,115   1,490,115   1,490,115   1,490,115   1,490,115   1,490,115   1,490,115   1,490,115   1,490,115   1,490,115   1,490,115   1,490,115   1,490,115   1,490,115   1,490,115   1,490,115   1,490,115	Old Character Add Assisting	25.060	14765	20,600	51 161	(10 (04)
O37   Water Capital Enterprise   1,678,500   653,261   752,854   1,406,115   272,385   040 - Sewer Enterprise   1,678,500   377,655   15,354   53,119   10,181   043 - Light & Landscape   503,656   66,234   423,715   489,949   15,707   080 - Solid Waste   503,656   66,234   423,715   489,949   15,707   080 - Solid Waste   7,359,646   1,347,224   2,661,465   4,008,690   350,956   094 - Administration / Safety Impact Fees   -   310,000   310,000   70,000   70,000   70,000   70,000   70,000   70,000   70,000   70,000   70,000   70,000   70,000   70,000   70,000   70,000   70,000   70,000   70,000   70,000   70,000   70,000   70,000   70,000   70,000   70,000   70,000   70,000   70,000   70,000   70,000   70,000   70,000   70,000   70,000   70,000   70,000   70,000   70,000   70,000   70,000   70,000   70,000   70,000   70,000   70,000   70,000   70,000   70,000   70,000   70,000   70,000   70,000   70,000   70,000   70,000   70,000   70,000   70,000   70,000   70,000   70,000   70,000   70,000   70,000   70,000   70,000   70,000   70,000   70,000   70,000   70,000   70,000   70,000   70,000   70,000   70,000   70,000   70,000   70,000   70,000   70,000   70,000   70,000   70,000   70,000   70,000   70,000   70,000   70,000   70,000   70,000   70,000   70,000   70,000   70,000   70,000   70,000   70,000   70,000   70,000   70,000   70,000   70,000   70,000   70,000   70,000   70,000   70,000   70,000   70,000   70,000   70,000   70,000   70,000   70,000   70,000   70,000   70,000   70,000   70,000   70,000   70,000   70,000   70,000   70,000   70,000   70,000   70,000   70,000   70,000   70,000   70,000   70,000   70,000   70,000   70,000   70,000   70,000   70,000   70,000   70,000   70,000   70,000   70,000   70,000   70,000   70,000   70,000   70,000   70,000   70,000   70,000   70,000   70,000   70,000   70,000   70,000   70,000   70,000   70,000   70,000   70,000   70,000   70,000   70,000   70,000   70,000   70,000   70,000   70,000   70,000   70,000   70,000   70,000   70,000   70,000   70,000   70,000   70			-		· ·	
040 - Sewer Enterprise	*	2,070,330				
1,18   1,18   1,18   1,18   1,18   1,18   1,18   1,18   1,18   1,18   1,18   1,18   1,18   1,18   1,18   1,18   1,18   1,18   1,18   1,18   1,18   1,18   1,18   1,18   1,18   1,18   1,18   1,18   1,18   1,18   1,18   1,18   1,18   1,18   1,18   1,18   1,18   1,18   1,18   1,18   1,18   1,18   1,18   1,18   1,18   1,18   1,18   1,18   1,18   1,18   1,18   1,18   1,18   1,18   1,18   1,18   1,18   1,18   1,18   1,18   1,18   1,18   1,18   1,18   1,18   1,18   1,18   1,18   1,18   1,18   1,18   1,18   1,18   1,18   1,18   1,18   1,18   1,18   1,18   1,18   1,18   1,18   1,18   1,18   1,18   1,18   1,18   1,18   1,18   1,18   1,18   1,18   1,18   1,18   1,18   1,18   1,18   1,18   1,18   1,18   1,18   1,18   1,18   1,18   1,18   1,18   1,18   1,18   1,18   1,18   1,18   1,18   1,18   1,18   1,18   1,18   1,18   1,18   1,18   1,18   1,18   1,18   1,18   1,18   1,18   1,18   1,18   1,18   1,18   1,18   1,18   1,18   1,18   1,18   1,18   1,18   1,18   1,18   1,18   1,18   1,18   1,18   1,18   1,18   1,18   1,18   1,18   1,18   1,18   1,18   1,18   1,18   1,18   1,18   1,18   1,18   1,18   1,18   1,18   1,18   1,18   1,18   1,18   1,18   1,18   1,18   1,18   1,18   1,18   1,18   1,18   1,18   1,18   1,18   1,18   1,18   1,18   1,18   1,18   1,18   1,18   1,18   1,18   1,18   1,18   1,18   1,18   1,18   1,18   1,18   1,18   1,18   1,18   1,18   1,18   1,18   1,18   1,18   1,18   1,18   1,18   1,18   1,18   1,18   1,18   1,18   1,18   1,18   1,18   1,18   1,18   1,18   1,18   1,18   1,18   1,18   1,18   1,18   1,18   1,18   1,18   1,18   1,18   1,18   1,18   1,18   1,18   1,18   1,18   1,18   1,18   1,18   1,18   1,18   1,18   1,18   1,18   1,18   1,18   1,18   1,18   1,18   1,18   1,18   1,18   1,18   1,18   1,18   1,18   1,18   1,18   1,18   1,18   1,18   1,18   1,18   1,18   1,18   1,18   1,18   1,18   1,18   1,18   1,18   1,18   1,18   1,18   1,18   1,18   1,18   1,18   1,18   1,18   1,18   1,18   1,18   1,18   1,18   1,18   1,18   1,18   1,18   1,18   1,18   1,18   1,18   1,18   1,18   1,18   1,18   1,18   1,18		1 678 500				
1043 - Light & Landscape   63,300   37,765   15,354   33,119   10,181	*	1,070,500	055,201	752,654	1,400,113	272,565
15.00		63 300	37 765	15 354	53 119	10 181
1,347,224   2,661,465   4,008,690   350,956						
094 - Administration / Safety Impact Fees         -         310,000         310,000         (310,000)           095 - Sewer Impact Fees         -         70,000         70,000         (70,000)           096 - Strom Drain Impact Fees         -         -         80,000         80,000         (80,000)           097 - Traffic Impact Fees         -         -         257,000         257,000         (257,000)           098 - Park & Rec. Impact Fees         -         -         445,000         445,000         (445,000)           099 - Water Impact Fees         -         -         140,000         140,000         (140,000)           078 - Highway 33         1,768,349         1,768,349         1,302,000         (1,302,000)           078 - Highway 33         1,768,349         1,768,349         -         -           127 - CML-5224-(023)-Pedestrian Walkway         67,817         -         67,817         -         -           129 - C-06-8124-210 Wastewater Treatment         6,731,794         -         67,817         -         -         -         -           131 - 18-CDBG-Waterline Replacement         2,350,000         -         2,350,000         -         -         -         -         -         -         -         -						
095 - Sewer Impact Fees         -         -         70,000         70,000         (70,000)           096 - Strom Drain Impact Fees         -         -         80,000         80,000         (80,000)           097 - Traffic Impact Fees         -         -         257,000         257,000         (257,000)           098 - Park & Rec. Impact Fees         -         -         445,000         445,000         (445,000)           099 - Water Impact Fees         -         -         1,302,000         1302,000         (140,000)           078 - Highway 33         1,768,349         1,768,349         1,768,349         -         -           127 - CML-5224-(023)-Pedestrian Walkway         67,817         -         67,817         -         -           129 - COG-6-8124-210 Wastewater Treatment         6,731,794         -         6,731,794         -         -           131 - 18-CDBG-Waterline Replacement         2,350,000         -         2,350,000         -         -           132 - Multi-Benefit Flood Management Project         349,849         -         349,849         -         -           133 - CARES Act Airport         20,000         -         2,000         -         -           134 - Tobacco Grant (Firebaugh Las Deltas)		4,557,646	1,547,224	2,001,405	1,000,000	550,750
095 - Sewer Impact Fees         -         -         70,000         70,000         (70,000)           096 - Strom Drain Impact Fees         -         -         80,000         80,000         (80,000)           097 - Traffic Impact Fees         -         -         257,000         257,000         (257,000)           098 - Park & Rec. Impact Fees         -         -         445,000         445,000         (445,000)           099 - Water Impact Fees         -         -         1,302,000         1302,000         (140,000)           078 - Highway 33         1,768,349         1,768,349         1,768,349         -         -           127 - CML-5224-(023)-Pedestrian Walkway         67,817         -         67,817         -         -           129 - COG-6-8124-210 Wastewater Treatment         6,731,794         -         6,731,794         -         -           131 - 18-CDBG-Waterline Replacement         2,350,000         -         2,350,000         -         -           132 - Multi-Benefit Flood Management Project         349,849         -         349,849         -         -           133 - CARES Act Airport         20,000         -         2,000         -         -           134 - Tobacco Grant (Firebaugh Las Deltas)	094 - Administration / Safety Impact Fees			310,000	310,000	(310,000)
097 - Traffic Impact Fees         -         257,000         257,000         (257,000)           098 - Park & Rec. Impact Fees         -         -         445,000         445,000         (445,000)         (140,000)         (140,000)         (140,000)         (140,000)         (140,000)         (140,000)         (140,000)         (140,000)         (140,000)         (140,000)         (140,000)         (140,000)         (140,000)         (140,000)         (140,000)         (140,000)         (140,000)         (140,000)         (140,000)         (140,000)         (140,000)         (140,000)         (140,000)         (140,000)         (140,000)         (140,000)         (140,000)         (140,000)         (140,000)         (140,000)         (140,000)         (140,000)         (140,000)         (140,000)         (140,000)         (140,000)         (140,000)         (140,000)         (140,000)         (140,000)         (141,000)         (140,000)         (141,000)         (140,000)         (141,000)         (140,000)         (141,000)         (141,000)         (141,000)         (141,000)         (141,000)         (141,000)         (141,000)         (141,000)         (141,000)         (141,000)         (141,000)         (141,000)         (141,000)         (141,000)         (141,000)         (141,000)         (141,000)         (1		-	3		70,000	(70,000)
098 - Park & Rec. Impact Fees         -         -         445,000 145,000 140,000         (445,000) (140,000)           099 - Water Impact Fees         -         -         140,000         140,000         (140,000)           078 - Highway 33         1,768,349         1,768,349         1,768,349         -         -           127 - CML-5224-(023)-Pedestrian Walkway         67,817         -         67,817         -         67,817         -         -         -         -         -         -         -         -         -         -         -         -         -         -         -         -         -         -         -         -         -         -         -         -         -         -         -         -         -         -         -         -         -         -         -         -         -         -         -         -         -         -         -         -         -         -         -         -         -         -         -         -         -         -         -         -         -         -         -         -         -         -         -         -         -         -         -         -         -         -         <	096 - Strom Drain Impact Fees	· ·		80,000	80,000	(80,000)
140,000   140,000   140,000   140,000   140,000   140,000   140,000   140,000   140,000   140,000   140,000   140,000   140,000   140,000   140,000   140,000   140,000   140,000   140,000   140,000   140,000   140,000   140,000   140,000   140,000   140,000   140,000   140,000   140,000   140,000   140,000   140,000   140,000   140,000   140,000   140,000   140,000   140,000   140,000   140,000   140,000   140,000   140,000   140,000   140,000   140,000   140,000   140,000   140,000   140,000   140,000   140,000   140,000   140,000   140,000   140,000   140,000   140,000   140,000   140,000   140,000   140,000   140,000   140,000   140,000   140,000   140,000   140,000   140,000   140,000   140,000   140,000   140,000   140,000   140,000   140,000   140,000   140,000   140,000   140,000   140,000   140,000   140,000   140,000   140,000   140,000   140,000   140,000   140,000   140,000   140,000   140,000   140,000   140,000   140,000   140,000   140,000   140,000   140,000   140,000   140,000   140,000   140,000   140,000   140,000   140,000   140,000   140,000   140,000   140,000   140,000   140,000   140,000   140,000   140,000   140,000   140,000   140,000   140,000   140,000   140,000   140,000   140,000   140,000   140,000   140,000   140,000   140,000   140,000   140,000   140,000   140,000   140,000   140,000   140,000   140,000   140,000   140,000   140,000   140,000   140,000   140,000   140,000   140,000   140,000   140,000   140,000   140,000   140,000   140,000   140,000   140,000   140,000   140,000   140,000   140,000   140,000   140,000   140,000   140,000   140,000   140,000   140,000   140,000   140,000   140,000   140,000   140,000   140,000   140,000   140,000   140,000   140,000   140,000   140,000   140,000   140,000   140,000   140,000   140,000   140,000   140,000   140,000   140,000   140,000   140,000   140,000   140,000   140,000   140,000   140,000   140,000   140,000   140,000   140,000   140,000   140,000   140,000   140,000   140,000   140,000   140,000   140,000   140,000   140,	097 - Traffic Impact Fees	5	3	257,000	257,000	(257,000)
- 1,302,000 1,302,000 (1,302,000)  078 - Highway 33 1,768,349 1,768,349 1,768,349	098 - Park & Rec. Impact Fees	*	*	445,000	445,000	(445,000)
1,768,349   1,768,349   1,768,349   1,768,349   1,768,349   1,768,349   1,768,349   1,768,349   1,768,17   - 67,817   - 67,817   - 67,817   - 67,817   - 67,817   - 67,817   - 67,817   - 67,817   - 67,817   - 67,817   - 67,817   - 67,817   - 67,817   - 67,817   - 67,817   - 67,817   - 67,817   - 67,817   - 67,817   - 67,817   - 67,817   - 67,817   - 67,817   - 67,817   - 67,817   - 67,817   - 67,817   - 67,817   - 67,817   - 67,817   - 67,817   - 67,817   - 67,817   - 67,817   - 67,817   - 67,817   - 67,817   - 67,817   - 67,817   - 67,817   - 67,817   - 67,817   - 67,817   - 67,817   - 67,817   - 67,817   - 67,817   - 67,817   - 67,817   - 67,817   - 67,817   - 67,817   - 67,817   - 67,817   - 67,817   - 67,817   - 67,817   - 67,817   - 67,817   - 67,817   - 67,817   - 67,817   - 67,817   - 67,817   - 67,817   - 67,817   - 67,817   - 67,817   - 67,817   - 67,817   - 67,817   - 67,817   - 67,817   - 67,817   - 67,817   - 67,817   - 67,817   - 67,817   - 67,817   - 67,817   - 67,817   - 67,817   - 67,817   - 67,817   - 67,817   - 67,817   - 67,817   - 67,817   - 67,817   - 67,817   - 67,817   - 67,817   - 67,817   - 67,817   - 67,817   - 67,817   - 67,817   - 67,817   - 67,817   - 67,817   - 67,817   - 67,817   - 67,817   - 67,817   - 67,817   - 67,817   - 67,817   - 67,817   - 67,817   - 67,817   - 67,817   - 67,817   - 67,817   - 67,817   - 67,817   - 67,817   - 67,817   - 67,817   - 67,817   - 67,817   - 67,817   - 67,817   - 67,817   - 67,817   - 67,817   - 67,817   - 67,817   - 67,817   - 67,817   - 67,817   - 67,817   - 67,817   - 67,817   - 67,817   - 67,817   - 67,817   - 67,817   - 67,817   - 67,817   - 67,817   - 67,817   - 67,817   - 67,817   - 67,817   - 67,817   - 67,817   - 67,817   - 67,817   - 67,817   - 67,817   - 67,817   - 67,817   - 67,817   - 67,817   - 67,817   - 67,817   - 67,817   - 67,817   - 67,817   - 67,817   - 67,817   - 67,817   - 67,817   - 67,817   - 67,817   - 67,817   - 67,817   - 67,817   - 67,817   - 67,817   - 67,817   - 67,817   - 67,817   - 67,817   - 67,817   - 67,817   -	099 - Water Impact Fees			140,000	140,000	(140,000)
127 - CML-5224-(023)-Pedestrian Walkway 129 - C-06-8124-210 Wastewater Treatment Plant Improvement 131 - 18-CDBG-Waterline Replacement 2,350,000 - 2,350,000 - 2,350,000 - 2,350,000 - 2,350,000 - 2,350,000 - 349,849 - 349,849 - 349,849 - 349,849 - 349,849 - 349,849 - 349,849 - 349,849 - 349,849 - 349,849 - 349,849 - 36,731,794 - 6,731,794 - 6,731,794 - 6,731,794 - 6,731,794 - 6,731,794 - 6,731,794 - 7,350,000 - 2,350,000 - 2,350,000 - 2,000 - 2,000 - 2,000 - 2,000 - 2,000 - 2,000 - 2,000 - 2,000 - 2,000 - 2,000 - 2,000 - 2,000 - 2,000 - 2,000 - 2,000 - 2,000 - 2,000 - 2,000 - 2,000 - 2,000 - 2,000 - 2,000 - 2,000,000 - 2,000,000 - 2,000,000 - 2,000,000 - 2,000,000 - 2,000,000 - 2,000,000 - 2,000,000 - 2,000,000 - 2,000,000 - 2,000,000		*		1,302,000	1,302,000	(1,302,000)
129 - C-06-8124-210 Wastewater Treatment	078 - Highway 33	1,768,349		1,768,349		3 <b>2</b> 0
Plant Improvement 131 - 18-CDBG-Waterline Replacement 2,350,000 - 2,350,000 - 2,350,000 - 2,350,000 - 2,350,000 - 2,350,000 - 349,849 - 349,849 - 349,849 - 349,849 - 349,849 - 349,849 - 349,849 - 349,849 - 349,849 - 349,849 - 349,849 - 349,849 - 349,849 - 349,849 - 349,849 - 349,849 - 349,849 - 349,849 - 349,849 - 349,849 - 349,849 - 349,849 - 349,849 - 349,849 - 349,849 - 349,849 - 349,849 - 349,849 - 349,849 - 349,849 - 349,849 - 349,849 - 349,849 - 349,849 - 349,849 - 349,849 - 349,849 - 349,849 - 349,849 - 349,849 - 349,849 - 349,849 - 349,849 - 349,849 - 349,849 - 349,849 - 349,849 - 349,849 - 349,849 - 349,849 - 349,849 - 349,849 - 349,849 - 349,849 - 349,849 - 349,849 - 349,849 - 349,849 - 349,849 - 349,849 - 349,849 - 349,849 - 349,849 - 349,849 - 349,849 - 349,849 - 349,849 - 349,849 - 349,849 - 349,849 - 349,849 - 349,849 - 349,849 - 349,849 - 349,849 - 349,849 - 349,849 - 349,849 - 349,849 - 349,849 - 349,849 - 349,849 - 349,849 - 349,849 - 349,849 - 349,849 - 349,849 - 349,849 - 349,849 - 349,849 - 349,849 - 349,849 - 349,849 - 349,849 - 349,849 - 349,849 - 349,849 - 349,849 - 349,849 - 349,849 - 349,849 - 349,849 - 349,849 - 349,849 - 349,849 - 349,849 - 349,849 - 349,849 - 349,849 - 349,849 - 349,849 - 349,849 - 349,849 - 349,849 - 349,849 - 349,849 - 349,849 - 349,849 - 349,849 - 349,849 - 349,849 - 349,849 - 349,849 - 349,849 - 349,849 - 349,849 - 349,849 - 349,849 - 349,849 - 349,849 - 349,849 - 349,849 - 349,849 - 349,849 - 349,849 - 349,849 - 349,849 - 349,849 - 349,849 - 349,849 - 349,849 - 349,849 - 349,849 - 349,849 - 349,849 - 349,849 - 349,849 - 349,849 - 349,849 - 349,849 - 349,849 - 349,849 - 349,849 - 349,849 - 349,849 - 349,849 - 349,849 - 349,849 - 349,849 - 349,849 - 349,849 - 349,849 - 349,849 - 349,849 - 349,849 - 349,849 - 349,849 - 349,849 - 349,849 - 349,849 - 349,849 - 349,849 - 349,849 - 349,849 - 349,849 - 349,849 - 349,849 - 349,849 - 349,849 - 349,849 - 349,849 - 349,849 - 349,849 - 349,849 - 349,849 - 349,849 - 349,849 - 349,849 - 349,849 - 349,849 - 349,849 - 349,849 -	127 - CML-5224-(023)-Pedestrian Walkway	67,817	¥	67,817		(A)
Plant improvement  131 - 18-CDBG-Waterline Replacement  2,350,000  - 2,350,000  - 2,350,000  - 349,849  - 349,849  - 349,849  - 3349,849  - 20,000  - 20,000  - 20,000  - 20,000  - 270,000  - 270,000  - 270,000  - 270,000  - 270,000  - 270,000  - 270,000  - 270,000  - 3,500,000  - 3,500,000  - 3,500,000  - 3,500,000  - 3,500,000  - 3,500,000  - 3,500,000  - 3,500,000  - 3,500,000  - 3,500,000  - 3,500,000  - 3,500,000  - 3,500,000  - 3,500,000  - 3,500,000  - 3,500,000  - 3,500,000  - 3,500,000  - 3,500,000  - 3,500,000  - 3,500,000  - 3,500,000  - 3,500,000  - 3,500,000  - 3,500,000  - 3,500,000  - 3,500,000  - 3,500,000  - 3,500,000  - 3,500,000  - 3,500,000  - 3,500,000  - 3,500,000  - 3,500,000  - 3,500,000  - 3,500,000  - 3,500,000  - 3,500,000  - 3,500,000  - 3,500,000  - 3,500,000  - 3,500,000  - 3,500,000  - 3,500,000  - 3,500,000  - 3,500,000  - 3,500,000  - 3,500,000  - 3,500,000  - 3,500,000  - 3,500,000  - 3,500,000  - 3,500,000  - 3,500,000  - 3,500,000  - 3,500,000  - 3,500,000  - 3,500,000  - 3,500,000  - 3,500,000  - 3,500,000  - 3,500,000  - 3,500,000  - 3,500,000  - 3,500,000  - 3,500,000  - 3,500,000  - 3,500,000  - 3,500,000  - 3,500,000  - 3,500,000  - 3,500,000  - 3,500,000  - 3,500,000  - 3,500,000  - 3,500,000  - 3,500,000  - 3,500,000  - 3,500,000  - 3,500,000  - 3,500,000  - 3,500,000  - 3,500,000  - 3,500,000  - 3,500,000  - 3,500,000  - 3,500,000  - 3,500,000  - 3,500,000  - 3,500,000  - 3,500,000  - 3,500,000  - 3,500,000  - 3,500,000  - 3,500,000  - 3,500,000  - 3,500,000  - 3,500,000  - 3,500,000  - 3,500,000  - 3,500,000  - 3,500,000  - 3,500,000  - 3,500,000  - 3,500,000  - 3,500,000  - 3,500,000  - 3,500,000  - 3,500,000  - 3,500,000  - 3,500,000  - 3,500,000  - 3,500,000  - 3,500,000  - 3,500,000  - 3,500,000  - 3,500,000  - 3,500,000  - 3,500,000  - 3,500,000  - 3,500,000  - 3,500,000  - 3,500,000  - 3,500,000  - 3,500,000  - 3,500,000  - 3,500,000  - 3,500,000  - 3,500,000  - 3,500,000  - 3,500,000  - 3,500,000  - 3,500,000  - 3,500,000  - 3,500,000  - 3,500,000  - 3,500,000		6.731.794		6.731.794		
132 - Multi-Benefit Flood Management Project   349,849   - 349,849   - 349,849   - 133 - CARES Act Airport   20,000   - 20,000   - 20,000   - 20,000   - 20,000   - 20,000   - 20,000   - 20,000   - 20,000   - 20,000   - 20,000   - 20,000   - 20,000   - 20,000   - 20,000   - 20,000   - 20,000   - 20,000   - 20,000   - 20,000   - 20,000   - 20,000   - 20,000   - 20,000   - 20,000   - 20,000   - 20,000   - 20,000   - 20,000   - 20,000,000   - 20,000,000   - 20,000,000   - 20,000,000   - 20,000,000   - 20,000,000   - 20,000,000   - 20,000,000   - 20,000,000   - 20,000,000   - 20,000,000   - 20,000,000   - 20,000,000   - 20,000,000   - 20,000,000   - 20,000,000   - 20,000,000   - 20,000,000   - 20,000,000   - 20,000,000   - 20,000,000   - 20,000,000   - 20,000,000   - 20,000,000   - 20,000,000   - 20,000,000   - 20,000,000   - 20,000,000   - 20,000,000   - 20,000,000   - 20,000,000   - 20,000,000   - 20,000,000   - 20,000,000   - 20,000,000   - 20,000,000   - 20,000,000   - 20,000,000   - 20,000,000   - 20,000,000   - 20,000,000   - 20,000,000   - 20,000,000   - 20,000,000   - 20,000,000   - 20,000,000   - 20,000,000   - 20,000,000   - 20,000,000   - 20,000,000   - 20,000,000   - 20,000,000   - 20,000,000   - 20,000,000   - 20,000,000   - 20,000,000   - 20,000,000   - 20,000,000   - 20,000,000   - 20,000,000   - 20,000,000   - 20,000,000   - 20,000,000   - 20,000,000   - 20,000,000   - 20,000,000   - 20,000,000   - 20,000,000   - 20,000,000   - 20,000,000   - 20,000,000   - 20,000,000   - 20,000,000   - 20,000,000   - 20,000,000   - 20,000,000   - 20,000,000   - 20,000,000   - 20,000,000   - 20,000,000   - 20,000,000   - 20,000,000   - 20,000,000   - 20,000,000   - 20,000,000   - 20,000,000   - 20,000,000   - 20,000,000   - 20,000,000   - 20,000,000   - 20,000,000   - 20,000,000   - 20,000,000   - 20,000,000   - 20,000,000   - 20,000,000   - 20,000,000   - 20,000,000   - 20,000,000   - 20,000,000   - 20,000,000   - 20,000,000   - 20,000,000   - 20,000,000   - 20,000,000   - 20,000,000   - 20,000,000   - 20,000,000		0,752,771				
133 - CARES Act Airport   20,000   - 20,000   - 20,000   - 134 - Tobacco Grant (Firebaugh Las Deltas)   81,215   72,715   8,500   - 135 - STPL 5224(025)   270,000   - 270,000   - 270,000   - 3,500,000   - 3,500,000   - 3,500,000   - 3,500,000   - 137 - CML 5224(026) SAIPAN ALLEY   55,000   - 55,000   - 55,000   - 138 - CML 5224(027) J STREET   54,072   - 54,072   - 54,072   - 139 - 20 CDBG-CV1-030 FOOD BANK   18,500   - 18,500   - 18,500   - 18,500   - 18,500   - 140 - LOCAL EARLY ACTION PLANNING (LEAP)   18,500   - 18,500   - 18,500   - 199 - PD Court House   1,200,000   1,200,000   1,200,000   1,200,000   1,200,000   1,200,000   1,200,000   1,200,000   1,200,000   1,200,000   1,200,000   1,200,000   1,200,000   1,200,000   1,200,000   1,200,000   1,200,000   1,200,000   1,200,000   1,200,000   1,200,000   1,200,000   1,200,000   1,200,000   1,200,000   1,200,000   1,200,000   1,200,000   1,200,000   1,200,000   1,200,000   1,200,000   1,200,000   1,200,000   1,200,000   1,200,000   1,200,000   1,200,000   1,200,000   1,200,000   1,200,000   1,200,000   1,200,000   1,200,000   1,200,000   1,200,000   1,200,000   1,200,000   1,200,000   1,200,000   1,200,000   1,200,000   1,200,000   1,200,000   1,200,000   1,200,000   1,200,000   1,200,000   1,200,000   1,200,000   1,200,000   1,200,000   1,200,000   1,200,000   1,200,000   1,200,000   1,200,000   1,200,000   1,200,000   1,200,000   1,200,000   1,200,000   1,200,000   1,200,000   1,200,000   1,200,000   1,200,000   1,200,000   1,200,000   1,200,000   1,200,000   1,200,000   1,200,000   1,200,000   1,200,000   1,200,000   1,200,000   1,200,000   1,200,000   1,200,000   1,200,000   1,200,000   1,200,000   1,200,000   1,200,000   1,200,000   1,200,000   1,200,000   1,200,000   1,200,000   1,200,000   1,200,000   1,200,000   1,200,000   1,200,000   1,200,000   1,200,000   1,200,000   1,200,000   1,200,000   1,200,000   1,200,000   1,200,000   1,200,000   1,200,000   1,200,000   1,200,000   1,200,000   1,200,000   1,200,000   1,200,000   1,200,000   1,200,000   1	131 - 18-CDBG-Waterline Replacement	2,350,000	ä	2,350,000		:=\)
134 - Tobacco Grant (Firebaugh Las Deltas)       81,215       72,715       8,500         135 - STPL 5224(025)       270,000       -       270,000         136 - 20-CDBG-12000 FIRE       3,500,000       -       3,500,000         137 - CML 5224(026) SAIPAN ALLEY       55,000       -       55,000         138 - CML 5224(027) J STREET       54,072       -       54,072         139 - 20 CDBG-CV1-030 FOOD BANK       18,500       -       18,500         140 - LOCAL EARLY ACTION PLANNING       18,500       -       18,500         (LEAP)       141 - BSCC 947-21 PAL GRANT       78,578       62,281       16,297       -         199 - PD Court House       1,200,000       1,200,000       1,200,000         196 - SB170 PUBLIC SAFETY REGIONAL SUPPORT       2,000,000       2,000,000         Totals       18,563,674       134,996       18,428,678	132 - Multi-Benefit Flood Management Project	349,849	*	349,849		(80)
135 - STPL 5224(025) 270,000 - 270,000 - 136 - 20-CDBG-12000 FIRE 3,500,000 - 3,500,000 - 137 - CML 5224(026) SAIPAN ALLEY 55,000 - 55,000 - 138 - CML 5224(027) J STREET 54,072 - 54,072 - 139 - 20 CDBG-CV1-030 FOOD BANK 18,500 - 18,500 - 18,500 - 140 - LOCAL EARLY ACTION PLANNING (LEAP) 18,500 - 18,500 - 18,500 - 199 - PD Court House 1,200,000 1,200,000 - 1,200,000 1,200,000 SUPPORT 2,000,000 2,000,000 - 2,000,000 Totals 18,563,674 134,996 18,428,678	133 - CARES Act Airport	20,000	-	20,000		
136 - 20-CDBG-12000 FIRE 3,500,000 - 3,500,000 - 137 - CML 5224(026) SAIPAN ALLEY 55,000 - 55,000 - 138 - CML 5224(027) J STREET 54,072 - 54,072 - 54,072 - 139 - 20 CDBG-CV1-030 FOOD BANK 18,500 - 18,500 - 18,500 - 140 - LOCAL EARLY ACTION PLANNING (LEAP) 141 - BSCC 947-21 PAL GRANT 78,578 62,281 16,297 - 199 - PD Court House 1,200,000 1,200,000 196 - SB170 PUBLIC SAFETY REGIONAL SUPPORT 2,000,000 2,000,000	134 - Tobacco Grant (Firebaugh Las Deltas)	81,215	72,715	8,500		(40)
137 - CML 5224(026) SAIPAN ALLEY 138 - CML 5224(027) J STREET 54,072 139 - 20 CDBG-CV1-030 FOOD BANK 18,500 140 - LOCAL EARLY ACTION PLANNING (LEAP) 141 - BSCC 947-21 PAL GRANT 78,578 199 - PD Court House 1,200,000 196 - SB170 PUBLIC SAFETY REGIONAL SUPPORT 101 - SUPPORT 102 - SUPPORT 103 - SUPPORT 103 - SUPPORT 104 - SUPPORT 105 - SUPPORT 106 - SUPPORT 107 - SUPPORT 108 - SUPPORT 108 - SUPPORT 109 - PD Court House 18,563,674 134,996 18,428,678 - SUPPORT 134,996	135 - STPL 5224(025)	270,000	-	270,000		
138 - CML 5224(027) J STREET 54,072 - 54,072 139 - 20 CDBG-CV1-030 FOOD BANK 18,500 - 18,500 140 - LOCAL EARLY ACTION PLANNING (LEAP) 141 - BSCC 947-21 PAL GRANT 78,578 62,281 16,297 199 - PD Court House 1,200,000 1,200,000 196 - SB170 PUBLIC SAFETY REGIONAL SUPPORT 2,000,000  Totals 18,563,674 134,996 18,428,678 -	136 - 20-CDBG-12000 FIRE	3,500,000	3	3,500,000		
139 - 20 CDBG-CV1-030 FOOD BANK 18,500 - 18,500 140 - LOCAL EARLY ACTION PLANNING 18,500 - 18,500 (LEAP) 141 - BSCC 947-21 PAL GRANT 78,578 62,281 16,297 199 - PD Court House 1,200,000 1,200,000 196 - SB170 PUBLIC SAFETY REGIONAL SUPPORT 2,000,000 SUPPORT 18,563,674 134,996 18,428,678	137 - CML 5224(026) SAIPAN ALLEY	55,000	*	55,000		0€00
140 - LOCAL EARLY ACTION PLANNING (LEAP)     18,500     - 18,500       141 - BSCC 947-21 PAL GRANT     78,578     62,281     16,297       199 - PD Court House     1,200,000     1,200,000       196 - SB170 PUBLIC SAFETY REGIONAL SUPPORT     2,000,000     2,000,000       Totals     18,563,674     134,996     18,428,678	138 - CML 5224(027) J STREET	54,072	ž.	54,072		9)
(LEAP)     18,500     18,500       141 - BSCC 947-21 PAL GRANT     78,578     62,281     16,297       199 - PD Court House     1,200,000     1,200,000       196 - SB170 PUBLIC SAFETY REGIONAL SUPPORT     2,000,000     2,000,000       Totals     18,563,674     134,996     18,428,678		18,500	*	18,500		390
141 - BSCC 947-21 PAL GRANT     78,578     62,281     16,297       199 - PD Court House     1,200,000     1,200,000       196 - SB170 PUBLIC SAFETY REGIONAL SUPPORT     2,000,000     2,000,000       Totals     18,563,674     134,996     18,428,678		18,500	*	18,500		:20
199 - PD Court House       1,200,000       1,200,000         196 - SB170 PUBLIC SAFETY REGIONAL SUPPORT       2,000,000       2,000,000         Totals       18,563,674       134,996       18,428,678	,	78 578	62 281	16 297	2	
196 - SB170 PUBLIC SAFETY REGIONAL 2,000,000 2,000,000 SUPPORT Totals 18,563,674 134,996 18,428,678 -		•	02,201		5	6757
SUPPORT 2,000,000 2,000,000 Totals 18,563,674 134,996 18,428,678 -						
Totals 18,563,674 134,996 18,428,678 -		2,000,000	_	2,000,000		
Grand Total 28,187,640 4,244,958 25,413,282 11,094,567 (1,470,601)		18,563,674	134,996	18,428,678	-	261
	Grand Total	28,187,640	4,244,958	25,413,282	11,094,567	(1,470,601)

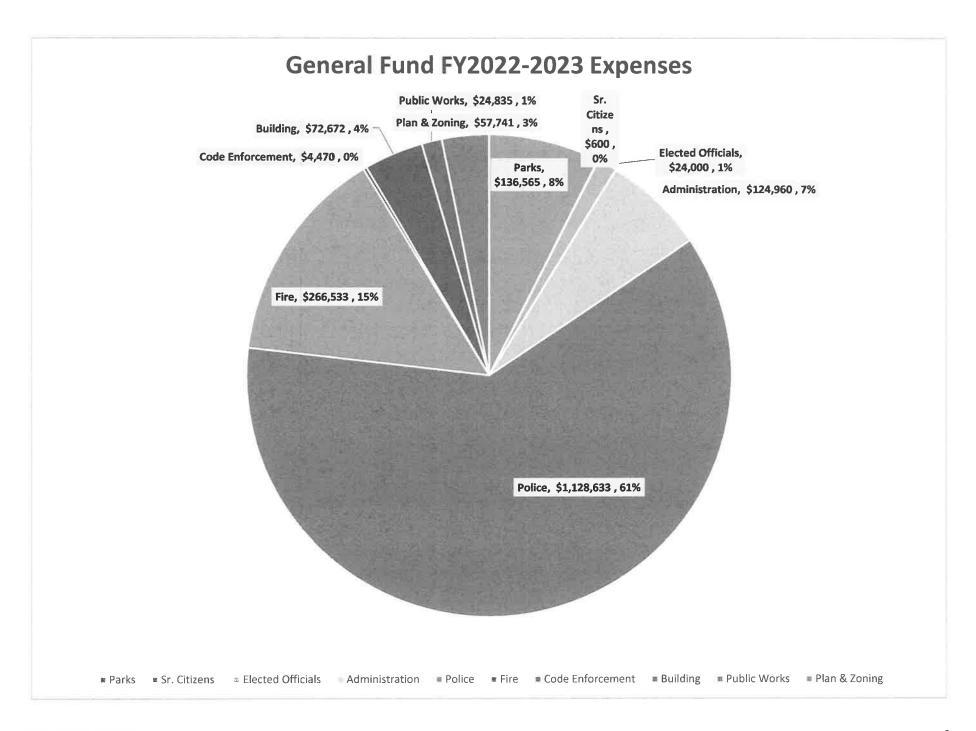








GF\_SalariesChart



GF ExpenseChart

# **General Fund Summary**

# **General Fund Revenue**

Description		Budget FY2022-2023	Revenue General Fund	
=			Percentage of Budget	
Taxes	\$	380,500	9.96%	
Plan / Building Permits	\$	153,800	4.03%	
Business License	\$	50,000	1.31%	
Police Fines	\$	44,000	1.15%	
Vehicle License Fee	\$	750,000	19.63%	
Sales Tax	\$	1,000,000	26.18%	
UUT PGE & Phone	\$	1,040,500	27.24%	
Police Services	\$	15,100	0.40%	
Miscellaneous	\$	131,400	3.44%	
Fire Aid	\$	22,500	0.59%	
SB 90 State Programs	\$	10,000	0.26%	
Franchise Fees	\$	135,000	3.53%	
Police Dispatch	\$	_	0.00%	
Cannabis	\$	87,500	2.29%	
Grants	\$	¥.	0.00%	
Council Insurance	\$	-	0.00%	
Workers Comp	\$	-	0.00%	
	\$	9	0.00%	
Total	\$	3,820,300	100.00%	

# **General Fund Salaries**

Description	Budge	et FY2022-2023	Salaries General Fund Percentage of Budget	
Parks	\$	67,297	2.82%	
Sr. Citizens	\$	33,783	1.41%	
Elected Officials	\$	13,941	0.58%	
Administration	\$	161,347	6.75%	
Police	\$	2,014,050	84.29%	
Fire	\$	8,732	0.37%	
Building	\$	41,714	1.75%	
Public Works	\$	7,886	0.33%	
Plan & Zoning	\$	40,571	<u>1.70</u> %	
Total	\$	2,389,320	100.00%	

<b>Description</b>	<b>Budget FY2022-2023</b>		Expenses General Fund Percentage of Budget	
Parks	\$	136,565	7.42%	
Sr. Citizens	\$	600	0.03%	
Elected Officials	\$	24,000	1.30%	
Administration	\$	124,960	6.79%	
Police	\$	1,128,633	61.31%	
Fire	\$	266,533	14.48%	
Code Enforcement	\$	4,470	0.24%	
Building	\$	72,672	3.95%	
Public Works	\$	24,835	1.35%	
Plan & Zoning	\$	57,741	3.14%	
Total	\$	1,841,009	100.00%	
General Fund Sala  Description		xpense et FY2022-2023		
Description	Budge	et FY2022-2023	4.000	
<u>Description</u> Parks	Budge \$	et FY2022-2023 203,862		
<u>Description</u> Parks Sr. Citizens	Budge \$ \$	203,862 34,383	0.81%	
<u>Description</u> Parks Sr. Citizens Elected Officials	Budge \$ \$ \$	203,862 34,383 37,941	0.81% 0.90%	
<u>Description</u> Parks Sr. Citizens Elected Officials Administration	Budge \$ \$ \$ \$	203,862 34,383 37,941 286,307	0.81% 0.90% 6.77%	
Description Parks Sr. Citizens Elected Officials Administration Police	Budge \$ \$ \$ \$ \$	203,862 203,862 34,383 37,941 286,307 3,142,683	0.81% 0.90% 6.77% 74.29%	
Description Parks Sr. Citizens Elected Officials Administration Police Fire	Budge \$ \$ \$ \$ \$ \$	203,862 34,383 37,941 286,307 3,142,683 275,265	0.81% 0.90% 6.77% 74.29% 6.51%	
Description Parks Sr. Citizens Elected Officials Administration Police Fire Code Enforcement	Budge \$ \$ \$ \$ \$ \$	203,862 34,383 37,941 286,307 3,142,683 275,265 4,470	0.81% 0.90% 6.77% 74.29% 6.51% 0.11%	
Description Parks Sr. Citizens Elected Officials Administration Police Fire Code Enforcement Building	Budge \$ \$ \$ \$ \$ \$	203,862 203,862 34,383 37,941 286,307 3,142,683 275,265 4,470 114,386	0.81% 0.90% 6.77% 74.29% 6.51% 0.11% 2.70%	
Description Parks Sr. Citizens Elected Officials Administration Police Fire Code Enforcement Building Public Works	Budge \$ \$ \$ \$ \$ \$ \$ \$	203,862 34,383 37,941 286,307 3,142,683 275,265 4,470 114,386 32,721	0.81% 0.90% 6.77% 74.29% 6.51% 0.11% 2.70% 0.77%	
Description Parks Sr. Citizens Elected Officials Administration Police Fire Code Enforcement Building Public Works Plan & Zoning	Budge \$ \$ \$ \$ \$ \$ \$ \$	203,862 203,862 34,383 37,941 286,307 3,142,683 275,265 4,470 114,386	0.81% 0.90% 6.77% 74.29% 6.51% 0.11% 2.70% 0.77% 2.32%	
Description Parks Sr. Citizens Elected Officials Administration Police Fire Code Enforcement Building Public Works Plan & Zoning	Budge \$ \$ \$ \$ \$ \$ \$ \$ \$ \$ \$ \$ \$ \$ \$ \$ \$ \$ \$	203,862 34,383 37,941 286,307 3,142,683 275,265 4,470 114,386 32,721 98,312	0.81% 0.90% 6.77% 74.29% 6.51% 0.11% 2.70% 0.77% 2.32%	
Description Parks Sr. Citizens Elected Officials Administration Police Fire Code Enforcement Building Public Works Plan & Zoning Total  Description	Budge \$ \$ \$ \$ \$ \$ \$ \$ \$ \$ \$ \$ \$ \$ \$ \$ \$ \$ \$	203,862 34,383 37,941 286,307 3,142,683 275,265 4,470 114,386 32,721 98,312 4,230,329	0.81% 0.90% 6.77% 74.29% 6.51% 0.11% 2.70% 0.77% 2.32%	
Description Parks Sr. Citizens Elected Officials Administration Police Fire Code Enforcement Building Public Works Plan & Zoning Total	Budge \$ \$ \$ \$ \$ \$ \$ \$ \$ \$ \$ \$ \$ \$ \$ \$ \$ \$ \$	203,862 34,383 37,941 286,307 3,142,683 275,265 4,470 114,386 32,721 98,312 4,230,329	4.82% 0.81% 0.90% 6.77% 74.29% 6.51% 0.11% 2.70% 0.77% 2.32% 100.00%	
Description Parks Sr. Citizens Elected Officials Administration Police Fire Code Enforcement Building Public Works Plan & Zoning Total  Description General Total Revenue	Budge \$ \$ \$ \$ \$ \$ \$ \$ \$ \$ \$ \$ \$ \$ \$ \$ \$ \$ \$	203,862 34,383 37,941 286,307 3,142,683 275,265 4,470 114,386 32,721 98,312 4,230,329	0.81% 0.90% 6.77% 74.29% 6.51% 0.11% 2.70% 0.77% 2.32%	

FUND #: 004	GENERAL FUND			
Revenue	Description	3YR AVERAGE	Current Budget FYE2022	Proposed Budget FYE2023
3001	CURRENT YR. SECURED	178,200	190,000	196,000
3002	CURRENT YR. UNSECURED	22,416	20,000	22,500
3003	PRIOR YR. SECURED	1,334	950	1,000
3004	PRIOR YR. UNSECURED	2,443	1,500 200	3,000 8,000
3005 3007	OTHER PROPERTY TAXES	5,575 10,003	10,000	7,000
3007	C.Y. SUPPLEMENT SECURED C.Y. SUPPLEMENT UNSECURED	389	400	500
3010	INTEREST RECEIVED ON P. TAXES	979	1,000	1,000
3011	REAL PROPERTY TRANSFERRED TAX	11,729	6,000	12,500
3013	HOMEOWNERS PROP TAX RELIEF	6,813	4,600	9,000
3014	TAX INCREMENT PASS-THROUGH	120,030	75,000	120,000
3101	ANIMAL LICENSES	1,768	1,000	1,000
3102	CONSTRUCTION & BLDG PERMITS	151,796	105,000	75,000
3103	BUSINESS LICENSE	50,467	30,000	50,000
31057	BLDG STANDARDS-STATE SURCHARGE	535	1,000	800
3106	PLAN CHECK FEES	42,581	50,000	25,000
3108	ELECTRICAL PERMIT ISSUANCE	32,896	40,000	20,000
3109	MECHANICAL PERMIT ISSUANCE	16,239	16,000	9,000
3110	PLUMBING PERMIT ISSUANCE	15,371	17,000	9,000
3111	RE-ROOF TEAR OFF	4,352	3,000	4,000
3112	GRADING PERMIT	1,036	300	2
3113	PLANNING FEE	2,992	3,500	3,000
3114	ENGINEERING FEE	57,155	95,000	<u>7-</u>
3115	ENCROACHMENT FEE	11,579	7,500	3,000
3119	CANNABIS - PHASE 1 APPLICATION	15,447	(m)	7,500
3120	CANNABIS - MANUFACTURING	4,167		₹
3121	CANNABIS - DISTRIBUTION DELIVR	1,389	<b>1</b>	-
3123	REVENUE RISING FEE			75,000
3124	CANNABIS DISTRIBUTION PERCENTAGE			
3125	CANNABIS SALES PERCENTAGE		4.5.000	5,000
3201	MOTOR VEHICLE FINES	20,477	15,000	20,000
3202	CRIMINAL FINES	748	800	500
3301	INTEREST INCOME	274	280	275 750,000
3401	ST MOTOR VEH IN LIEU TAX	664,341	675,000 900,000	1,000,000
3402 3403	SALES TAX FRANCHISE FEES	1,026,626 131,933	125,000	135,000
3404	UTILITY USER TAX - PGE	933,083	1,000,000	1,000,000
3405	UTILITY USER TAX - TELEPHONE	49,311	35,000	40,000
3406	HOTEL/MOTEL TAX (4%)	1,026	2,000	2,500
3408	TOBACCO RETAIL PERMIT FEE	2,407	1,900	1,900
3409	PREPAID MOBILE TELEPHONE TAX	5,304	1,500	500
3501	ZONING/PLANNING FEES	28,105	25,000	5,000
3511	MALDONADO PARK LIGHT USE	183	200	200
3524	LIVE SCAN FEES	1,545	500	300
3526	PD RESERVE TRAINING FUND	637	700	200
3527	POLICE RESERVE WAGE REIMB	6,013	12,700	3,700
3528	STATE OF CALIFORNIA P.O.S.T.	5,637	1,000	4,000
3529	EMERGENCY RESPONSE FEE-POLICE	612	250	400
3531	PARKING VIOLATIONS	2,382	2,000	3,500
3533	CHP - RELEASE	27,543	25,000	20,000
3534	FIRE DEPT,/INSTANT AIDE	21,850	22,000	22,500
3535	SB 90 STATE MANDATED PROGRAMS	12,477	9,000	10,000
3539	FMAAA/Nutrition	4,582	8,000	8,000
3540	SENIOR CITIZENS MEAL DONATION	1,173	700	1,000
3546	MISCELLANEOUS REVENUE	122,106	25,000	100,000
3568	FACILITIES RENTAL	1,578	3,500	2,000
3569	ADMINISTRATIVE CITATION	5,495	5,000	1,000
3572	POLICE COPY OF DOCUMENTS	4,318	4,000	4,500
3574	POLICE SERVICE AND DISPATCH	137,366	154,350	.e. .00.€
3577 3580	COMMUNITY GARDEN	550	500	925 9,600
3580 3667	VFW HALL RENTAL REVENUE CITY COUNCIL INSURANCE	3,094	4,000	5,000
5007		3,992,456	3,738,830	3,820,300
	TOTAL REVENUE	3,992,430		
			(660,949)	81,470

GF\_004\_Revenue 11

<b>FUND #: 004</b>	GENERAL FUND PARKS			
Expense	Description	3YR AVERAGE	Current Budget FYE 2022	Proposed Budget FYE 2023
4080 1000	PARKS SALARIES	20,448	31,929	39,089
4080 1002	PARKS WAGES/OTHER	1,628	2,404	:#c
4080 1005	PARKS OVERTIME	190	200	150
4080 1010	PARKS FICA	1,528	2,626	2,961
4080 1013	PARKS PERS RETIREMENT	2,248	3,589	3,938
4080 1015	PARKS WKRS COMP	1,503	2,714	3,242
4080 1022	PARKS UNFUNDED LIABIL	1,839	3,761	5,202
4080 1025	PARKS MEDICAL INSURAN	5,538	8,848	11,581
4080 1026	PARKS DENTAL INSURANC	503	826	982
4080 1027	PARKS VISION INSURANC	83	164	150
	Total Salaries	35,508	57,061	67,297
				10,236
				17.94%
4080 2008	PARKS JANITORIAL SUPP	387	650	500
4080 2011	PARKS PROTECT CLOTHNG	50	100	50
4080 2012	PARKS UNIFORM EXPENSE	-	400	400
4080 2013	PARKS GAS, OIL, LUBE	1,556	1,500	1,200
4080 2014	PARKS TIRES, BATT, AC	220	350	250
4080 2017	PARKS CHEMICALS	947	1,000	1,000
4080 2502	PARKS INSURANCE	2,223	4,411	16,006
4080 2523	PARKS TELEPHONE	85	1,000	74
4080 2526	PARKS ELECTRICITY/GAS	20,476	3,000	11,500
4080 2533	PARKS PROPERTY TAXES	277	100	285
4080 3001	PARKS SMALL TOOLS	156	1,000	800
4080 3002	PARKS RNT/LEASE EQUIP	320	400	400
4080 3011	PARKS R&M VEHICLE	576	150	150
4080 3012	PARKS REPAIR EQUIP	3,531	1,000	1,800
4080 3013	PARKS REPAIR FACILTS	7,763	1,000	5,000
4080 3506	PARKS ENGINEERING	30	1,000	1,000
4080 3513	PARKS OTHER SERVICES	499	575	12,000
4080 3518	PARKS PEST CONTROL	59	100	150
4080 5035	PARKS VEHICLE/EQUIPT	382	84,000	84,000
	Total Expense	39,537	101,736	136,565
				34,829
				34.23%
	Total Salaries and Expense	75,045	158,797	203,862
		·		45,065
				28.38%

Line Item 3513 - Tree removal

Purchase of Boom Truck - Line Item 5035; Shared with Parks, Streets, Water, and Sewer departments.

Parks\_Expense 12

FUND #: 004 Expense	GENERAL FUND SENIOR CENTER Description	3YR AVERAGE	Current Budget FYE 2022	Proposed Budget FYE 2023
4095 1000	SENIOR CITIZENS SALARIES	18,602	19,447	18,645
4095 1000	SENIOR CITIZENS WAGES/OTHER	4,425	4,719	4,933
4095 1005	SENIOR CITIZENS OVERTIME	54	1,712	150
4095 1010	SENIOR CITIZENS FICA	1,692	1,849	1,797
4095 1013	SENIOR CITIZENS PERS RETIREMENT	2,133	3,122	1,984
4095 1014	SENIOR CITIZENS ST UNEMPLOYMENT	398	2,724	1,50
4095 1015	SENIOR CITIZENS WKRS COMP	1,682	1,910	1,967
4095 1022	SENIOR CITIZENS UNFUNDED LIABIL	1,828	2,647	1,136
4095 1025	SENIOR CITIZENS MEDICAL INSURAN	2,508	3,102	2,335
4095 1026	SENIOR CITIZENS DENTAL INSURANC	235	1,378	172
4095 1027	SENIOR CITIZENS VISION INSURANC	44	50	35
4095 1028	SENIOR CITIZENS MEDICAL RETIREE			628
	Total Salaries	33,601	40,948	33,783
				(7,165)
				-17.50%
4095 2001	SENIOR CITIZENS OFFICE SUPPLIES	155	250	500
4095 2005	SENIOR CITIZENS POSTAGE & SHIP	€	20	20
4095 2006	SENIOR CITIZENS MEDICAL SUPPLY	18	18	100
4095 2007	SENIOR CITIZENS SITE/PROG SY.	829	500	500
4095 2008	SENIOR CITIZENS JANITORIAL SUPP	1,027	1,500	1,500
4095 2009	SENIOR CITIZENS OPERATIONAL	146	150	150
4095 2012	SENIOR CITIZENS UNIFORM EXPENSE		50	100
4095 2502	SENIOR CITIZENS INSURANCE	×	3,104	4,020
4095 2503	SENIOR CITIZENS DUES/FEES	9	50	50
4095 2504	SENIOR CITIZENS REG/TUITION	28	50	50
4095 2523	SENIOR CITIZENS TELEPHONE	495	500	200
4095 2526	SENIOR CITIZENS ELECTRICITY/GAS	2,226	3,000	1,000
4095 2532	SENIOR CITIZENS MISCELLANEOUS	122	150	150
4095 2539	SENIOR CITIZENS INTERNET ACCESS	205	150	150
4095 2564	SENIOR CITIZENS ALARM SERVICE	280	775	600
4095 3013	SENIOR CITIZENS REPAIR FACILTS	1,216	500	500
4095 3518	SENIOR CITIZENS PEST CONTROL	389	350	350
4095 3542	SENIOR CITIZENS PROGRAM MEALS	410	600	600
	Total Expense	7,554	11,717	10,540
				(1,177)
				-10.05%

Senior\_Expense 13

FUND #: 004	GENERAL FUND ELECTED OFFICALS			
Expense	Description	3YR AVERAGE	Current Budget FYE 2022	Proposed Budget FYE 2023
4099 1024	ELECTED OFFICLS CITY COUNCIL	8,510	7,200	7,600
4099 1031	ELECTED OFFICLS COUNCIL INS	9,132	9,264	6.341
	Total Salaries	17,642	16,464	13,941
				(2,523)
				-15.32%
4099 2001	ELECTED OFFICLS OFFICE SUPPLIES	94	200	1,000
4099 2503	ELECTED OFFICLS DUES/FEES	1,635	800	1,500
4099 2504	ELECTED OFFICLS REG/TUITION	1,257	4,000	5,000
4099 2505	ELECTED OFFICLS TRANS & TRAVEL	1,392	4,000	6,000
4099 2506	ELECTED OFFICLS MEETING EXP	1,169	1,500	1,000
4099 2523	ELECTED OFFICLS TELEPHONE	2,784	3,600	2,000
4099 2539	ELECTED OFFICLS INTERNET ACCESS	342	500	500
4099 3502	ELECTED OFFICLS ATTORNEY FEE'S	513	1,000	1,000
4099 3503	ELECTED OFFICLS CITY ELECTIONS	3,255		6,000
	Total Expense	12,441	15,600	24,000
				8,400
				53.85%
	Total Salaries and Expense	30,083	32,064	37,941
				5,877
				18.33%

Elected\_Expense 14

FUND #: 004	GENERAL FUND ADMINISTRATION			
Expense	Description	3YR AVERAGE	<b>Current Budget FYE 2022</b>	Proposed Budget FYE 2023
4100 1000	ADMINISTRATION SALARIES	67,926	79,413	81,885
4100 1002	ADMINISTRATION WAGES/OTHER	4,425	4,719	7,453
4100 1005	ADMINISTRATION OVERTIME	196	-	200
4100 1010	ADMINISTRATION FICA	5,799	6,259	6,783
4100 1013	ADMINISTRATION PERS RETIREMENT	13,442	11,686	16,158
4100 1015	ADMINISTRATION WKRS COMP	5,164	6,651	7,426
4100 1022	ADMINISTRATION UNFUNDED LIABIL	6,785	9,215	16,535
4100 1025	ADMINISTRATION MEDICAL INSURAN	13,173	17,620	21,038
4100 1026	ADMINISTRATION DENTAL INSURANC	1,145	1,355	1,413
4100 1027	ADMINISTRATION VISION INSURANC	257	240	263
4100 1028	ADMINISTRATION MEDICAL RETIREE	2,975	3,956	2,191
	Total Salaries	118,311	137,158	161,347
				24,189
				17.64%
4100 2001	ADMINISTRATION OFFICE SUPPLIES	2,827	3,000	3,000
4100 2005	ADMINISTRATION POSTAGE & SHIP	689	550	550
4100 2006	ADMINISTRATION MEDICAL SUPPLY	214	250	300
4100 2008	ADMINISTRATION JANITORIAL SUPP	1,539	1,500	1,500
4100 2009	ADMINISTRATION OPERATIONAL	979	1,000	500
4100 2003	ADMINISTRATION PROTECT CLOTHNG	17	1,000	131
4100 2012	ADMINISTRATION UNIFORM EXPENSE	- 17	50	50
4100 2012	ADMINISTRATION GAS, OIL, LUBE	46	50 S=	=
4100 2501	ADMINISTRATION ADVERTISEMENT	1,798	1,300	1,500
4100 2502	ADMINISTRATION INSURANCE	6,701	10,850	17,077
4100 2503	ADMINISTRATION DUES/FEES	9,077	8,500	8,500
4100 2504	ADMINISTRATION REG/TUITION	913	1,500	2,000
4100 2505	ADMINISTRATION TRANS & TRAVEL	867	1,500	3,000
4100 2506	ADMINISTRATION MEETING EXP	801	1,000	500
4100 2523	ADMINISTRATION TELEPHONE	1,075	975	950
4100 2526	ADMINISTRATION ELECTRICITY/GAS	3,439	2,000	7,500
4100 2533	ADMINISTRATION PROPERTY TAXES	431	500	550
4100 2539	ADMINISTRATION INTERNET ACCESS	506	400	300
4100 3002	ADMINISTRATION RNT/LEASE EQUIP	1,647	1,500	1,500
4100 3011	ADMINISTRATION R&M VEHICLE	(1)		-
4100 3012	ADMINISTRATION REPAIR EQUIP	159	1,000	500
4100 3013	ADMINISTRATION REPAIR FACILTS	3,502	7,000	7,000
4100 3501	ADMINISTRATION AUDIT FEES	14,955	6,765	6,560
4100 3502	ADMINISTRATION ATTORNEY FEE'S	33,646	25,500	26,000
4100 3503	ADMINISTRATION CITY ELECTIONS	953	25,500	20,000
4100 3504	ADMINISTRATION C/W SERVICE FEE	1,399	1,400	1,455
4100 3506	ADMINISTRATION ENGINEERING	2,150	775	1,000
4100 3513	ADMINISTRATION OTHER SERVICES	74,957	15,000	8,000
4100 3514	ADMINISTRATION SERVICE AGRMNTS	,50		1,704
4100 3515	ADMINISTRATION COMP SERV AGRMT	-	10,688	8,287
4100 3518	ADMINISTRATION PEST CONTROL	(23)	· ·	75
4100 3519	ADMINISTRATION BANK CHARGES	5,114	4,300	7,300
4100 3521	ADMINISTRATION TRUSTEE FEE	76	1,500	:=:
4100 5002	ADMINISTRATION EQUIPMENT	118	-	:=::
4100 5003	ADMINISTRATION EQUIP. PURCHASE	347	-	171
4100 5005	ADMINISTRATION COMPUTER	885	2,000	*
4100 5035	ADMINISTRATION VEHICLE/EQUIPMENT	=	2,000	7,500
4100 5303	ADMINISTRATION EQUIPMENT PURCH	3,976		<del>_</del>
	Total Expense	165,286	93,815	124,960
				31,145
				33.20%
	Total Salaries and Expense	283,596	230,973	286,307
				55,334
				23.96%

Admin\_Expense 15

FUND #: 004	GENERAL FUND POLICE			
Expense	Description	3YR AVERAGE	Current Budget FYE 2022	Proposed Budget FYE 2023
4130 1000	POLICE SALARIES	762,490	799,971	858,908
4130 1001 4130 1002	POLICE DISP: WAGES POLICE WAGES/OTHER	231,667 30,245	268,420 31,070	225,673 32,544
4130 1002	POLICE RESERVE WAGES	49,634	20,800	44,120
4130 1005	POLICE OVERTIME	39,672	30,000	40,000
4130 1007	POLICE DISPATCHERS OT	13,300	10,000	10,000
4130 1010	POLICE FICA	83,250	83,323	93,421
4130 1013	POLICE PERS RETIREMENT	162,522	181,622	201,545
4130 1014	POLICE ST UNEMPLOYMENT	1,262	5,000	5,000
4130 1015 4130 1016	POLICE WKRS COMP POLICE UNIFORM EXPENSE	73,153 9,127	88,555 10,080	102,280 7,755
4130 1010	POLICE UNFUNDED LIABIL	164,146	159,340	222,314
4130 1025	POLICE MEDICAL INSURAN	116,048	131,862	138,537
4130 1026	POLICE DENTAL INSURANC	15,718	15,738	16,942
4130 1027	POLICE VISION INSURANC	2,087	1,953	2,612
4130 1028	POLICE MEDICAL RETIREE	14,864	6,260	9,809
4130 1029	POLICE DENTAL RETIREE	2,233	2,297	2,297
4130 1030	POLICE VISION RETIREE	363	292	292
	Total Salaries	1,771,783	1,846,583	2,014,050 167,467
				9.07%
4130 2001	POLICE OFFICE SUPPLIES	4,056	3,000	3,047
4130 2004	POLICE PRINT & BIND	1,237	800	1,200
4130 2005 4130 2006	POLICE POSTAGE & SHIP	629	550	500
4130 2008	POLICE MEDICAL SUPPLY POLICE JANITORIAL SUPP	4,078 2,297	600 2,000	1,000 1,500
4130 2009	POLICE OPERATIONAL	4,206	2,875	2,000
4130 2010	POLICE RANGE SUPPLIES	2,638	3,000	6,000
4130 2012	POLICE UNIFORM EXPENSE		400	400
4130 2013	POLICE GAS, OIL, LUBE	28,980	20,000	30,000
4130 2014	POLICE TIRES, BATT, AC	3,583	2,500	3,000
4130 2501	POLICE ADVERTISEMENT	377	400	***
4130 2502	POLICE INSURANCE	67,018	143,925	116,038
4130 2503 4130 2504	POLICE DUES/FEES POLICE REG/TUITION	4,594 2,087	3,000 2,500	2,500 3,500
4130 2505	POLICE TRANS & TRAVEL	561	1,500	1,500
4130 2506	POLICE MEETING EXP	648	500	600
4130 2518	POLICE STATE LAB USE.	5,118	5,000	5,000
4130 2523	POLICE TELEPHONE	6,825	6,300	7,800
4130 2525	POLICE RADIOS & PAGERS	6,458	6,500	6,500
4130 2526	POLICE ELECTRICITY/GAS	30,703	26,000	40,000
4130 2532	POLICE MISCELLANEOUS	237	50	2,324
4130 2533 4130 2536	POLICE PROPERTY TAXES POLICE ENVIR, MANDATES	62 94	50 100	100 200
4130 2539	POLICE INTERNET ACCESS	14,297	13,000	13,000
4130 2540	POLICE COUNTY ACCESS	1,877	2,000	2,000
4130 2543	POLICE K-9 UNIT	E:	2,500	2,500
4130 2551	POLICE LIVE SCAN EXPEN	1,216	2,000	2,000
4130 3002	POLICE RNT/LEASE EQUIP	405	350	350
4130 3011	POLICE R&M VEHICLE	13,704	7,000	7,000
4130 3012	POLICE REPAIR EQUIP	11,009	10,000	5,000 3,000
4130 3013 4130 3501	POLICE REPAIR FACILTS POLICE AUDIT FEES	3,906	3,000 6,765	6,560
4130 3502	POLICE ATTORNEY FEE'S	15,076	15,000	23,000
4130 3504	POLICE C/W SERVICE FEE	606	620	727
4130 3512	POLICE PARKING VIOLATN	725	500	500
4130 3513	POLICE OTHER SERVICES	5,520	3,000	3,000
4130 3515	POLICE COMP SERV AGRMT	2,121	10,688	8,287
4130 3518	POLICE PEST CONTROL	530	550	500
4130 5014	POLICE VEHICLE FOURT	2,405	2,700	4,000
4130 5035 4130 5382 P03	POLICE VEHICLE/EQUIPT POLICE POLICE REMODEL	22,228	24,000	12,500 800,000
1130 3302 103	Total Expense	272,112	335,173	1,128,633
			~~,./·	793,460
				236.73%
	Total Salaries and Expense	2,043,895	2,181,756	3,142,683
				960,927 44.04%
				44.04%

Police\_Expense

FUND #: 004	GENERAL FUND FIRE	AVD AVED OF	C P. J EVE 2022	D I D. J EVE 2022
Expense 4140 1002	<u>Description</u> FIRE WAGES/OTHER	3YR AVERAGE	Current Budget FYE 2022	Proposed Budget FYE 2023 2,520
4140 1002	FIRE FICA	51.19	v.€*	195
4140 1013	FIRE PERS RETIREMENT	51.19	_	190
4140 1015	FIRE WKRS COMP	(-)	ne.	219
4140 1013	FIRE UNFUNDED LIABIL	*	3.5	11
		65.18	0 <del>€</del> :	734
4140 1025	FIRE MEDICAL INSURAN		\# 	57
4140 1026	FIRE DENTAL INSURANC	3		12
4140 1027	FIRE VISION INSURANC	2.464.41	2.740	
4140 1028	FIRE MEDICAL RETIREE	3,464.41	3,740	3,545
4140 1029	FIRE DENTAL RETIREE	1,116.73	1,150	1,149
4140 1030	FIRE VISION RETIREE	83.60	100	101
	Total Salaries	4,781.11	4,990	8,732
				3,742
				74.99%
4140 2001	FIRE OFFICE SUPPLIES	997.49	1,000	1,000
4140 2005	FIRE POSTAGE & SHIP	66.62	50	50
4140 2006	FIRE MEDICAL SUPPLY	1,420.46	1,500	1,500
4140 2008	FIRE JANITORIAL SUPP	112.81	125	125
4140 2009	FIRE OPERATIONAL	226.44	200	250
4140 2011	FIRE PROTECT CLOTHING	20,864.68	23,000	20,000
4140 2011			6,000	8,000
	FIRE GAS, OIL, LUBE	7,682.93	1,681	3,000
4140 2014	FIRE TIRES, BATT, AC FIRE INSURANCE	3,098.78	750	13,986
4140 2502		706.54	600	
4140 2503	FIRE DUES/FEES	801.24		600
4140 2511	FIRE VOLUNTEER FUND	10,500.00	10,500	10,500
4140 2523	FIRE TELEPHONE	1,208.83	1,000	1,000
4140 2525	FIRE RADIOS & PAGERS	7,471.76	6,500	6,500
4140 2526	FIRE ELECTRICITY/GAS	4,814.09	4,500	5,000
4140 2532	FIRE MISCELLANEOUS	582.81	250	500
4140 2533	FIRE PROPERTY TAXES	46.22	50	65
4140 2536	FIRE ENVIR. MANDATES	46.50	7.	500
4140 2539	FIRE INTERNET ACCESS	332.10	500	500
4140 3001	FIRE SMALL TOOLS	2,341.00	1,250	2,500
4140 3011	FIRE R&M VEHICLE	13,753.90	10,000	10,000
4140 3012	FIRE REPAIR EQUIP	164.81	150	150
4140 3013	FIRE REPAIR FACILTS	2,597.16	1,500	1,500
4140 3502	FIRE ATTORNEY FEE'S	960.07	1,000	500
4140 3504	FIRE C/W SERVICE FEE	228.65	230	225
4140 3513	FIRE OTHER SERVICES	21,305.16	20,000	20,000
	FIRE OTHER SERVICES	3,777		20,000
4140 3515	FIRE COMP SERV AGRMT	4,381.95	7,126	2,762
	FIRE CONSTRUCTION	727	ш	100,000
4140 5035	FIRE VEHICLE/EQUIPT	127,547.29	36,320	36,320
	Total Expense	234,260.27	135,782	266,533
				130,751
				96.29%
	Total Salaries and Expense	239,041.38	140,772	275,265
				134,493
				95.54%

Fire\_Expense 17

FUND #: 004	GENERAL FUND CODE ENFORCEMENT			
Expense	Description	3YR AVERAGE	Current Budget FYE 2022	Proposed Budget FYE 2023
4145 2001	CODE ENFORCEMNT OFFICE SUPPLIES	109.10	100	100
4145 2005	CODE ENFORCEMNT POSTAGE & SHIP	(¥)	20	20
4145 2503	CODE ENFORCEMNT DUES/FEES	514.86	500	350
4145 3502	CODE ENFORCEMNT ATTORNEY FEE'S	3,430.89	12,000	4,000
	Total Expense	4,054.84	12,620	4,470
				(8,150)
				-64.58%
	Total Salaries and Expense	4,054.84	12,620	4,470
	•			(8,150)
				-64.58%
				-04.3070

CodeEnforcement\_Expense 18

FUND #: 004	GENERAL FUND BULDING AND INSPECT	ΓIONS		
Expense	Description	3YR AVERAGE	Current Budget FYE 2022	Proposed Budget FYE 2023
4180 1000	BLDG & INSPEC SALARIES	17,829.99	19,270	21,604
4180 1005	BLDG & INSPEC OVERTIME	16.51	( <del>=</del> 3	
4180 1010	BLDG & INSPEC FICA	1,229.40	1,470	1,653
4180 1013	BLDG & INSPEC PERS RETIREMENT	3,717.84	2,380	4,366
4180 1015	BLDG & INSPEC WKRS COMP	1,392.50	1,450	1,809
4180 1022	BLDG & INSPEC UNFUNDED LIABIL	1,695.44	2,320	4,715
4180 1025	BLDG & INSPEC MEDICAL INSURAN	4,438.87	6,140	7,061
4180 1026	BLDG & INSPEC DENTAL INSURANC	369.86	390	419
4180 1027	BLDG & INSPEC VISION INSURANC	69.60	80	86
	Total Salaries	30,760.01	33,500	41,714
				8,214
				24.52%
4180 2001	BLDG & INSPEC OFFICE SUPPLIES	1,782.91	1,000	1,000
4180 2005	BLDG & INSPEC POSTAGE & SHIP	2	100	100
4180 2502	BLDG & INSPEC INSURANCE	1,247.32	2,525	1,397
4180 2503	BLDG & INSPEC DUES/FEES	563.92	500	400
4180 2504	BLDG & INSPEC REG/TUITION	60.00	1,000	1,000
4180 2523	BLDG & INSPEC TELEPHONE	198.79	125	125
4180 2526	BLDG & INSPEC ELECTRICITY/GAS	315.80	100	100
4180 2539	BLDG & INSPEC INTERNET ACCESS	217.15	150	150
4180 3504	BLDG & INSPEC C/W SERVICE FEE	459.97	465	400
4180 3507	BLDG & INSPECTION	45,956.33	50,000	50,000
4180 3515	BLDG & INSPEC COMP SERV AGRMT	1,085.13	3,563	3,000
4180 3525	BLDG & INSPEC PLAN CHECK FEES	29,334.58	4,000	15,000
	Total Expense	81,221.92	63,528	72,672
				9,144
				14.39%
	Total Salaries and Expense	111,981.92	97,028	114,386
				17,358
				17.89%

Building\_Expense 19

FUND #: 004	GENERAL FUND PUBLIC WORKS			
Expense	Description		Current Budget FYE 2022	Proposed Budget FYE 2023
4200 1000	PUBLIC WORKS SALARIES	5,832.08	3,200	4,743
4200 1005	PUBLIC WORKS OVERTIME	285.04	-	≦
4200 1010	PUBLIC WORKS FICA	475.38	240	358
4200 1013	PUBLIC WORKS PERS RETIREMENT	841.16	650	759
4200 1015	PUBLIC WORKS WKRS COMP	214.48	240	392
4200 1022	PUBLIC WORKS UNFUNDED LIABIL	3,622.79	380	706
4200 1025	PUBLIC WORKS MEDICAL INSURAN	815.25	450	871
4200 1026	PUBLIC WORKS DENTAL INSURANC	70.58	20	46
4200 1027	PUBLIC WORKS VISION INSURANC	10.82	10	10
	Total Salaries	12,167.58	5,190	7,886
				2,696
				51.94%
4200 2502	PUBLIC WORKS INSURANCE	1,131.84	420	5,760
4200 2523	PUBLIC WORKS TELEPHONE	83.38	75	75
4200 3013	PUBLIC WORKS REPAIR FACILTS	5,989.28	3,000	3,000
4200 3025	PUBLIC WORKS STRM DRN REPAIR	4,779.41	10,000	10,000
4200 3506	PUBLIC WORKS ENGINEERING	2,037.55	1,000	1,000
4200 3510	PUBLIC WORKS ANIMAL CONTROL	3,012.66	2,500	2,500
4200 5035	PUBLIC WORKS VEHICLE/EQUIPMENT			2,500
	Total Expense	17,034	16,995	24,835
				7,840
				46.13%
	Total Salaries and Expense	29,201.70	22,185	32,721
				10,536
				47.49%
				***************************************

PublicWorks\_Expense 20

FUND #: 004	GENERAL FUND PLAN & ZONING			
Expense	Description			Proposed Budget FYE 2023
4230 1000	PLAN & ZONING SALARIES	17,954	19,072	21,012
4230 1005	PLAN & ZONING OVERTIME	17	-	-
4230 1010	PLAN & ZONING FICA	1,243	1,459	1,607
4230 1013	PLAN & ZONING PERS RETIREMENT	3,729	2,357	4,247
4230 1015	PLAN & ZONING WKRS COMP	1,407	1,508	1,760
4230 1022	PLAN & ZONING UNFUNDED LIABIL	1,695	2,089	4,586
4230 1025	PLAN & ZONING MEDICAL INSURAN	4,476	5,962	6,868
4230 1026	PLAN & ZONING DENTAL INSURANC	374	379	408
4230 1027	PLAN & ZONING VISION INSURANC	70	78	84
	Total Salaries	30,964.45	32,904	40,571
				7,667
				23.30%
4230 2005	PLAN & ZONING POSTAGE & SHIP		20	20
4230 2501	PLAN & ZONING ADVERTISEMENT	2,695	1,500	1,000
4230 2502	PLAN & ZONING INSURANCE	1,233	2,450	1,359
4230 2503	PLAN & ZONING DUES/FEES	113	100	100
4230 2504	PLAN & ZONING REG/TUITION	·	1,000	1,000
4230 2523	PLAN & ZONING TELEPHONE	199	100	100
4230 2539	PLAN & ZONING INTERNET ACCESS	207	100	100
4230 3502	PLAN & ZONING ATTORNEY FEE'S	9,182	4,000	1,000
4230 3504	PLAN & ZONING C/W SERVICE FEE	344	350	300
4230 3506	PLAN & ZONING ENGINEERING	168,860	125,000	20,000
4230 3513	PLAN & ZONING OTHER SERVICES	40,851	30,000	30,000
4230 3515	PLAN & ZONING COMP SERV AGRMT	734	3,563	2,762
	Total Expense	224,417	168,183	57,741
				(110,442) -65.67%
		r) <u>may 188</u> 27 (2014) (201		
	Total Salaries and Expense	255,381	201,087	98,312
				(102,775)
				-51.11%

Planning\_Expense 21

FUND #: 006	PUBLIC SAFETY			
Revenue	Description	3YR AVERAGE	Current Budget FYE 2022	Proposed Budget FYE 2023
3301	INTEREST INCOME	143	160	160
3530	PUBLIC SAFETY FUNDS	16,919	17,000	17,000
	Total Revenue	17,062	17,160	17,160
				-
				0.00%
Expense	Description	3YR AVERAGE	Current Budget FYE 2022	Proposed Budget FYE 2023
4132 3011	PUBLIC SAFETY R&M VEHICLE	1,782	*	
4132 3012	PUBLIC SAFETY REPAIR EQUIP	9,737	<u> </u>	*
4132 3513	PUBLIC SAFETY OTHER SERVICES	162		
4132 5002	PUBLIC SAFETY EQUIPMENT	5,275	10,000	17,000
	Total Expense	16,956	10,000	17,000
	2000 2000	20,200	20,000	7,000
				70.00%
	Total Salaries and Expense	16,956	10,000	17,000
				7,000
				70.00%
	Total Net	106	7,160	160
				(7,000)
				-97.77%
			11	(7,000) -97.77%

PublicSafety\_Fund006 22

FUND #: 008 <u>Revenue</u> 3301 3849	LAW ENFORCEMENT (COPS)  Description INTEREST INCOME COUNTY OF FRESNO AB 3229		3YR AVERAGE 894 148,037	Current Budget FYE 2022 900 100,000	Proposed Budget FYE 2023 900 100,000
		Total Revenue	148,931	100,900	100,900
					0%
Expense	Description		3YR AVERAGE	Current Budget FYE 2022	Proposed Budget FYE 2023
4133 1000	PUBLIC SAFETY SALARIES		56,877	61,264	80,253
4133 1005	PUBLIC SAFETY OVERTIME		2,801	2,500	3,000
4133 1010	PUBLIC SAFETY FICA		4,517	4,687	4,670
4133 1013	PUBLIC SAFETY PERS		6,929	7,991	6,524
4133 1015	PUBLIC SAFETY WKRS COMP		4,274	4,583	5,113
4133 1022	PUBLIC SAFETY UNFUNDED LIABIL		533	4	561
4133 1025	PUBLIC SAFETY MEDICAL INSURAN		10,737	11,874	3,600
4133 1026	PUBLIC SAFETY DENTAL INSURANC		1,021	1,149	1,149
4133 1027	PUBLIC SAFETY VISION INSURANC		263	144	236
		Total Salaries	87,952	94,192	105,106
					10,914
					11.59%
4133 2010	PUBLIC SAFETY RANGE SUPPLIES		1,144	5,000	£
4133 2016	PUBLIC SAFETY SAFETY EQUIP		1,144	7,000	1,511
4133 2502	PUBLIC SAFETY INSURANCE		1,779	6,374	4,980
4133 2561	PUBLIC SAFTEY OFFICE FURNITURE				2,400
4133 4044	PUBLIC SAFETY TRAFFIC SIGNAL				20,000
4133 4079	PUBLIC SAFETY AERIAL SYSTEM			-	1,200
4133 5002	PUBLIC SAFETY EQUIPMENT			9,000	36,500
4133 5003	PUBLIC SAFETY EQUIPMENT PURCHA	SE			30,000
4133 5004	PUBLIC SAFETY SOFTWARE			(10)	4,500
4133 5005	PUBLIC SAFETY COMPUTER			6,000	17,600
4133 5382 P03	PUBLIC SAFETY POLICE REMODEL			:e:	20,000
		Total Expense	2,924	28,374	138,691
					110,317
					388.80%
	Total Salaries	s and Expense	90,875	122,566	243,797
		-			121,231
					98.91%
		Total Net	58,056	(21,666)	(142,897)
					(121,231)
					559.54%
					22712470

LawEnforcement\_Fund008 23

	F/B HARVEST FESTIVAL			
Revenue	Description DISCOVE	3YR AVERAGE	Current Budget FYE 2022	Proposed Budget FYE 2023
3301	INTEREST INCOME	715 100	930 1,000	930 1,000
3546 3559	MISCELLANEOUS REVENUE CARNIVAL PRESALE OF TICKETS	62,348	92,500	92,500
3563	BEER BOOTH REVENUE	13,843	21,000	21,000
3565	FOOD BOOTH REVENUE	4,168	7,000	7,000
3566	COMMERCIAL BOOTH REVENUE	2,065	3,000	3,000
3567	COMMUNITY DONATIONS	3,881	5,000	5,000
3307	Total Revenue			
	Total Revenue	87,120	130,430	130,430
				0.00%
Expense	Description	3YR AVERAGE	Current Budget FYE 2022	Proposed Budget FYE 2023
4081 1000	SPECIAL EVENTS SALARIES	6,588	8,500	4,000
4081 1004	SPECIAL EVENTS RESERVE WAGES	1,010	200	7-
4081 1005	SPECIAL EVENTS OVERTIME	12,604	13,000	15,000
4081 1010	SPECIAL EVENTS FICA	193	150	1,530
4081 1015	SPECIAL EVENTS WRKS COMP	251	400	500
	Total Salaries	20,647	22,250	21,030
				(1,220)
				-5.48%
4081 2005	SPECIAL EVENTS POSTAGE & SHIP	-	235	200
4081 2501	SPECIAL EVENTS ADVERTISEMENT	1,813	1,500	1,500
4081 2526	SPECIAL EVENTS ELECTRICITY/GAS	1,122	1,000	1,000
4081 2532	SPECIAL EVENTS MISCELLANEOUS	971	500	500
4081 3513	SPECIAL EVENTS OTHER SERVICES	128	250	250
4081 3533	SPECIAL EVENTS PRGM COST	538	700	700
4081 3549	SPECIAL EVENTS COMM.BEER BOOTH	2,630	4,000	4,000
4081 3550	SPECIAL EVENTS BEER PURCHASE	3,324	4,900	4,900
4081 3554	SPECIAL EVENTS SECURITY SERV.	1,084	3,500	6,500
4081 3555	SPECIAL EVENTS DISPOSAL SERV.	8	4,500	3,500
4081 3556	SPECIAL EVENTS SETUP/CLEANUP	2,675	3,700	3,500
4081 3557	SPECIAL EVENTS ENTERTAINMENT	10,352	20,000	20,000
4081 3558	SPECIAL EVENTS CARNICOMMTICSAL	37,024	53,000	50,000
4081 4019	SPECIAL EVENTS CHRISTMAS FEST.	10,065	10,000	10,000
	Total Expense	71,725	107,785	106,550
				(1,235)
				-1.15%
	Total Salaries and Expense	92,371	130,035	127,580
				(2,455)
				-1.89%
	Total Net	(5,251)	395	2,850
				2,455
				622%

SpeEvenets\_Fund061 24

ETIMIN	H. 006	COMMUNITY	CENTED

FUND #: 086	COMMUNITY CENTER			
Revenue	Description	3YR AVERAGE	Current Budget FYE 2022	Proposed Budget FYE 2023
3568	FACILITIES RENTAL	25,841	43,000	25,000
	Total Revenue	25,841	43,000	25,000
				(18,000)
				-41.86%
Expense	Description	3YR AVERAGE	Current Budget FYE 2022	Proposed Budget FYE 2023
4100 1000	ADMINISTRATION SALARIES	5,918	5,578	9,803
4100 1002	ADMINISTRATION WAGES/OTHER	6,677	7,078	7,400
4100 1010	ADMINISTRATION FICA	893	968	1,302
4100 1013	ADMINISTRATION PERS	1,465	1,762	1,820
4100 1015	ADMINISTRATION WKRS COMP	854	1,000	1,425
4100 1022	ADMINISTRATION UNFUNDED LIABIL	1,017	1,390	1,969
4100 1025	ADMINISTRATION MEDICAL INSURAN	2,744	3,469	4,422
4100 1026	ADMINISTRATION DENTAL INSURANC	316	322	379
4100 1027	ADMINISTRATION VISION INSURANC	55	60	72
4100 1028	ADMINSTRATION MEDICAL RETIREE		<u> </u>	805
	Total Salaries	19,939	21,627	29,397
			517	7,770
			0	35.93%
4100 2008	ADMINISTRATION JANITORIAL SUPP	3,594	3,000	3,000
4100 2012	ADMINISTRATION UNIFORM EXPENSE		75	75
4100 2502	ADMINISTRATION INSURANCE	672	1,200	8,516
4100 2523	ADMINISTRATION TELEPHONE	225	150	150
4100 2526	ADMINISTRATION ELECTRICITY/GAS	8,885	4,000	2,000
4100 2533	ADMINISTRATION PROPERTY TAXES	46	50	75
4100 2539	ADMINISTRATION INTERNET ACCESS	41	20	20
4100 2564	ADMINISTRATION ALARM SERVICE	-	780	780
4100 3013	ADMINISTRATION REPAIR FACILTS	4,228	3,000	3,500
4100 3513	ADMINISTRATION OTHER SERVICES	144	150	150
4100 3518	ADMINISTRATION PEST CONTROL	453	275	350
4100 5035	ADMINISTRATION VEHICLE/EQUIP			500
	Total Expense	18,290	12,700	19,116
				6,416
				50.52%
	Total Salaries and Expense	38,229	34,327	48,513
				14,186
				41.33%
	Total Net	(12,387)	8,673	(23,513)
	101011101	(,- 5.7)	3,0.0	(32,186)
				-371.11%
				-5/1.11/0

Community\_Fund086 25

		Street Total Budget		
Revenue	Description	3YR AVERAGE	Budget Fiscal Yr 2022	Approved FY 2022-2023
3301	INTEREST INCOME	18,779	500	500
3601	LTF ARTICLE VIII (STS & RDS)	483,782	418,326	757,195
3602	LTF Article III	6,020	6,791	8,662
3650	GAS TAX (HUTA 2103)	39,043	61,502	73,041
3651	GAS TAX (2105)	42,217	45,180	50,603
3652	GAS TAX (2106)	26,135	26,991	29,521
3653	GAS TAX (2107)	54,457	57,460	69,065
3654	GAS TAX (2107.5) ROAD MAINTENANCE & REHAB ACCT	2,000	2,000	2,000 179,943
3656	RESERVED FUND	115,342	153,317 757,000	179,943
	Total Revenue	787,776	1,529,067	1,170,530
E	N	AVD AVEDACE	P. J. J. Fl. J. V. 2022	A
Expense 4090 1000	Description STS & RDS SALARIES	3YR AVERAGE 125,752	Budget Fiscal Yr 2022 111,251	Approved FY 2022-2023 121,785
4090 1002	STS & RDS WAGES/OTHER	5,588	10,749	7,559
4090 1005	STS & RDS OVERTIME	538	100	550
4090 1010	STS & RDS FICA	9,396	7,929	9,824
4090 1013	STS & RDS	14,179	12,380	14,471
4090 1015	STS & RDS WKRS COMP	10,153	8,194	10,755
4090 1022	STS & RDS UNFUNDED LIABIL	14,271	13,233	17,531
4090 1025	STS & RDS MEDICAL INSURAN	23,315	22,958	32,354
4090 1026	STS & RDS DENTAL INSURANC	2,274	1,855	2,647
4090 1027	STS & RDS VISION INSURANC	348	342	409
	Total Salaries	205,813	188,991	217,885
4000 2010	CTC & DDC UNIFODM EVENOR		<b>700</b>	(00
4090 2012	STS & RDS UNIFORM EXPENSE	6,638	600	600
4090 2013 4090 2014	STS & RDS GAS, OIL, LUBE STS & RDS TIRES, BATT, AC	141	5,500 400	8,500 450
4090 2015	STS & RDS SIGNS, SIGNALS	5,308	4,000	3,500
4090 2017	STS & RDS CHEMICALS	5,500	1,000	650
4090 2501	STS & RDS ADVERTISEMENT	890	1,500	1,000
4090 2502	STS & RDS INSURANCE	8,241	13,316	8,746
4090 2503	STS & RDS DUES/FEES	1,506	2,000	2,300
4090 2523	STS & RDS TELEPHONE	1,070	1,025	1,010
4090 2526	STS & RDS ELECTRICITY/GAS	83,908	75,000	81,000
4090 3001	STS & RDS SMALL TOOLS	5	200	*
4090 3008	STS & RDS S/W, CRBS, BIKE	*	6,000	1,600
4090 3012	STS & RDS REPAIR EQUIP	198	800	300
4090 3018	STS & RDS ST. PAINTING	1,681	2,500	2,500
4090 3022	STS & RDS STS & RD REPAIR	27,831	20,000	6,400
4090 3506	STS & RDS ENGINEERING	18,279	14,500	12,000
4090 4102	STS & RDS PRELIM, ENG.	10,955	70,000	55,000
4090 4103	STS & RDS CONST. ENG.	8,822	75,000	55,471
4090 4104	STS & RDS CONSTRUCTION	273,217	989,250	613,306
4090 5035	STS & RDS VEHICLE/EQUIPMENT	<del></del>	28,000	33,000
	Total Expense	448,690	1,281,591	887,333
				(394,258) -30.76%
	Total Salaries and Expense	654,503	1,470,582	1,105,218
				(365,364)
				-24.84%
	Total Net	133,273	58,485	65,312
				6,827
				11.67%

Streets Total Budget 26

FUND #: 012	GAS TAX 2105			
Revenue	Description	3YR AVERAGE	<b>Budget FY 2021-22</b>	Proposed FY 2022-2023
3301	INTEREST INCOME	1,178	500	500
3651	GAS TAX (2105)	42,217	45,180	50,603
3652	GAS TAX (2106)	26,135	26,991	29,521
3653	GAS TAX (2107)	54,457	57,460	69,065
3654	GAS TAX (2107.5)	2,000	2,000	2,000
	Total Revenue	125,988	132,131	151,689
			8,680	19,558
			7.03%	14.80%
Expense	Description	3YR AVERAGE	<b>Budget FY 2021-22</b>	Proposed FY 2022-2023
4090 2015	STS & RDS SIGNS, SIGNALS	5,308	4,000	3,500
4090 2526	STS & RDS ELECTRICITY/GAS	83,908	75,000	81,000
4090 3001	STS & RDS SMALL TOOLS	5	200	
4090 3012	STS & RDS REPAIR EQUIP	198	800	300
4090 3018	STS & RDS ST. PAINTING	1,681	2,500	2,500
4090 3022	STS & RDS STS & RD REPAIR	4,018	5,000	4,000
	Total Expense	95,118	87,500	91,300
			(4,816)	3,800
			-5.22%	4.34%
	Total Salaries and Expense	95,118	87,500	91,300
			(4,816)	3,800
			-5.22%	4.34%
	Total Net	30,870	44,631	60,389
	_		13,496	15,758
			43.35%	35.31%

Gas Tax - Fund 012 27

Total Revenue	
Total Revenue	2023
Signature   Sign	,943
Style="background-color: blue; color: blue	,943
Expense         Description         3YR AVERAGE         Budget FY 2021-22         Proposed FY 2022-4090 3022           4090 3022         STS & RDS STS & RD REPAIR         -         -           4090 3506         STS & RDS ENGINEERING         3,404         3,000           4090 4104         STS & RDS CONSTRUCTION         120,409         150,000         179           Total Expense         123,813         153,000         179	,626
4090 3022       STS & RDS STS & RD REPAIR       -         4090 3506       STS & RDS ENGINEERING       3,404       3,000         4090 4104       STS & RDS CONSTRUCTION       120,409       150,000       179         Total Expense       123,813       153,000       179	.37%
4090 3506       STS & RDS ENGINEERING       3,404       3,000         4090 4104       STS & RDS CONSTRUCTION       120,409       150,000       175         Total Expense       123,813       153,000       175	2023
4090 4104         STS & RDS CONSTRUCTION         120,409         150,000         179           Total Expense         123,813         153,000         179	-
Total Expense 123,813 153,000 175	
	,943
954 20	,943
	,943
0.63%	.61%
Total Salaries and Expense 123,813 153,000 175	,943
954 20	,943
0.63% 17	.61%
Total Net (8,471) 317	•
4,407	(317)
· · · · · · · · · · · · · · · · · · ·	.00%

Road Maintenance - Fund 013 28

<b>FUND #: 025</b>	LTF ARTICLE III			
Revenue	Description	3YR AVERAGE	<b>Budget FY 2021-22</b>	Proposed FY 2022-2023
3301	INTEREST INCOME	50	50	<b>9</b> €7
3602	LTF Article III	6,020	6,791	8,662
	Total Revenue	6,070	6,841	8,662
			654	1,821
			10.56%	26.62%
Expense	Description	3YR AVERAGE	<b>Budget FY 2021-22</b>	Proposed FY 2022-2023
4090 3008	STS & RDS S/W, CRBS, BIKE		6,000	
	Total Expense	<b>3</b> 0	6,000	3 <b></b> 3
			6,000	(6,000)
			#DIV/0!	-100.00%
	Total Salaries and Expense		6,000	<del>-</del>
			6,000	(6,000)
			#DIV/0!	-100.00%
	Total Net	6,070	841	8,662
			(5,346)	7,821
			-86.41%	929.96%

LTF - Fund 025 29

<b>FUND #: 028</b>	T.D.A.			
Revenue	Description	3YR AVERAGE	<b>Budget FY 2021-22</b>	Proposed FY 2022-2023
3301	INTEREST INCOME	2,586	•	=
3601	LTF ARTICLE VIII (STS & RDS)	213,079	122,106	349,208
	RESERVED FUND		475,000	
	Total Revenue	215,665	597,106	349,208
			484,191	(247,898)
			428.81%	-41.52%
Expense	Description	3YR AVERAGE	Budget FY 2021-22	Proposed FY 2022-2023
4090 1000	STS & RDS SALARIES	64,907	44,514	44,507
4090 1005	STS & RDS OVERTIME	237	₩	300
4090 1010	STS & RDS FICA	4,282	3,405	3,387
4090 1013	STS & RDS	5,382	4,631	4,523
4090 1015	STS & RDS WKRS COMP	4,191	3,519	3,708
4090 1022	STS & RDS UNFUNDED LIABIL	7,475	4,876	6,919
4090 1025	STS & RDS MEDICAL INSURAN	10,742	9,551	11,326
4090 1026	STS & RDS DENTAL INSURANC	1,121	890	1,106
4090 1027	STS & RDS VISION INSURANC	168	162	146
	Total Salaries	98,505	71,548	75,921
			(15,460)	4,373
			-18%	6%
4090 2012	STS & RDS UNIFORM EXPENSE			
4090 2013	STS & RDS GAS, OIL, LUBE	3,556	3,000	5,000
4090 2014	STS & RDS TIRES, BATT, AC	141	400	450
4090 2501	STS & RDS ADVERTISEMENT	890	1,500	1,000
4090 2502	STS & RDS INSURANCE	3,893	5,719	2,830
4090 2523	STS & RDS TELEPHONE	337	400	300
4090 3008	STS & RDS S/W, CRBS, BIKE			1,600
4090 3506	STS & RDS ENGINEERING	7,262	4,500	6,000
4090 4102	STS & RDS PRELIM, ENG.	10,955	70,000	π
4090 4103	STS & RDS CONST. ENG.	8,822	75,000	10,471
4090 4104	STS & RDS CONSTRUCTION	70,840	361,250	e e
	Total Expense	106,697	521,769	27,651
	•		460,146	(494,118)
			746.71%	-94.70%
	Total Salaries and Expense	205,202	593,317	103,572
			444,686	(489,745)
			299.19%	-82.54%
	Total Net	10,463	3,789	245,636
	I Utus / Net	10,403	39,504	
				241,847
			-110.61%	6382.88%

TDA - Fund 028 30

According to the content of the co	FUND #: 033 <u>Revenue</u> 3301	MEASURE C-1  Description INTEREST INCOME	3YR AVERAGE 1.077	Budget FY 2021-22	Proposed FY 2022-2023
RESERVER BALANCE			,	,	185,210
24,218   21,4   17,36%   13.14   17,36%   13.14   17,36%   13.14   17,36%   13.14   17,36%   13.14   17,36%   13.14   17,36%   13.14   17,36%   13.14   17,36%   13.14   17,36%   13.14   17,36%   13.14   17,36%   13.14   17,36%   13.14   17,36%   13.14   17,36%   13.14   17,36%   13.14   17,36%   13.14   17,36%   13.14   17,36%   13.14   17,36%   13.14   17,36%   13.14   17,36%   13.14   17,36%   13.14   17,36%   13.14   17,36%   13.14   17,36%   13.14   17,36%   13.14   17,36%   13.14   17,36%   13.14   17,36%   13.14   17,36%   13.14   17,36%   13.14   17,36%   13.14   17,36%   13.14   17,36%   13.14   17,36%   13.14   17,36%   13.14   17,36%   13.14   13.14   13.14   13.14   13.14   13.14   13.14   13.14   13.14   13.14   13.14   13.14   13.14   13.14   13.14   13.14   13.14   13.14   13.14   13.14   13.14   13.14   13.14   13.14   13.14   13.14   13.14   13.14   13.14   13.14   13.14   13.14   13.14   13.14   13.14   13.14   13.14   13.14   13.14   13.14   13.14   13.14   13.14   13.14   13.14   13.14   13.14   13.14   13.14   13.14   13.14   13.14   13.14   13.14   13.14   13.14   13.14   13.14   13.14   13.14   13.14   13.14   13.14   13.14   13.14   13.14   13.14   13.14   13.14   13.14   13.14   13.14   13.14   13.14   13.14   13.14   13.14   13.14   13.14   13.14   13.14   13.14   13.14   13.14   13.14   13.14   13.14   13.14   13.14   13.14   13.14   13.14   13.14   13.14   13.14   13.14   13.14   13.14   13.14   13.14   13.14   13.14   13.14   13.14   13.14   13.14   13.14   13.14   13.14   13.14   13.14   13.14   13.14   13.14   13.14   13.14   13.14   13.14   13.14   13.14   13.14   13.14   13.14   13.14   13.14   13.14   13.14   13.14   13.14   13.14   13.14   13.14   13.14   13.14   13.14   13.14   13.14   13.14   13.14   13.14   13.14   13.14   13.14   13.14   13.14   13.14   13.14   13.14   13.14   13.14   13.14   13.14   13.14   13.14   13.14   13.14   13.14   13.14   13.14   13.14   13.14   13.14   13.14   13.14   13.14   13.14   13.14   13.14   13.14   13.14   13.14   13.14   13.14   13.14		· · · · · · · · · · · · · · · · · · ·		28,000	360
Description   3YR AVERAGE   Budget FY 2021-22   Proposed FY 2022-20		Total Revenue	123,954	163,745	185,210
Expense         Description         3YR AVERAGE         Budget FY 2021-22         Proposed FY 2022-20           4090 1000         STS & RDS SALARIES         48,153         48,388         50,9           4090 1002         STS & RDS WAGES/OTHER         5,588         10,749         7,5           4090 1005         STS & RDS OVERTIME         239         -         2           4090 1010         STS & RDS FICA         4,088         4,524         4,4           4090 1013         STS & RDS         6,850         7,749         6,9           4090 1015         STS & RDS WKRS COMP         4,219         4,675         4,8           4090 1022         STS & RDS UNFUNDED LIABIL         4,719         6,478         7,5           4090 1025         STS & RDS MEDICAL INSURAN         10,688         13,407         14,4           4090 1026         STS & RDS VISION INSURANC         998         965         1,1           4090 1027         STS & RDS VISION INSURANC         152         180         1           Total Salaries         85,694         97,115         98,3				24,218	21,465
4090 1000       STS & RDS SALARIES       48,153       48,388       50,9         4090 1002       STS & RDS WAGES/OTHER       5,588       10,749       7,5         4090 1005       STS & RDS OVERTIME       239       -       2         4090 1010       STS & RDS FICA       4,088       4,524       4,4         4090 1013       STS & RDS       6,850       7,749       6,9         4090 1015       STS & RDS WKRS COMP       4,219       4,675       4,8         4090 1022       STS & RDS UNFUNDED LIABIL       4,719       6,478       7,5         4090 1025       STS & RDS MEDICAL INSURAN       10,688       13,407       14,4         4090 1026       STS & RDS DENTAL INSURANC       998       965       1,1         4090 1027       STS & RDS VISION INSURANC       152       180       1         Total Salaries       85,694       97,115       98,3				17.36%	13.11%
4090 1002       STS & RDS WAGES/OTHER       5,588       10,749       7,5         4090 1005       STS & RDS OVERTIME       239       -       2         4090 1010       STS & RDS FICA       4,088       4,524       4,4         4090 1013       STS & RDS       6,850       7,749       6,9         4090 1015       STS & RDS WKRS COMP       4,219       4,675       4,8         4090 1022       STS & RDS UNFUNDED LIABIL       4,719       6,478       7,5         4090 1025       STS & RDS MEDICAL INSURAN       10,688       13,407       14,4         4090 1026       STS & RDS DENTAL INSURANC       998       965       1,1         4090 1027       STS & RDS VISION INSURANC       152       180       1         Total Salaries       85,694       97,115       98,3	Expense	Description	3YR AVERAGE	Budget FY 2021-22	Proposed FY 2022-2023
4090 1005       STS & RDS OVERTIME       239       -       2         4090 1010       STS & RDS FICA       4,088       4,524       4,4         4090 1013       STS & RDS       6,850       7,749       6,9         4090 1015       STS & RDS WKRS COMP       4,219       4,675       4,8         4090 1022       STS & RDS UNFUNDED LIABIL       4,719       6,478       7,5         4090 1025       STS & RDS MEDICAL INSURAN       10,688       13,407       14,4         4090 1026       STS & RDS DENTAL INSURANC       998       965       1,1         4090 1027       STS & RDS VISION INSURANC       152       180       1         Total Salaries       85,694       97,115       98,3	4090 1000	STS & RDS SALARIES	48,153	48,388	50,918
4090 1010       STS & RDS FICA       4,088       4,524       4,4         4090 1013       STS & RDS       6,850       7,749       6,9         4090 1015       STS & RDS WKRS COMP       4,219       4,675       4,8         4090 1022       STS & RDS UNFUNDED LIABIL       4,719       6,478       7,5         4090 1025       STS & RDS MEDICAL INSURAN       10,688       13,407       14,4         4090 1026       STS & RDS DENTAL INSURANC       998       965       1,1         4090 1027       STS & RDS VISION INSURANC       152       180       1         Total Salaries       85,694       97,115       98,3	4090 1002	STS & RDS WAGES/OTHER	5,588	10,749	7,559
4090 1013       STS & RDS       6,850       7,749       6,9         4090 1015       STS & RDS WKRS COMP       4,219       4,675       4,8         4090 1022       STS & RDS UNFUNDED LIABIL       4,719       6,478       7,5         4090 1025       STS & RDS MEDICAL INSURAN       10,688       13,407       14,4         4090 1026       STS & RDS DENTAL INSURANC       998       965       1,1         4090 1027       STS & RDS VISION INSURANC       152       180       1         Total Salaries       85,694       97,115       98,3	4090 1005	STS & RDS OVERTIME		775	250
4090 1015       STS & RDS WKRS COMP       4,219       4,675       4,8         4090 1022       STS & RDS UNFUNDED LIABIL       4,719       6,478       7,5         4090 1025       STS & RDS MEDICAL INSURAN       10,688       13,407       14,4         4090 1026       STS & RDS DENTAL INSURANC       998       965       1,1         4090 1027       STS & RDS VISION INSURANC       152       180       1         Total Salaries       85,694       97,115       98,3	4090 1010	STS & RDS FICA	4,088	4,524	4,435
4090 1022       STS & RDS UNFUNDED LIABIL       4,719       6,478       7,5         4090 1025       STS & RDS MEDICAL INSURAN       10,688       13,407       14,4         4090 1026       STS & RDS DENTAL INSURANC       998       965       1,1         4090 1027       STS & RDS VISION INSURANC       152       180       1         Total Salaries       85,694       97,115       98,3	4090 1013		6,850		6,963
4090 1025       STS & RDS MEDICAL INSURAN       10,688       13,407       14,4         4090 1026       STS & RDS DENTAL INSURANC       998       965       1,1         4090 1027       STS & RDS VISION INSURANC       152       180       1         Total Salaries       85,694       97,115       98,3	4090 1015	STS & RDS WKRS COMP		4,675	4,856
4090 1026       STS & RDS DENTAL INSURANC       998       965       1,1         4090 1027       STS & RDS VISION INSURANC       152       180       1         Total Salaries       85,694       97,115       98,3	4090 1022	STS & RDS UNFUNDED LIABIL	4,719	6,478	7,582
4090 1027         STS & RDS VISION INSURANC         152         180         1           Total Salaries         85,694         97,115         98,3	4090 1025	STS & RDS MEDICAL INSURAN			14,453
Total Salaries 85,694 97,115 98,3	4090 1026	STS & RDS DENTAL INSURANC	998	965	1,127
· · · · · · · · · · · · · · · · · · ·	4090 1027	STS & RDS VISION INSURANC	152	180	182
6.667 1.2		Total Salaries	85,694	97,115	98,326
0,007				6,667	1,211
7%				7%	1%
4090 2012 STS & RDS UNIFORM EXPENSE 500 5	4090 2012	STS & RDS UNIFORM EXPENSE	Sac .	500	500
4090 2013 STS & RDS GAS, OIL, LUBE 3,082 2,500 3,5	4090 2013	STS & RDS GAS, OIL, LUBE	3,082	2,500	3,500
4090 2017 STS & RDS CHEMICALS 6	4090 2017	STS & RDS CHEMICALS			650
4090 2502 STS & RDS INSURANCE 3,293 7,597 4,2	4090 2502	STS & RDS INSURANCE	3,293	7,597	4,206
4090 2503 STS & RDS DUES/FEES 1,506 2,000 2,3	4090 2503	STS & RDS DUES/FEES	1,506	2,000	2,300
4090 2523 STS & RDS TELEPHONE 414 350 4	4090 2523	STS & RDS TELEPHONE	414	350	400
4090 3022 STS & RDS STS & RD REPAIR 23,813 15,000 2,4	4090 3022	STS & RDS STS & RD REPAIR	23,813	15,000	2,400
4090 3506 STS & RDS ENGINEERING 5,366 3,000 6,0	4090 3506	STS & RDS ENGINEERING	5,366	3,000	6,000
4090 4103 STS & RDS CONST. ENG.	4090 4103	STS & RDS CONST. ENG.			
4090 5035 STS & RDS VEHICLE/EQUIPT - 28,000 33,0	4090 5035	STS & RDS VEHICLE/EQUIPT	(#2	28,000	33,000
Total Expense 37,474 58,947 52,9		Total Expense	37,474	58,947	52,956
					(5,991)
				36.31%	-10.16%
Total Salaries and Expense 123,168 156,062 151,2		Total Salaries and Expense	123,168	156,062	151,282
• • • • • • • • • • • • • • • • • • • •					(4,780)
					-3.06%
Total Net 786 7,683 33,9		Total Net	786	7,683	33,928
		_			26,245
				·	341.60%

Purchase of Boom Truck - Line Item 5035; Shared with Parks, Streets, Water, and Sewer departments.

Measure C - Fund 033 31

FUND #: 034	MEASURE C-2	*		
Revenue	Description	3YR AVERAGE	<b>Budget FY 2021-22</b>	Proposed FY 2022-2023
3301	INTEREST INCOME	29	-	
3601	LTF ARTICLE VIII (STS & RDS)	4,129	4,716	6,482
	Total Revenue	4,158	4,716	6,482
			15	1,766
			0.31%	37.45%
Expense	Description	3YR AVERAGE	Budget FY 2021-22	Proposed FY 2022-2023
4090 3506	STS & RDS ENGINEERING	2,247	4,000	F
	Total Expense	2,247	4,000	*
	-		(2,132)	(4,000)
			-34.77%	-100.00%
	Total Salaries and Expense	2,247	4,000	
	_		(2,132)	(4,000)
			-34.77%	-100.00%
	Total Net	1,912	716	6,482
			2,147	5,766
			-150.04%	805.31%

Measure C - Fund 034 32

<b>FUND #: 035</b>	MEASURE C-3			
Revenue	Description	3YR AVERAGE	Budget FY 2021-22	Proposed FY 2022-2023
3301	INTEREST INCOME	1,240	1,800	-
3601	LTF ARTICLE VIII (STS & RDS)	143,698	156,759	216,295
	RESERVER BALANCE		282,000	×.
	Total Revenue	144,937	440,559	216,295
			277,814	(224,264)
			170.71%	-50.90%
Expense	Description	3YR AVERAGE	Budget FY 2021-22	Proposed FY 2022-2023
4090 4102	STS & RDS PRELIM. ENG.		***************************************	55,000
4090 4103	STS & RDS CONST. ENG.	-		45,000
4090 4104	STS & RDS CONSTRUCTION	81,968	440,000	403,363
	Total Expense	81,968	440,000	503,363
			440,000	63,363
			# <i>DIV/0!</i>	14.40%
	Total Salaries and Expense	81,968	440,000	503,363
	•		440,000	63,363
			#DIV/0!	14.40%
	Total Net	62,970	559	(287,068)
	_		(162,186)	(287,627)
			-99.66%	-51453.85%

MeasureC-Fund 035 33

ETIME	44.	067	AB2928 GAS TAX	
THE STATE OF THE S	##:	un/	ADZYZN U AN I AN	

FUND #: 067	AB2928 GAS TAX			
Revenue	Description	3YR AVERAGE	Budget FY 2021-22	Proposed FY 2022-2023
3546	MISCELLANEOUS REVENUE	6,216	7#1	-
3650	GAS TAX (HUTA 2103)	39,043	61,502	73,041
	Total Revenue	45,259	61,502	73,041
			8,255	11,539
			15.50%	18.76%
Expense	Description	3YR AVERAGE	<b>Budget FY 2021-22</b>	Proposed FY 2022-2023
4090 1000	STS & RDS SALARIES	12,691	18,349	26,360
4090 1005	STS & RDS OVERTIME	62	100	*
4090 1010	STS & RDS FICA	1,026	明憲法	2,002
4090 1013	STS & RDS PERS RETIREMENT	1,947	( <u>a</u>	2,986
4090 1015	STS & RDS WKRS COMP	1,744	1221	2,192
4090 1022	STS & RDS UNFUNDED LIABIL	2,078	1,879	3,030
4090 1025	STS & RDS MEDICAL INSURAN	2,828	0 <del>=</del> 0	6,575
4090 1026	STS & RDS DENTAL INSURANC	231	7. <del>5.</del>	414
4090 1027	STS & RDS VISION INSURANC	41		80
	Total Salaries	22,647	20,328	43,639
			(3,610)	23,311
			-15%	115%
4090 2012	STS & RDS UNIFORM EXPENSE	æ;	100	100
4090 2502	STS & RDS INSURANCE	1,055	-	1,709
4090 2523	STS & RDS TELEPHONE	319	275	310
4090 4104	STS & RDS CONSTRUCTION	<b>₩</b> 5	38,000	30,000
4090 5035	STS & RDS VEHICLE/EQUIP			1,500
	Total Expense	1,374	38,375	33,619
	-		36,916	(4,756)
			2529.99%	-12.39%
	Total Salaries and Expense	24,021	58,703	77,258
			33,306	18,555
			131.14%	31.61%
	Total Net	21,238	2,799	(4,217)
	<del>-</del>		(25,051)	(7,016)
			-89.95%	-250.65%

GAS Tax - Fund 067 34

## **Enterprise Total Budgets**

<u>Fund</u>	Revenue	Salaries	Operation Expense	Net Revenue	Debt Service	Debt Service %
016 Airport Operation	35,860	14,765	39,699	(18,604)		
036 Water Operation	2,076,330	575,198	903,744	71,289	526,098	1.77
037 Water Capital Operation	(2)	\ <del>\\</del>		-		
040 Sewer Operation	1,678,500	653,261	460,288	272,385	292,566	3.21
041 Sewer Capital Operation	*	12		2		
043 Light and Landscape	63,300	37,765	15,354	10,181		
080 Solid Waste Service	505,656	66,234	423,715	15,707		
Totals	4,359,646	1,347,224	1,842,801	350,956	818,665	

FUND #: 016	STATE OF CALIFORNIA AVIATION AID			
Revenue	Description	3YR AVERAGE	Budget FY 2021-2022	Proposed FY 2021-2022
3006	AIRPORT PROPERTY TAXES	7,271	3,000	7,500
3504	AIRPORT HANGER LEASE	1,800	1,080	1,080
3505	AIRPORT USE OF RUNWAY	16,533	16,800	16,800
3506	TIE DOWN FEES	360	480	480
3850	STATE AID FOR AVIATION	10,000	10,000	10,000
	Total Revenue	35,965	31,360	35,860
			*	4,500
			0.00%	14.35%
Expense	Description	3YR AVERAGE	<b>Budget FY 2021-2022</b>	Proposed FY 2021-2022
4190 1000	AIRPORT SALARIES	5,517	6,289	8,779
4190 1005	AIRPORT OVERTIME	5	2	<u>=</u>
4190 1010	AIRPORT FICA	425	481	667
4190 1013	AIRPORT PERS	985	1,111	1,331
4190 1015	AIRPORT WKRS COMP	389	497	730
4190 1022	AIRPORT UNFUNDED LIABILITY	475	689	1,179
4190 1025	AIRPORT MEDICAL INSURANCE	904	1,177	1,942
4190 1026	AIRPORT DENTAL INSURANCE	73	80	115
4190 1027	AIRPORT VISION INSURANCE	13	15	22
	Total Salaries	8,786	10,339	14,765
			(78)	4,426
			-0.75%	42.81%
Expense	Description	3YR AVERAGE	Budget FY 2021-2022	Proposed FY 2021-2022
4190 2017	AIRPORT CHEMICALS	221	500	600
4190 2501	AIRPORT ADVERTISEMENT	2,640	1,000	500
4190 2502	AIRPORT INSURANCE	13,044	5,000	16,000
4190 2503	AIRPORT DUES/FEES	48	25	25
4190 2523	AIRPORT TELEPHONE	339	230	350
4190 2526	AIRPORT ELECTRICITY/GAS	3,005	2,700	2,700
4190 2533	AIRPORT PROPERTY TAXES	139	150	150
4190 2539	AIRPORT INTERNET ACCESS	46	35	35
4190 3010	AIRPORT R&M RUNWAY	249	100	100
4190 3501	AIRPORT AUDIT FEES	125	410	810
4190 3502	AIRPORT ATTORNEY FEE'S	224	150	500
4190 3504	AIRPORT C/W SERVICE FEE	333	350	270
4190 3506	AIRPORT ENGINEERING	15,578	7,500	16,000
4190 3515	AIRPORT COMP SERVICE AGREEMENT	522	713	659
4190 4104	AIRPORT CONSTRUCTION	24,723		
4190 5035	AIRPORT VEHICLE/EQUIPMENT			1,000
	Total Expense	61,111	18,863	39,699
			1,373	20,836
			7.85%	110.46%
	Total Salaries and Expense	69,897	29,202	54,464
	•		1,295	25,262
			4.64%	86.51%
	Total Net	(33,933)	2,158	(18,604)
			(1,295)	(20,762)
			-37.50%	-962.11%

Airport\_016 36

FUND #: 036	WATER ENTERPRISE			
Revenue	Description	3YR AVERAGE	Budget FY 2021-2022	Proposed FY 2022-2023
3301	INTEREST INCOME	24,813	15,000	15,000
3520	PENALTIES/LATE FEES'	39,278	40,000	=
3546	MISCELLANEOUS REVENUE	2,634	330	330
3547	WATER SERVICE REVENUE	1,706,607	1,810,000	1,905,000
3550	WATER TURN ON FEE	3,442	2,000	2,000
3554	BACK FLOW PREVENTION PROGRAM.	696	1,000	1,000
3576	WATER SERVICE - FIRE HYDRANT	9,567	3,000	3,000
3604	RATE STABILIZATION	-	150,000	150,000
	Total Revenue	1,787,037	2,021,330	2,076,330
			97,972	55,000
			5.09%	2.72%
Expense	Description	3YR AVERAGE	Budget FY 2021-2022	Proposed FY 2022-2023
4012 1000	WATER OPER SALARIES	273,565	280,000	304,571
4012 1002	WATER OPER WAGES/OTHER	15,878	16,650	17,426
4012 1005	WATER OPER OVERTIME	5,309	5,000	6,000
4012 1010	WATER OPER FICA	23,594	22,700	24,313
4012 1013	WATER OPER PERS	41,427	37,000	44,408
4012 1014	WATER OPER ST UNEMPLOYMENT	1,651	4,000	4,000
4012 1015	WATER OPER WKRS COMP	26,128	23,400	26,618
4012 1022	WATER OPER UNFUNDED LIABILITY	35,155	32,400	52,661
4012 1025	WATER OPER MEDICAL INSURANCE	54,307	60,300	70,962
4012 1026	WATER OPER DENTAL INSURANCE	5,643	4,800	5,002
4012 1027	WATER OPER VISION INSURANCE	1,030	800	905
4012 1028	WATER OPER MEDICAL RETIREE	3,739	4,000	3,591
4012 1031	WATER OPER COUNCIL INSURANCE		11,600	14,742
	Total Salaries	487,425	502,650	575,198
			21,177	\$ 72,548.41
			0.0440	14.43%
Expense	Description	3YR AVERAGE	<b>Budget FY 2021-2022</b>	Proposed FY 2022-2023
4012 2001	WATER OPER OFFICE SUPPLIES	4,978	3,800	3,500
4012 2005	WATER OPER POSTAGE & SHIPPING	5,867	5,900	5,700
4012 2006	WATER OPER MEDICAL SUPPLY	374	500	500
4012 2006 4012 2008	WATER OPER MEDICAL SUPPLY WATER OPER JANITORIAL SUPPLY	374 1,609	500 3,100	500 2,000
4012 2006 4012 2008 4012 2009	WATER OPER MEDICAL SUPPLY WATER OPER JANITORIAL SUPPLY WATER OPER OPERATIONAL	374 1,609 3,304	500 3,100 1,900	500 2,000 1,900
4012 2006 4012 2008 4012 2009 4012 2011	WATER OPER MEDICAL SUPPLY WATER OPER JANITORIAL SUPPLY WATER OPER OPERATIONAL WATER OPER PROTECT CLOTHING	374 1,609 3,304 896	500 3,100 1,900 1,200	500 2,000 1,900 1,200
4012 2006 4012 2008 4012 2009 4012 2011 4012 2012	WATER OPER MEDICAL SUPPLY WATER OPER JANITORIAL SUPPLY WATER OPER OPERATIONAL WATER OPER PROTECT CLOTHING WATER OPER UNIFORM EXPENSE	374 1,609 3,304 896 50	500 3,100 1,900 1,200 1,550	500 2,000 1,900 1,200 1,550
4012 2006 4012 2008 4012 2009 4012 2011 4012 2012 4012 2013	WATER OPER MEDICAL SUPPLY WATER OPER JANITORIAL SUPPLY WATER OPER OPERATIONAL WATER OPER PROTECT CLOTHING WATER OPER UNIFORM EXPENSE WATER OPER GAS, OIL, LUBE	374 1,609 3,304 896 50 10,682	500 3,100 1,900 1,200 1,550 8,300	500 2,000 1,900 1,200 1,550 13,500
4012 2006 4012 2008 4012 2009 4012 2011 4012 2012 4012 2013 4012 2014	WATER OPER MEDICAL SUPPLY WATER OPER JANITORIAL SUPPLY WATER OPER OPERATIONAL WATER OPER PROTECT CLOTHING WATER OPER UNIFORM EXPENSE WATER OPER GAS, OIL, LUBE WATER OPER TIRES, BATT, AC	374 1,609 3,304 896 50 10,682 2,394	500 3,100 1,900 1,200 1,550 8,300 2,500	500 2,000 1,900 1,200 1,550 13,500 2,500
4012 2006 4012 2008 4012 2009 4012 2011 4012 2012 4012 2013 4012 2014 4012 2016	WATER OPER MEDICAL SUPPLY WATER OPER JANITORIAL SUPPLY WATER OPER OPERATIONAL WATER OPER PROTECT CLOTHING WATER OPER UNIFORM EXPENSE WATER OPER GAS, OIL, LUBE WATER OPER TIRES, BATT, AC WATER OPER SAFETY EQUIPMENT	374 1,609 3,304 896 50 10,682 2,394 167	500 3,100 1,900 1,200 1,550 8,300 2,500 400	500 2,000 1,900 1,200 1,550 13,500 2,500 400
4012 2006 4012 2008 4012 2009 4012 2011 4012 2012 4012 2013 4012 2014 4012 2016 4012 2017	WATER OPER MEDICAL SUPPLY WATER OPER JANITORIAL SUPPLY WATER OPER OPERATIONAL WATER OPER PROTECT CLOTHING WATER OPER UNIFORM EXPENSE WATER OPER GAS, OIL, LUBE WATER OPER TIRES, BATT, AC WATER OPER SAFETY EQUIPMENT WATER OPER CHEMICALS	374 1,609 3,304 896 50 10,682 2,394 167 35,963	500 3,100 1,900 1,200 1,550 8,300 2,500 400 35,000	500 2,000 1,900 1,200 1,550 13,500 2,500 400 42,000
4012 2006 4012 2008 4012 2009 4012 2011 4012 2012 4012 2013 4012 2014 4012 2016 4012 2017 4012 2501	WATER OPER MEDICAL SUPPLY WATER OPER JANITORIAL SUPPLY WATER OPER OPERATIONAL WATER OPER PROTECT CLOTHING WATER OPER UNIFORM EXPENSE WATER OPER GAS, OIL, LUBE WATER OPER TIRES, BATT, AC WATER OPER SAFETY EQUIPMENT WATER OPER CHEMICALS WATER OPER ADVERTISEMENT	374 1,609 3,304 896 50 10,682 2,394 167 35,963 2,000	500 3,100 1,900 1,200 1,550 8,300 2,500 400 35,000 1,500	500 2,000 1,900 1,200 1,550 13,500 2,500 400 42,000 1,500
4012 2006 4012 2008 4012 2009 4012 2011 4012 2012 4012 2013 4012 2014 4012 2016 4012 2017 4012 2501 4012 2501	WATER OPER MEDICAL SUPPLY WATER OPER JANITORIAL SUPPLY WATER OPER OPERATIONAL WATER OPER PROTECT CLOTHING WATER OPER UNIFORM EXPENSE WATER OPER GAS, OIL, LUBE WATER OPER TIRES, BATT, AC WATER OPER SAFETY EQUIPMENT WATER OPER CHEMICALS WATER OPER ADVERTISEMENT WATER OPER INSURANCE	374 1,609 3,304 896 50 10,682 2,394 167 35,963 2,000 22,098	500 3,100 1,900 1,200 1,550 8,300 2,500 400 35,000 1,500 38,100	500 2,000 1,900 1,200 1,550 13,500 2,500 400 42,000 1,500 80,928
4012 2006 4012 2008 4012 2009 4012 2011 4012 2012 4012 2013 4012 2014 4012 2016 4012 2017 4012 2501 4012 2502 4012 2503	WATER OPER MEDICAL SUPPLY WATER OPER JANITORIAL SUPPLY WATER OPER OPERATIONAL WATER OPER PROTECT CLOTHING WATER OPER UNIFORM EXPENSE WATER OPER GAS, OIL, LUBE WATER OPER TIRES, BATT, AC WATER OPER SAFETY EQUIPMENT WATER OPER CHEMICALS WATER OPER ADVERTISEMENT WATER OPER INSURANCE WATER OPER DUES/FEES	374 1,609 3,304 896 50 10,682 2,394 167 35,963 2,000 22,098 20,240	500 3,100 1,900 1,200 1,550 8,300 2,500 400 35,000 1,500 38,100 25,000	500 2,000 1,900 1,200 1,550 13,500 2,500 400 42,000 1,500 80,928 25,000
4012 2006 4012 2008 4012 2009 4012 2011 4012 2012 4012 2013 4012 2014 4012 2016 4012 2017 4012 2501 4012 2501 4012 2502 4012 2503 4012 2504	WATER OPER MEDICAL SUPPLY WATER OPER JANITORIAL SUPPLY WATER OPER OPERATIONAL WATER OPER PROTECT CLOTHING WATER OPER UNIFORM EXPENSE WATER OPER GAS, OIL, LUBE WATER OPER TIRES, BATT, AC WATER OPER SAFETY EQUIPMENT WATER OPER CHEMICALS WATER OPER ADVERTISEMENT WATER OPER INSURANCE WATER OPER DUES/FEES WATER OPER REG/TUITION	374 1,609 3,304 896 50 10,682 2,394 167 35,963 2,000 22,098 20,240 575	500 3,100 1,900 1,200 1,550 8,300 2,500 400 35,000 1,500 38,100 25,000 800	500 2,000 1,900 1,200 1,550 13,500 2,500 400 42,000 1,500 80,928 25,000 800
4012 2006 4012 2008 4012 2009 4012 2011 4012 2012 4012 2013 4012 2014 4012 2016 4012 2017 4012 2501 4012 2502 4012 2503 4012 2504 4012 2505	WATER OPER MEDICAL SUPPLY WATER OPER JANITORIAL SUPPLY WATER OPER OPERATIONAL WATER OPER PROTECT CLOTHING WATER OPER UNIFORM EXPENSE WATER OPER GAS, OIL, LUBE WATER OPER TIRES, BATT, AC WATER OPER SAFETY EQUIPMENT WATER OPER CHEMICALS WATER OPER ADVERTISEMENT WATER OPER INSURANCE WATER OPER DUES/FEES WATER OPER REG/TUITION WATER OPER TRANS & TRAVEL	374 1,609 3,304 896 50 10,682 2,394 167 35,963 2,000 22,098 20,240 575 389	500 3,100 1,900 1,200 1,550 8,300 2,500 400 35,000 1,500 38,100 25,000 800 500	500 2,000 1,900 1,200 1,550 13,500 2,500 400 42,000 1,500 80,928 25,000 800 500
4012 2006 4012 2008 4012 2009 4012 2011 4012 2012 4012 2013 4012 2014 4012 2016 4012 2017 4012 2501 4012 2502 4012 2503 4012 2504 4012 2505 4012 2506	WATER OPER MEDICAL SUPPLY WATER OPER JANITORIAL SUPPLY WATER OPER OPERATIONAL WATER OPER PROTECT CLOTHING WATER OPER UNIFORM EXPENSE WATER OPER GAS, OIL, LUBE WATER OPER TIRES, BATT, AC WATER OPER SAFETY EQUIPMENT WATER OPER CHEMICALS WATER OPER ADVERTISEMENT WATER OPER INSURANCE WATER OPER DUES/FEES WATER OPER REG/TUITION WATER OPER TRANS & TRAVEL WATER OPER MEETING EXP	374 1,609 3,304 896 50 10,682 2,394 167 35,963 2,000 22,098 20,240 575 389 217	\$500 3,100 1,900 1,200 1,550 8,300 2,500 400 35,000 1,500 38,100 25,000 800 500 300	500 2,000 1,900 1,200 1,550 13,500 2,500 400 42,000 1,500 80,928 25,000 800 500 300
4012 2006 4012 2008 4012 2009 4012 2011 4012 2012 4012 2013 4012 2014 4012 2016 4012 2017 4012 2501 4012 2502 4012 2503 4012 2503 4012 2504 4012 2505 4012 2506 4012 2519	WATER OPER MEDICAL SUPPLY WATER OPER JANITORIAL SUPPLY WATER OPER OPERATIONAL WATER OPER PROTECT CLOTHING WATER OPER UNIFORM EXPENSE WATER OPER GAS, OIL, LUBE WATER OPER TIRES, BATT, AC WATER OPER SAFETY EQUIPMENT WATER OPER CHEMICALS WATER OPER ADVERTISEMENT WATER OPER INSURANCE WATER OPER DUES/FEES WATER OPER REG/TUITION WATER OPER TRANS & TRAVEL WATER OPER MEETING EXP WATER OPER TAX ON WELLS	374 1,609 3,304 896 50 10,682 2,394 167 35,963 2,000 22,098 20,240 575 389 217 1,976	\$00 3,100 1,900 1,200 1,550 8,300 2,500 400 35,000 1,500 38,100 25,000 800 500 300 2,000	500 2,000 1,900 1,200 1,550 13,500 2,500 400 42,000 1,500 80,928 25,000 800 500 300 2,000
4012 2006 4012 2008 4012 2009 4012 2011 4012 2012 4012 2013 4012 2014 4012 2016 4012 2017 4012 2501 4012 2502 4012 2503 4012 2503 4012 2504 4012 2505 4012 2506 4012 2519 4012 2523	WATER OPER MEDICAL SUPPLY WATER OPER JANITORIAL SUPPLY WATER OPER OPERATIONAL WATER OPER PROTECT CLOTHING WATER OPER UNIFORM EXPENSE WATER OPER GAS, OIL, LUBE WATER OPER TIRES, BATT, AC WATER OPER SAFETY EQUIPMENT WATER OPER CHEMICALS WATER OPER ADVERTISEMENT WATER OPER INSURANCE WATER OPER DUES/FEES WATER OPER REG/TUITION WATER OPER TRANS & TRAVEL WATER OPER MEETING EXP WATER OPER TAX ON WELLS WATER OPER TELEPHONE	374 1,609 3,304 896 50 10,682 2,394 167 35,963 2,000 22,098 20,240 575 389 217 1,976 3,093	\$00 3,100 1,900 1,200 1,550 8,300 2,500 400 35,000 1,500 38,100 25,000 800 500 300 2,000 2,700	500 2,000 1,900 1,200 1,550 13,500 2,500 400 42,000 1,500 80,928 25,000 800 500 300 2,000 3,000
4012 2006 4012 2008 4012 2009 4012 2011 4012 2012 4012 2013 4012 2014 4012 2016 4012 2017 4012 2501 4012 2502 4012 2503 4012 2503 4012 2504 4012 2505 4012 2506 4012 2519 4012 2523 4012 2523	WATER OPER MEDICAL SUPPLY WATER OPER JANITORIAL SUPPLY WATER OPER OPERATIONAL WATER OPER PROTECT CLOTHING WATER OPER UNIFORM EXPENSE WATER OPER GAS, OIL, LUBE WATER OPER TIRES, BATT, AC WATER OPER SAFETY EQUIPMENT WATER OPER CHEMICALS WATER OPER ADVERTISEMENT WATER OPER INSURANCE WATER OPER DUES/FEES WATER OPER REG/TUITION WATER OPER TRANS & TRAVEL WATER OPER MEETING EXP WATER OPER TAX ON WELLS WATER OPER TELEPHONE WATER OPER ELECTRICITY/GAS	374 1,609 3,304 896 50 10,682 2,394 167 35,963 2,000 22,098 20,240 575 389 217 1,976 3,093 261,484	\$00 3,100 1,900 1,200 1,550 8,300 2,500 400 35,000 1,500 38,100 25,000 800 500 300 2,000 2,700 165,900	500 2,000 1,900 1,200 1,550 13,500 2,500 400 42,000 1,500 80,928 25,000 800 500 300 2,000 3,000 245,000
4012 2006 4012 2008 4012 2009 4012 2011 4012 2012 4012 2013 4012 2016 4012 2017 4012 2501 4012 2502 4012 2503 4012 2503 4012 2504 4012 2505 4012 2506 4012 2519 4012 2523 4012 2523 4012 2526 4012 2533	WATER OPER MEDICAL SUPPLY WATER OPER JANITORIAL SUPPLY WATER OPER OPERATIONAL WATER OPER PROTECT CLOTHING WATER OPER UNIFORM EXPENSE WATER OPER GAS, OIL, LUBE WATER OPER TIRES, BATT, AC WATER OPER SAFETY EQUIPMENT WATER OPER CHEMICALS WATER OPER ADVERTISEMENT WATER OPER INSURANCE WATER OPER DUES/FEES WATER OPER REG/TUITION WATER OPER TRANS & TRAVEL WATER OPER MEETING EXP WATER OPER TAX ON WELLS WATER OPER TELEPHONE WATER OPER ELECTRICITY/GAS WATER OPER PROPERTY TAXES	374 1,609 3,304 896 50 10,682 2,394 167 35,963 2,000 22,098 20,240 575 389 217 1,976 3,093 261,484 139	\$00 3,100 1,900 1,200 1,550 8,300 2,500 400 35,000 1,500 38,100 25,000 800 500 300 2,000 2,700 165,900 150	500 2,000 1,900 1,200 1,550 13,500 2,500 400 42,000 1,500 80,928 25,000 800 500 300 2,000 3,000 245,000 150
4012 2006 4012 2008 4012 2009 4012 2011 4012 2012 4012 2013 4012 2014 4012 2016 4012 2017 4012 2501 4012 2502 4012 2503 4012 2504 4012 2505 4012 2506 4012 2519 4012 2523 4012 2523 4012 2523 4012 2533 4012 2536	WATER OPER MEDICAL SUPPLY WATER OPER JANITORIAL SUPPLY WATER OPER OPERATIONAL WATER OPER PROTECT CLOTHING WATER OPER UNIFORM EXPENSE WATER OPER GAS, OIL, LUBE WATER OPER TIRES, BATT, AC WATER OPER SAFETY EQUIPMENT WATER OPER CHEMICALS WATER OPER ADVERTISEMENT WATER OPER INSURANCE WATER OPER DUES/FEES WATER OPER REG/TUITION WATER OPER TRANS & TRAVEL WATER OPER MEETING EXP WATER OPER TAX ON WELLS WATER OPER TELEPHONE WATER OPER ELECTRICITY/GAS WATER OPER PROPERTY TAXES WATER OPER ENVIR. MANDATES	374 1,609 3,304 896 50 10,682 2,394 167 35,963 2,000 22,098 20,240 575 389 217 1,976 3,093 261,484 139 1,581	\$00 3,100 1,900 1,200 1,550 8,300 2,500 400 35,000 1,500 38,100 25,000 800 500 300 2,700 165,900 150 1,500	500 2,000 1,900 1,200 1,550 13,500 2,500 400 42,000 1,500 80,928 25,000 800 500 300 2,000 3,000 245,000 150 1,500
4012 2006 4012 2008 4012 2009 4012 2011 4012 2012 4012 2013 4012 2014 4012 2016 4012 2017 4012 2501 4012 2502 4012 2503 4012 2504 4012 2505 4012 2506 4012 2519 4012 2523 4012 2523 4012 2533 4012 2536 4012 2536 4012 2539	WATER OPER MEDICAL SUPPLY WATER OPER JANITORIAL SUPPLY WATER OPER OPERATIONAL WATER OPER PROTECT CLOTHING WATER OPER UNIFORM EXPENSE WATER OPER GAS, OIL, LUBE WATER OPER TIRES, BATT, AC WATER OPER SAFETY EQUIPMENT WATER OPER CHEMICALS WATER OPER ADVERTISEMENT WATER OPER INSURANCE WATER OPER DUES/FEES WATER OPER REG/TUITION WATER OPER TRANS & TRAVEL WATER OPER MEETING EXP WATER OPER TAX ON WELLS WATER OPER TELEPHONE WATER OPER ELECTRICITY/GAS WATER OPER PROPERTY TAXES WATER OPER ENVIR. MANDATES WATER OPER INTERNET ACCESS	374 1,609 3,304 896 50 10,682 2,394 167 35,963 2,000 22,098 20,240 575 389 217 1,976 3,093 261,484 139 1,581 6,798	\$00 3,100 1,900 1,200 1,550 8,300 2,500 400 35,000 1,500 38,100 25,000 800 500 300 2,700 165,900 150 1,500 3,200	500 2,000 1,900 1,200 1,550 13,500 2,500 400 42,000 1,500 80,928 25,000 800 500 300 2,000 3,000 245,000 150 1,500 700
4012 2006 4012 2008 4012 2009 4012 2011 4012 2012 4012 2013 4012 2016 4012 2017 4012 2501 4012 2502 4012 2503 4012 2503 4012 2505 4012 2506 4012 2519 4012 2523 4012 2523 4012 2533 4012 2536 4012 2536 4012 2539 4012 3001	WATER OPER MEDICAL SUPPLY WATER OPER JANITORIAL SUPPLY WATER OPER OPERATIONAL WATER OPER PROTECT CLOTHING WATER OPER UNIFORM EXPENSE WATER OPER GAS, OIL, LUBE WATER OPER TIRES, BATT, AC WATER OPER SAFETY EQUIPMENT WATER OPER CHEMICALS WATER OPER ADVERTISEMENT WATER OPER INSURANCE WATER OPER DUES/FEES WATER OPER REG/TUITION WATER OPER TRANS & TRAVEL WATER OPER MEETING EXP WATER OPER TAX ON WELLS WATER OPER TELEPHONE WATER OPER ELECTRICITY/GAS WATER OPER PROPERTY TAXES WATER OPER INTERNET ACCESS WATER OPER SMALL TOOLS	374 1,609 3,304 896 50 10,682 2,394 167 35,963 2,000 22,098 20,240 575 389 217 1,976 3,093 261,484 139 1,581 6,798 1,414	\$00 3,100 1,900 1,200 1,550 8,300 2,500 400 35,000 1,500 38,100 25,000 800 500 300 2,000 2,700 165,900 150 1,500 3,200 1,200	500 2,000 1,900 1,200 1,550 13,500 2,500 400 42,000 1,500 80,928 25,000 800 500 300 2,000 3,000 245,000 150 1,500 700 1,200
4012 2006 4012 2008 4012 2009 4012 2011 4012 2012 4012 2013 4012 2016 4012 2017 4012 2501 4012 2502 4012 2503 4012 2503 4012 2504 4012 2505 4012 2506 4012 2519 4012 2523 4012 2523 4012 2533 4012 2536 4012 2536 4012 2539 4012 3001 4012 3002	WATER OPER MEDICAL SUPPLY WATER OPER JANITORIAL SUPPLY WATER OPER OPERATIONAL WATER OPER PROTECT CLOTHING WATER OPER UNIFORM EXPENSE WATER OPER GAS, OIL, LUBE WATER OPER TIRES, BATT, AC WATER OPER SAFETY EQUIPMENT WATER OPER CHEMICALS WATER OPER ADVERTISEMENT WATER OPER INSURANCE WATER OPER DUES/FEES WATER OPER REG/TUITION WATER OPER TRANS & TRAVEL WATER OPER MEETING EXP WATER OPER TAX ON WELLS WATER OPER TELEPHONE WATER OPER ELECTRICITY/GAS WATER OPER ENVIR. MANDATES WATER OPER INTERNET ACCESS WATER OPER SMALL TOOLS WATER OPER RNT/LEASE EQUIPMENT	374 1,609 3,304 896 50 10,682 2,394 167 35,963 2,000 22,098 20,240 575 389 217 1,976 3,093 261,484 139 1,581 6,798 1,414 2,019	\$00 3,100 1,900 1,200 1,550 8,300 2,500 400 35,000 1,500 38,100 25,000 800 500 300 2,000 2,700 165,900 150 1,500 3,200 1,200 1,200 1,800	500 2,000 1,900 1,200 1,550 13,500 2,500 400 42,000 1,500 80,928 25,000 800 500 300 2,000 3,000 245,000 150 1,500 700 1,200 2,000
4012 2006 4012 2008 4012 2009 4012 2011 4012 2012 4012 2014 4012 2016 4012 2501 4012 2502 4012 2503 4012 2504 4012 2505 4012 2506 4012 2519 4012 2523 4012 2523 4012 2533 4012 2536 4012 2539 4012 2539 4012 3001 4012 3002 4012 3007	WATER OPER MEDICAL SUPPLY WATER OPER JANITORIAL SUPPLY WATER OPER OPERATIONAL WATER OPER PROTECT CLOTHING WATER OPER UNIFORM EXPENSE WATER OPER GAS, OIL, LUBE WATER OPER TIRES, BATT, AC WATER OPER SAFETY EQUIPMENT WATER OPER CHEMICALS WATER OPER ADVERTISEMENT WATER OPER INSURANCE WATER OPER DUES/FEES WATER OPER REG/TUITION WATER OPER TRANS & TRAVEL WATER OPER MEETING EXP WATER OPER TAX ON WELLS WATER OPER TELEPHONE WATER OPER ELECTRICITY/GAS WATER OPER PROPERTY TAXES WATER OPER INTERNET ACCESS WATER OPER SMALL TOOLS WATER OPER RNT/LEASE EQUIPMENT WATER OPER INSTALL WATR MT	374 1,609 3,304 896 50 10,682 2,394 167 35,963 2,000 22,098 20,240 575 389 217 1,976 3,093 261,484 139 1,581 6,798 1,414 2,019 20,279	\$00 3,100 1,900 1,200 1,550 8,300 2,500 400 35,000 1,500 38,100 25,000 800 500 300 2,000 2,700 165,900 150 1,500 3,200 1,200 1,200 1,800 20,000	500 2,000 1,900 1,200 1,550 13,500 2,500 400 42,000 1,500 80,928 25,000 800 500 300 2,000 3,000 245,000 150 1,500 700 1,200 2,000
4012 2006 4012 2008 4012 2009 4012 2011 4012 2012 4012 2014 4012 2016 4012 2501 4012 2502 4012 2503 4012 2504 4012 2505 4012 2506 4012 2519 4012 2523 4012 2523 4012 2533 4012 2536 4012 2539 4012 2539 4012 3001 4012 3002 4012 3007 4012 3011	WATER OPER MEDICAL SUPPLY WATER OPER JANITORIAL SUPPLY WATER OPER OPERATIONAL WATER OPER PROTECT CLOTHING WATER OPER UNIFORM EXPENSE WATER OPER GAS, OIL, LUBE WATER OPER TIRES, BATT, AC WATER OPER SAFETY EQUIPMENT WATER OPER CHEMICALS WATER OPER ADVERTISEMENT WATER OPER INSURANCE WATER OPER DUES/FEES WATER OPER REG/TUITION WATER OPER TRANS & TRAVEL WATER OPER MEETING EXP WATER OPER TELEPHONE WATER OPER TELEPHONE WATER OPER ELECTRICITY/GAS WATER OPER ENVIR. MANDATES WATER OPER INTERNET ACCESS WATER OPER SMALL TOOLS WATER OPER RNT/LEASE EQUIPMENT WATER OPER R&M VEHICLE	374 1,609 3,304 896 50 10,682 2,394 167 35,963 2,000 22,098 20,240 575 389 217 1,976 3,093 261,484 139 1,581 6,798 1,414 2,019 20,279 4,924	\$00 3,100 1,900 1,200 1,550 8,300 2,500 400 35,000 1,500 38,100 25,000 800 500 300 2,000 2,700 165,900 150 1,500 3,200 1,200 1,200 1,800 20,000 3,000	500 2,000 1,900 1,200 1,550 13,500 2,500 400 42,000 1,500 80,928 25,000 800 500 300 2,000 3,000 245,000 150 1,500 700 1,200 2,000 -
4012 2006 4012 2008 4012 2009 4012 2011 4012 2012 4012 2014 4012 2016 4012 2501 4012 2502 4012 2503 4012 2504 4012 2505 4012 2506 4012 2519 4012 2523 4012 2523 4012 2533 4012 2536 4012 2536 4012 2539 4012 2539 4012 3001 4012 3002 4012 3007 4012 3011 4012 3012	WATER OPER MEDICAL SUPPLY WATER OPER JANITORIAL SUPPLY WATER OPER OPERATIONAL WATER OPER PROTECT CLOTHING WATER OPER UNIFORM EXPENSE WATER OPER GAS, OIL, LUBE WATER OPER TIRES, BATT, AC WATER OPER SAFETY EQUIPMENT WATER OPER CHEMICALS WATER OPER ADVERTISEMENT WATER OPER INSURANCE WATER OPER DUES/FEES WATER OPER REG/TUITION WATER OPER TRANS & TRAVEL WATER OPER MEETING EXP WATER OPER TAX ON WELLS WATER OPER TELEPHONE WATER OPER ELECTRICITY/GAS WATER OPER ELECTRICITY/GAS WATER OPER ENVIR. MANDATES WATER OPER INTERNET ACCESS WATER OPER SMALL TOOLS WATER OPER RNT/LEASE EQUIPMENT WATER OPER R&M VEHICLE WATER OPER REPAIR EQUIPMENT	374 1,609 3,304 896 50 10,682 2,394 167 35,963 2,000 22,098 20,240 575 389 217 1,976 3,093 261,484 139 1,581 6,798 1,414 2,019 20,279 4,924 40,899	\$00 3,100 1,900 1,200 1,550 8,300 2,500 400 35,000 1,500 38,100 25,000 800 500 300 2,000 2,700 165,900 150 1,500 3,200 1,200 1,200 1,800 20,000 3,000 45,000	500 2,000 1,900 1,900 1,200 1,550 13,500 2,500 400 42,000 1,500 80,928 25,000 800 500 300 2,000 3,000 245,000 150 1,500 700 1,200 2,000 - 3,000 175,000
4012 2006 4012 2008 4012 2009 4012 2011 4012 2012 4012 2014 4012 2016 4012 2501 4012 2502 4012 2503 4012 2504 4012 2505 4012 2506 4012 2519 4012 2523 4012 2523 4012 2533 4012 2536 4012 2539 4012 2539 4012 3001 4012 3002 4012 3007 4012 3011 4012 3012 4012 3013	WATER OPER MEDICAL SUPPLY WATER OPER JANITORIAL SUPPLY WATER OPER OPERATIONAL WATER OPER PROTECT CLOTHING WATER OPER UNIFORM EXPENSE WATER OPER GAS, OIL, LUBE WATER OPER TIRES, BATT, AC WATER OPER SAFETY EQUIPMENT WATER OPER CHEMICALS WATER OPER ADVERTISEMENT WATER OPER INSURANCE WATER OPER DUES/FEES WATER OPER REG/TUITION WATER OPER TRANS & TRAVEL WATER OPER MEETING EXP WATER OPER TELEPHONE WATER OPER TELEPHONE WATER OPER ELECTRICITY/GAS WATER OPER ENVIR. MANDATES WATER OPER INTERNET ACCESS WATER OPER SMALL TOOLS WATER OPER RNT/LEASE EQUIPMENT WATER OPER R&M VEHICLE WATER OPER REPAIR EQUIPMENT WATER OPER REPAIR EQUIPMENT WATER OPER REPAIR FACILTS	374 1,609 3,304 896 50 10,682 2,394 167 35,963 2,000 22,098 20,240 575 389 217 1,976 3,093 261,484 139 1,581 6,798 1,414 2,019 20,279 4,924 40,899 39,658	\$00 3,100 1,900 1,200 1,550 8,300 2,500 400 35,000 1,500 38,100 25,000 800 500 300 2,000 2,700 165,900 150 1,500 3,200 1,200 1,200 1,800 20,000 3,000 45,000 90,000	500 2,000 1,900 1,200 1,550 13,500 2,500 400 42,000 1,500 80,928 25,000 800 500 300 2,000 3,000 245,000 150 1,500 700 1,200 2,000 3,000 175,000 40,000
4012 2006 4012 2008 4012 2009 4012 2011 4012 2012 4012 2014 4012 2016 4012 2501 4012 2502 4012 2503 4012 2504 4012 2505 4012 2506 4012 2519 4012 2523 4012 2523 4012 2526 4012 2533 4012 2536 4012 2539 4012 2539 4012 3001 4012 3002 4012 3007 4012 3011 4012 3012 4012 3013 4012 3020	WATER OPER MEDICAL SUPPLY WATER OPER JANITORIAL SUPPLY WATER OPER OPERATIONAL WATER OPER PROTECT CLOTHING WATER OPER UNIFORM EXPENSE WATER OPER GAS, OIL, LUBE WATER OPER TIRES, BATT, AC WATER OPER SAFETY EQUIPMENT WATER OPER CHEMICALS WATER OPER ADVERTISEMENT WATER OPER INSURANCE WATER OPER DUES/FEES WATER OPER REG/TUITION WATER OPER TRANS & TRAVEL WATER OPER MEETING EXP WATER OPER TELEPHONE WATER OPER ELECTRICITY/GAS WATER OPER ELECTRICITY/GAS WATER OPER ENVIR. MANDATES WATER OPER INTERNET ACCESS WATER OPER SMALL TOOLS WATER OPER RNT/LEASE EQUIPMENT WATER OPER REPAIR EQUIPMENT WATER OPER REPAIR EQUIPMENT WATER OPER REPAIR FACILTS WATER OPER REPAIR FACILTS WATER OPER WATER LINE REPR	374 1,609 3,304 896 50 10,682 2,394 167 35,963 2,000 22,098 20,240 575 389 217 1,976 3,093 261,484 139 1,581 6,798 1,414 2,019 20,279 4,924 40,899 39,658 11,718	\$00 3,100 1,900 1,200 1,550 8,300 2,500 400 35,000 1,500 38,100 25,000 800 500 300 2,000 2,700 165,900 150 1,500 3,200 1,200 1,800 20,000 3,000 45,000 90,000 40,000	500 2,000 1,900 1,200 1,550 13,500 2,500 400 42,000 1,500 80,928 25,000 800 500 300 2,000 3,000 245,000 150 1,500 700 1,200 2,000 - 3,000 175,000 40,000 70,000
4012 2006 4012 2008 4012 2009 4012 2011 4012 2012 4012 2014 4012 2016 4012 2501 4012 2501 4012 2502 4012 2503 4012 2504 4012 2505 4012 2506 4012 2519 4012 2523 4012 2523 4012 2533 4012 2536 4012 2539 4012 2539 4012 3001 4012 3002 4012 3011 4012 3012 4012 3012 4012 3013 4012 3020 4012 3020 4012 3501	WATER OPER MEDICAL SUPPLY WATER OPER JANITORIAL SUPPLY WATER OPER OPERATIONAL WATER OPER PROTECT CLOTHING WATER OPER UNIFORM EXPENSE WATER OPER GAS, OIL, LUBE WATER OPER TIRES, BATT, AC WATER OPER SAFETY EQUIPMENT WATER OPER CHEMICALS WATER OPER ADVERTISEMENT WATER OPER INSURANCE WATER OPER DUES/FEES WATER OPER REG/TUITION WATER OPER REG/TUITION WATER OPER MEETING EXP WATER OPER TAX ON WELLS WATER OPER TELEPHONE WATER OPER ELECTRICITY/GAS WATER OPER ELECTRICITY/GAS WATER OPER ENVIR. MANDATES WATER OPER INTERNET ACCESS WATER OPER SMALL TOOLS WATER OPER RNT/LEASE EQUIPMENT WATER OPER REPAIR EQUIPMENT WATER OPER REPAIR EQUIPMENT WATER OPER REPAIR FACILTS WATER OPER WATER LINE REPR WATER OPER AUDIT FEES	374 1,609 3,304 896 50 10,682 2,394 167 35,963 2,000 22,098 20,240 575 389 217 1,976 3,093 261,484 139 1,581 6,798 1,414 2,019 20,279 4,924 40,899 39,658 11,718 14,955	\$00 3,100 1,900 1,200 1,550 8,300 2,500 400 35,000 1,500 38,100 25,000 800 500 300 2,000 2,700 165,900 150 1,500 3,200 1,200 1,800 20,000 3,000 45,000 90,000 40,000 13,120	500 2,000 1,900 1,200 1,550 13,500 2,500 400 42,000 1,500 80,928 25,000 800 500 300 2,000 3,000 245,000 150 1,500 700 1,200 2,000 - 3,000 175,000 40,000 70,000 13,365
4012 2006 4012 2008 4012 2009 4012 2011 4012 2012 4012 2014 4012 2016 4012 2501 4012 2502 4012 2503 4012 2504 4012 2505 4012 2506 4012 2519 4012 2523 4012 2523 4012 2533 4012 2536 4012 2539 4012 2539 4012 3001 4012 3002 4012 3007 4012 3011 4012 3012 4012 3013 4012 3020 4012 3501 4012 3501	WATER OPER MEDICAL SUPPLY WATER OPER JANITORIAL SUPPLY WATER OPER OPERATIONAL WATER OPER PROTECT CLOTHING WATER OPER UNIFORM EXPENSE WATER OPER GAS, OIL, LUBE WATER OPER TIRES, BATT, AC WATER OPER SAFETY EQUIPMENT WATER OPER CHEMICALS WATER OPER ADVERTISEMENT WATER OPER INSURANCE WATER OPER DUES/FEES WATER OPER REG/TUITION WATER OPER REG/TUITION WATER OPER MEETING EXP WATER OPER TAX ON WELLS WATER OPER TELEPHONE WATER OPER ELECTRICITY/GAS WATER OPER ELECTRICITY/GAS WATER OPER ENVIR. MANDATES WATER OPER INTERNET ACCESS WATER OPER SMALL TOOLS WATER OPER RNT/LEASE EQUIPMENT WATER OPER REPAIR EQUIPMENT WATER OPER REPAIR EQUIPMENT WATER OPER WATER LINE REPR WATER OPER AUDIT FEES WATER OPER AUDIT FEES	374 1,609 3,304 896 50 10,682 2,394 167 35,963 2,000 22,098 20,240 575 389 217 1,976 3,093 261,484 139 1,581 6,798 1,414 2,019 20,279 4,924 40,899 39,658 11,718 14,955 17,042	\$00 3,100 1,900 1,200 1,550 8,300 2,500 400 35,000 1,500 38,100 25,000 800 500 300 2,000 2,700 165,900 150 1,500 3,200 1,200 1,200 1,800 20,000 3,000 45,000 90,000 40,000 13,120 20,000	500 2,000 1,900 1,200 1,550 13,500 2,500 400 42,000 1,500 80,928 25,000 800 500 300 2,000 3,000 245,000 150 1,500 700 1,200 2,000 - 3,000 175,000 40,000 70,000 13,365 20,000
4012 2006 4012 2008 4012 2009 4012 2011 4012 2012 4012 2014 4012 2016 4012 2501 4012 2501 4012 2502 4012 2503 4012 2504 4012 2505 4012 2506 4012 2519 4012 2523 4012 2523 4012 2533 4012 2536 4012 2539 4012 2539 4012 3001 4012 3002 4012 3011 4012 3012 4012 3012 4012 3013 4012 3020 4012 3020 4012 3501	WATER OPER MEDICAL SUPPLY WATER OPER JANITORIAL SUPPLY WATER OPER OPERATIONAL WATER OPER PROTECT CLOTHING WATER OPER UNIFORM EXPENSE WATER OPER GAS, OIL, LUBE WATER OPER TIRES, BATT, AC WATER OPER SAFETY EQUIPMENT WATER OPER CHEMICALS WATER OPER ADVERTISEMENT WATER OPER INSURANCE WATER OPER DUES/FEES WATER OPER REG/TUITION WATER OPER REG/TUITION WATER OPER MEETING EXP WATER OPER TAX ON WELLS WATER OPER TELEPHONE WATER OPER ELECTRICITY/GAS WATER OPER ELECTRICITY/GAS WATER OPER ENVIR. MANDATES WATER OPER INTERNET ACCESS WATER OPER SMALL TOOLS WATER OPER RNT/LEASE EQUIPMENT WATER OPER REPAIR EQUIPMENT WATER OPER REPAIR EQUIPMENT WATER OPER REPAIR FACILTS WATER OPER WATER LINE REPR WATER OPER AUDIT FEES	374 1,609 3,304 896 50 10,682 2,394 167 35,963 2,000 22,098 20,240 575 389 217 1,976 3,093 261,484 139 1,581 6,798 1,414 2,019 20,279 4,924 40,899 39,658 11,718 14,955	\$00 3,100 1,900 1,200 1,550 8,300 2,500 400 35,000 1,500 38,100 25,000 800 500 300 2,000 2,700 165,900 150 1,500 3,200 1,200 1,800 20,000 3,000 45,000 90,000 40,000 13,120	500 2,000 1,900 1,200 1,550 13,500 2,500 400 42,000 1,500 80,928 25,000 800 500 300 2,000 3,000 245,000 150 1,500 700 1,200 2,000 - 3,000 175,000 40,000 70,000 13,365

Water\_036 37

Expense	Description	3YR AVERAGE	Budget FY 2021-2022	Proposed FY 2022-2023
4012 3511	WATER OPER LAB ANALYSIS	15,236	15,000	15,500
4012 3513	WATER OPER OTHER SERVICES	19,978	16,300	12,000
4012 3514	WATER OPER SERVICE AGRMNTS	1,167	4,800	5,000
4012 3515	WATER OPER COMP SERVICE AGREEMENT	4,160	14,251	9,600
4012 3518	WATER OPER PEST CONTROL	334	300	350
4012 3521	WATER OPER TRUSTEE FEE	1,961	2,000	2,000
4012 5005	WATER OPER SOFTWARE	2	37,000	€
4012 5030	WATER OPER BAC T - TESTERS			50,000
4012 5035	WATER OPER VEHICLE/EQUIPMENT	<u> </u>	14,000	29,000
	Total Expense	596,925	660,871	903,744
	•		235,129	242,873
			38.25%	36.75%
4012 6031	WATER OPER PRINCIPLE WATER BOND	0	94,720	121,047
4012 6032	WATER OPER INTEREST WATER BOND	44,982	25,150	12,756
4012 6040	WATER OPER 16A WATER INTEREST	122,543	117,240	114,538
4012 6041	WATER OPER 16A WATER PRINCIPLE	-	90,000	90,000
4012 6044	WATER OPER SOLAR INTEREST	2	80,437	79,325
4012 6045	WATER OPER SOLAR PRINCIPLE	-	108,433	108,433
		167,525	515,980	526,098
			2.04	1.77
	Total Salaries and Expense	1,251,875	1,679,501	2,005,041
	•		255,384	325,541
			17.93%	19.38%
	Total Net	535,162	341,829	71,289
			(157,412)	(270,541)
			-31.54%	-79.14%
			-31.34/0	-/ 7.14/0

Water\_036 38

ETIND #. 027	WATER CAPITAL ENTERPRISE	T.

Revenue	Description	3YR AVERAGE	<b>Budget FY 2021-2022</b>	Proposed FY 2022-2023
3301	INTEREST INCOME	(*)	<b>5</b>	(#)
3548	CONNECTION FEES	4,000	2,000	
	Total Revenue	4,000	2,000	<b></b>
			<u> </u>	(2,000)
			0.00%	0.00%
Expense	Description	3YR AVERAGE	Budget FY 2021-2022	Proposed FY 2022-2023
4012 3020	WATER OPER WATER LINE REPR		10,000	
	Total Expense		10,000	9
	ā.		10,000	(10,000)
			#DIV/0!	-100%
	Total Salaries and Expense		10,000	
	_	<del></del>	10,000	(10,000)
			#DIV/0!	-100.00%
	Total Net	4,000	(8,000)	
			(10,000)	8,000
			-500.00%	-100.00%

WaterCapital\_037 39

FUND #: 040	SEWER ENTERPRISE			
Revenue	Description	3YR AVERAGE	<b>Budget FY 2021-2022</b>	Proposed FY 2022-2023
3301	INTEREST INCOME	18,744	8,000	8,000
3542	LEASE OF CITY PROPERTY	2,000	2,000	2,000
3546 3551	MISCELLANEOUS REVENUE TOMA-TEK SERVICE & REPAIR	(289)	500	500 50,000
3552	SEWER SERVICE REVENUE	81,235 1,506,523	95,000 1,560,000	1,600,000
3553	WASTE DISCHARGE FEES	12,473	18,000	18,000
	Total Revenue	1,620,686	1,683,500	1,678,500
	A USAN ALC POINTS	1,020,000	38,000	(5,000)
			2.31%	-0.30%
Expense	Description	3YR AVERAGE	Budget FY 2021-2022	Proposed FY 2022-2023
4013 1000	SEWER SALARIES	282,463	333,320	342,924
4013 1002	SEWER WAGES/OTHER	17,105	19,100	17,426
4013 1005	SEWER OVERTIME	3,027	3,500	3,500
4013 1010	SEWER FICA	24,180	26,956	27,221
4013 1013	SEWER PERS	43,201	44,646	50,625
4013 1014	SEWER ST UNEMPLOYMENT	1,651	2,000	2,000
4013 1015	SEWER WKRS COMP	27,132	23,843	29,802
4013 1021	SEWER TOMA-TEK WAGES	14,121	15,000	17,000
4013 1022	SEWER UNFUNDED LIABILITY	34,415	38,600	59,193
4013 1025	SEWER MEDICAL INSURANCE	56,064	72,000	78,243
4013 1026	SEWER DENTAL INSURANCE	5,762	5,800	5,606
4013 1027	SEWER VISION INSURANCE	1,049	1,000	1,001
4013 1028 4013 1031	SEWER MEDICAL RETIREE SEWER COUNCIL INSURANCE	3,739 9,257	5,150 9,200	3,978 14,742
4015 1051	Total Salaries	523,165	600,115	653,261
	Total Data 165	323,103	39,227	53,146
			7%	8.86%
E	Dttf	AND AMEDACE	Budget FY 2021-2022	Proposed FY 2022-2023
Expense 4013 2001	Description SEWER OFFICE SUPPLIES	<u>3YR AVERAGE</u> 4,967	4,000	3,500
4013 2005	SEWER POSTAGE & SHIPPING	5,867	5,700	5,700
4013 2006		2,007		5,700
4013 2000	SEWER MEDICAL SUPPLY	177	200	200
4013 2008	SEWER MEDICAL SUPPLY SEWER JANITORIAL SUPPLY	177 1,392	200 1,000	200 2,000
		177 1,392 659	200 1,000 1,000	200 2,000 500
4013 2008	SEWER JANITORIAL SUPPLY	1,392	1,000	2,000
4013 2008 4013 2009 4013 2011 4013 2012	SEWER JANITORIAL SUPPLY SEWER OPERATIONAL SEWER PROTECT CLOTHING SEWER UNIFORM EXPENSE	1,392 659 2,400 67	1,000 1,000	2,000 500 3,000 2,000
4013 2008 4013 2009 4013 2011 4013 2012 4013 2013	SEWER JANITORIAL SUPPLY SEWER OPERATIONAL SEWER PROTECT CLOTHING SEWER UNIFORM EXPENSE SEWER GAS, OIL, LUBE	1,392 659 2,400 67 11,471	1,000 1,000 2,500 1,850 10,500	2,000 500 3,000 2,000 14,000
4013 2008 4013 2009 4013 2011 4013 2012 4013 2013 4013 2014	SEWER JANITORIAL SUPPLY SEWER OPERATIONAL SEWER PROTECT CLOTHING SEWER UNIFORM EXPENSE SEWER GAS, OIL, LUBE SEWER TIRES, BATT, AC	1,392 659 2,400 67 11,471 3,164	1,000 1,000 2,500 1,850 10,500 3,000	2,000 500 3,000 2,000 14,000 3,000
4013 2008 4013 2009 4013 2011 4013 2012 4013 2013 4013 2014 4013 2016	SEWER JANITORIAL SUPPLY SEWER OPERATIONAL SEWER PROTECT CLOTHING SEWER UNIFORM EXPENSE SEWER GAS, OIL, LUBE SEWER TIRES, BATT, AC SEWER SAFETY EQUIPMENT	1,392 659 2,400 67 11,471 3,164 802	1,000 1,000 2,500 1,850 10,500 3,000	2,000 500 3,000 2,000 14,000 3,000 500
4013 2008 4013 2009 4013 2011 4013 2012 4013 2013 4013 2014 4013 2016 4013 2017	SEWER JANITORIAL SUPPLY SEWER OPERATIONAL SEWER PROTECT CLOTHING SEWER UNIFORM EXPENSE SEWER GAS, OIL, LUBE SEWER TIRES, BATT, AC SEWER SAFETY EQUIPMENT SEWER CHEMICALS	1,392 659 2,400 67 11,471 3,164 802 6,380	1,000 1,000 2,500 1,850 10,500 3,000 350 7,200	2,000 500 3,000 2,000 14,000 3,000 500 10,000
4013 2008 4013 2009 4013 2011 4013 2012 4013 2013 4013 2014 4013 2016 4013 2017 4013 2501	SEWER JANITORIAL SUPPLY SEWER OPERATIONAL SEWER PROTECT CLOTHING SEWER UNIFORM EXPENSE SEWER GAS, OIL, LUBE SEWER TIRES, BATT, AC SEWER SAFETY EQUIPMENT SEWER CHEMICALS SEWER ADVERTISEMENT	1,392 659 2,400 67 11,471 3,164 802 6,380 1,527	1,000 1,000 2,500 1,850 10,500 3,000 350 7,200 1,000	2,000 500 3,000 2,000 14,000 3,000 500 10,000 1,500
4013 2008 4013 2009 4013 2011 4013 2012 4013 2013 4013 2014 4013 2016 4013 2017 4013 2501 4013 2502	SEWER JANITORIAL SUPPLY SEWER OPERATIONAL SEWER PROTECT CLOTHING SEWER UNIFORM EXPENSE SEWER GAS, OIL, LUBE SEWER TIRES, BATT, AC SEWER SAFETY EQUIPMENT SEWER CHEMICALS SEWER ADVERTISEMENT SEWER INSURANCE	1,392 659 2,400 67 11,471 3,164 802 6,380 1,527 26,282	1,000 1,000 2,500 1,850 10,500 3,000 350 7,200 1,000 45,300	2,000 500 3,000 2,000 14,000 3,000 500 10,000 1,500 60,322
4013 2008 4013 2009 4013 2011 4013 2012 4013 2013 4013 2014 4013 2016 4013 2017 4013 2501 4013 2502 4013 2503	SEWER JANITORIAL SUPPLY SEWER OPERATIONAL SEWER PROTECT CLOTHING SEWER UNIFORM EXPENSE SEWER GAS, OIL, LUBE SEWER TIRES, BATT, AC SEWER SAFETY EQUIPMENT SEWER CHEMICALS SEWER ADVERTISEMENT SEWER INSURANCE SEWER DUES/FEES	1,392 659 2,400 67 11,471 3,164 802 6,380 1,527 26,282 42,172	1,000 1,000 2,500 1,850 10,500 3,000 350 7,200 1,000 45,300 45,000	2,000 500 3,000 2,000 14,000 3,000 500 10,000 1,500 60,322 40,000
4013 2008 4013 2009 4013 2011 4013 2012 4013 2013 4013 2014 4013 2016 4013 2017 4013 2501 4013 2502 4013 2503 4013 2504	SEWER JANITORIAL SUPPLY SEWER OPERATIONAL SEWER PROTECT CLOTHING SEWER UNIFORM EXPENSE SEWER GAS, OIL, LUBE SEWER TIRES, BATT, AC SEWER SAFETY EQUIPMENT SEWER CHEMICALS SEWER ADVERTISEMENT SEWER INSURANCE SEWER DUES/FEES SEWER REG/TUITION	1,392 659 2,400 67 11,471 3,164 802 6,380 1,527 26,282 42,172 361	1,000 1,000 2,500 1,850 10,500 3,000 350 7,200 1,000 45,300 45,000 250	2,000 500 3,000 2,000 14,000 3,000 500 10,000 1,500 60,322 40,000 1,000
4013 2008 4013 2009 4013 2011 4013 2012 4013 2013 4013 2014 4013 2016 4013 2017 4013 2501 4013 2502 4013 2503	SEWER JANITORIAL SUPPLY SEWER OPERATIONAL SEWER PROTECT CLOTHING SEWER UNIFORM EXPENSE SEWER GAS, OIL, LUBE SEWER TIRES, BATT, AC SEWER SAFETY EQUIPMENT SEWER CHEMICALS SEWER ADVERTISEMENT SEWER INSURANCE SEWER DUES/FEES	1,392 659 2,400 67 11,471 3,164 802 6,380 1,527 26,282 42,172	1,000 1,000 2,500 1,850 10,500 3,000 350 7,200 1,000 45,300 45,000	2,000 500 3,000 2,000 14,000 3,000 500 10,000 1,500 60,322 40,000 1,000 450
4013 2008 4013 2009 4013 2011 4013 2012 4013 2013 4013 2014 4013 2016 4013 2017 4013 2501 4013 2502 4013 2503 4013 2504 4013 2505	SEWER JANITORIAL SUPPLY SEWER OPERATIONAL SEWER PROTECT CLOTHING SEWER UNIFORM EXPENSE SEWER GAS, OIL, LUBE SEWER TIRES, BATT, AC SEWER SAFETY EQUIPMENT SEWER CHEMICALS SEWER ADVERTISEMENT SEWER INSURANCE SEWER DUES/FEES SEWER REG/TUITION SEWER TRANS & TRAVEL	1,392 659 2,400 67 11,471 3,164 802 6,380 1,527 26,282 42,172 361 389 164	1,000 1,000 2,500 1,850 10,500 3,000 350 7,200 1,000 45,300 45,000 250 450 200	2,000 500 3,000 2,000 14,000 3,000 500 10,000 1,500 60,322 40,000 1,000
4013 2008 4013 2009 4013 2011 4013 2012 4013 2013 4013 2014 4013 2016 4013 2017 4013 2501 4013 2502 4013 2503 4013 2504 4013 2505 4013 2506	SEWER JANITORIAL SUPPLY SEWER OPERATIONAL SEWER PROTECT CLOTHING SEWER UNIFORM EXPENSE SEWER GAS, OIL, LUBE SEWER TIRES, BATT, AC SEWER SAFETY EQUIPMENT SEWER CHEMICALS SEWER ADVERTISEMENT SEWER INSURANCE SEWER DUES/FEES SEWER REG/TUITION SEWER TRANS & TRAVEL SEWER MEETING EXP	1,392 659 2,400 67 11,471 3,164 802 6,380 1,527 26,282 42,172 361 389	1,000 1,000 2,500 1,850 10,500 3,000 350 7,200 1,000 45,300 45,000 250 450	2,000 500 3,000 2,000 14,000 3,000 500 10,000 1,500 60,322 40,000 1,000 450 200
4013 2008 4013 2009 4013 2011 4013 2012 4013 2013 4013 2014 4013 2016 4013 2017 4013 2501 4013 2502 4013 2503 4013 2504 4013 2505 4013 2506 4013 2523	SEWER JANITORIAL SUPPLY SEWER OPERATIONAL SEWER PROTECT CLOTHING SEWER UNIFORM EXPENSE SEWER GAS, OIL, LUBE SEWER TIRES, BATT, AC SEWER SAFETY EQUIPMENT SEWER CHEMICALS SEWER ADVERTISEMENT SEWER INSURANCE SEWER DUES/FEES SEWER REG/TUITION SEWER TRANS & TRAVEL SEWER MEETING EXP SEWER TELEPHONE	1,392 659 2,400 67 11,471 3,164 802 6,380 1,527 26,282 42,172 361 389 164 2,917	1,000 1,000 2,500 1,850 10,500 3,000 350 7,200 1,000 45,300 45,000 250 450 200 2,500	2,000 500 3,000 2,000 14,000 3,000 500 10,000 1,500 60,322 40,000 1,000 450 200 2,600
4013 2008 4013 2009 4013 2011 4013 2012 4013 2013 4013 2014 4013 2016 4013 2017 4013 2501 4013 2502 4013 2503 4013 2504 4013 2505 4013 2506 4013 2523 4013 2526	SEWER JANITORIAL SUPPLY SEWER OPERATIONAL SEWER PROTECT CLOTHING SEWER UNIFORM EXPENSE SEWER GAS, OIL, LUBE SEWER TIRES, BATT, AC SEWER SAFETY EQUIPMENT SEWER CHEMICALS SEWER ADVERTISEMENT SEWER INSURANCE SEWER DUES/FEES SEWER REG/TUITION SEWER TRANS & TRAVEL SEWER MEETING EXP SEWER ELECTRICITY/GAS	1,392 659 2,400 67 11,471 3,164 802 6,380 1,527 26,282 42,172 361 389 164 2,917 101,999	1,000 1,000 2,500 1,850 10,500 3,000 350 7,200 1,000 45,300 45,000 250 450 200 2,500 50,000 300 750	2,000 500 3,000 2,000 14,000 3,000 500 10,000 1,500 60,322 40,000 1,000 450 200 2,600 50,000 300 1,000
4013 2008 4013 2009 4013 2011 4013 2012 4013 2013 4013 2014 4013 2016 4013 2017 4013 2501 4013 2502 4013 2503 4013 2504 4013 2505 4013 2506 4013 2523 4013 2526 4013 2533 4013 2536 4013 2536 4013 2539	SEWER JANITORIAL SUPPLY SEWER OPERATIONAL SEWER PROTECT CLOTHING SEWER UNIFORM EXPENSE SEWER GAS, OIL, LUBE SEWER TIRES, BATT, AC SEWER SAFETY EQUIPMENT SEWER CHEMICALS SEWER ADVERTISEMENT SEWER INSURANCE SEWER DUES/FEES SEWER REG/TUITION SEWER TRANS & TRAVEL SEWER MEETING EXP SEWER TELEPHONE SEWER ELECTRICITY/GAS SEWER PROPERTY TAXES SEWER ENVIR. MANDATES SEWER INTERNET ACCESS	1,392 659 2,400 67 11,471 3,164 802 6,380 1,527 26,282 42,172 361 389 164 2,917 101,999 277 1,008 1,292	1,000 1,000 2,500 1,850 10,500 3,000 350 7,200 1,000 45,300 45,000 250 450 200 2,500 50,000 300 750 800	2,000 500 3,000 2,000 14,000 3,000 500 10,000 1,500 60,322 40,000 1,000 450 200 2,600 50,000 300 1,000 750
4013 2008 4013 2009 4013 2011 4013 2012 4013 2013 4013 2014 4013 2016 4013 2017 4013 2501 4013 2502 4013 2502 4013 2503 4013 2505 4013 2506 4013 2523 4013 2526 4013 2533 4013 2536 4013 2536 4013 2539 4013 3001	SEWER JANITORIAL SUPPLY SEWER OPERATIONAL SEWER PROTECT CLOTHING SEWER UNIFORM EXPENSE SEWER GAS, OIL, LUBE SEWER TIRES, BATT, AC SEWER SAFETY EQUIPMENT SEWER CHEMICALS SEWER ADVERTISEMENT SEWER INSURANCE SEWER DUES/FEES SEWER REG/TUITION SEWER TRANS & TRAVEL SEWER MEETING EXP SEWER TELEPHONE SEWER ELECTRICITY/GAS SEWER PROPERTY TAXES SEWER ENVIR. MANDATES SEWER INTERNET ACCESS SEWER SMALL TOOLS	1,392 659 2,400 67 11,471 3,164 802 6,380 1,527 26,282 42,172 361 389 164 2,917 101,999 277 1,008 1,292 1,218	1,000 1,000 2,500 1,850 10,500 3,000 350 7,200 1,000 45,300 45,000 250 450 200 2,500 50,000 300 750 800 1,000	2,000 500 3,000 2,000 14,000 3,000 500 10,000 1,500 60,322 40,000 1,000 450 200 2,600 50,000 300 1,000 750 1,000
4013 2008 4013 2009 4013 2011 4013 2012 4013 2013 4013 2014 4013 2016 4013 2017 4013 2501 4013 2502 4013 2502 4013 2503 4013 2506 4013 2523 4013 2526 4013 2526 4013 2533 4013 2536 4013 2536 4013 2539 4013 3001 4013 3002	SEWER JANITORIAL SUPPLY SEWER OPERATIONAL SEWER PROTECT CLOTHING SEWER UNIFORM EXPENSE SEWER GAS, OIL, LUBE SEWER TIRES, BATT, AC SEWER SAFETY EQUIPMENT SEWER CHEMICALS SEWER ADVERTISEMENT SEWER INSURANCE SEWER DUES/FEES SEWER REG/TUITION SEWER TRANS & TRAVEL SEWER MEETING EXP SEWER BLECTRICITY/GAS SEWER PROPERTY TAXES SEWER ENVIR. MANDATES SEWER SMALL TOOLS SEWER RNT/LEASE EQUIPMENT	1,392 659 2,400 67 11,471 3,164 802 6,380 1,527 26,282 42,172 361 389 164 2,917 101,999 277 1,008 1,292 1,218 1,838	1,000 1,000 2,500 1,850 10,500 3,000 350 7,200 1,000 45,300 45,000 250 450 200 2,500 50,000 300 750 800 1,000 2,000	2,000 500 3,000 2,000 14,000 3,000 500 10,000 1,500 60,322 40,000 1,000 450 200 2,600 50,000 300 1,000 750 1,000 2,000
4013 2008 4013 2009 4013 2011 4013 2012 4013 2013 4013 2014 4013 2016 4013 2017 4013 2501 4013 2502 4013 2502 4013 2503 4013 2506 4013 2506 4013 2523 4013 2526 4013 2536 4013 2536 4013 2536 4013 2536 4013 2539 4013 3001 4013 3002 4013 3011	SEWER JANITORIAL SUPPLY SEWER OPERATIONAL SEWER PROTECT CLOTHING SEWER UNIFORM EXPENSE SEWER GAS, OIL, LUBE SEWER TIRES, BATT, AC SEWER SAFETY EQUIPMENT SEWER CHEMICALS SEWER ADVERTISEMENT SEWER INSURANCE SEWER DUES/FEES SEWER REG/TUITION SEWER TRANS & TRAVEL SEWER MEETING EXP SEWER BELECTRICITY/GAS SEWER PROPERTY TAXES SEWER ENVIR. MANDATES SEWER INTERNET ACCESS SEWER SMALL TOOLS SEWER R&M VEHICLE	1,392 659 2,400 67 11,471 3,164 802 6,380 1,527 26,282 42,172 361 389 164 2,917 101,999 277 1,008 1,292 1,218 1,838 4,042	1,000 1,000 2,500 1,850 10,500 3,000 350 7,200 1,000 45,300 45,000 250 450 200 2,500 50,000 300 750 800 1,000 2,500 2,500	2,000 500 3,000 2,000 14,000 3,000 500 10,000 1,500 60,322 40,000 450 200 2,600 50,000 300 1,000 750 1,000 2,000 2,500
4013 2008 4013 2009 4013 2011 4013 2012 4013 2013 4013 2014 4013 2016 4013 2017 4013 2501 4013 2502 4013 2502 4013 2503 4013 2504 4013 2506 4013 2526 4013 2526 4013 2536 4013 2536 4013 2536 4013 2536 4013 2536 4013 2539 4013 3001 4013 3002 4013 3011 4013 3012	SEWER JANITORIAL SUPPLY SEWER OPERATIONAL SEWER PROTECT CLOTHING SEWER UNIFORM EXPENSE SEWER GAS, OIL, LUBE SEWER TIRES, BATT, AC SEWER SAFETY EQUIPMENT SEWER CHEMICALS SEWER ADVERTISEMENT SEWER INSURANCE SEWER DUES/FEES SEWER REG/TUITION SEWER TRANS & TRAVEL SEWER MEETING EXP SEWER BLECTRICITY/GAS SEWER ELCTRICITY/GAS SEWER PROPERTY TAXES SEWER ENVIR. MANDATES SEWER INTERNET ACCESS SEWER SMALL TOOLS SEWER R&M VEHICLE SEWER REPAIR EQUIPMENT	1,392 659 2,400 67 11,471 3,164 802 6,380 1,527 26,282 42,172 361 389 164 2,917 101,999 277 1,008 1,292 1,218 1,838 4,042 40,682	1,000 1,000 2,500 1,850 10,500 3,000 350 7,200 1,000 45,300 45,000 250 450 200 2,500 50,000 300 750 800 1,000 2,500 3,000 2,500 3,000 3,000 3,000 3,000 3,000 3,000 3,000 3,000 3,000 3,000	2,000 500 3,000 2,000 14,000 3,000 500 10,000 1,500 60,322 40,000 450 200 2,600 50,000 300 1,000 750 1,000 2,000 2,500 40,000
4013 2008 4013 2009 4013 2011 4013 2012 4013 2013 4013 2014 4013 2016 4013 2501 4013 2501 4013 2502 4013 2502 4013 2503 4013 2506 4013 2506 4013 2523 4013 2526 4013 2536 4013 2536 4013 2536 4013 2536 4013 2536 4013 2536 4013 2536 4013 2536 4013 2539 4013 3001 4013 3002 4013 3011 4013 3012 4013 3013	SEWER JANITORIAL SUPPLY SEWER OPERATIONAL SEWER PROTECT CLOTHING SEWER UNIFORM EXPENSE SEWER GAS, OIL, LUBE SEWER TIRES, BATT, AC SEWER SAFETY EQUIPMENT SEWER CHEMICALS SEWER ADVERTISEMENT SEWER INSURANCE SEWER INSURANCE SEWER DUES/FEES SEWER REG/TUITION SEWER TRANS & TRAVEL SEWER MEETING EXP SEWER MEETING EXP SEWER ELECTRICITY/GAS SEWER ELECTRICITY/GAS SEWER PROPERTY TAXES SEWER ENVIR. MANDATES SEWER INTERNET ACCESS SEWER SMALL TOOLS SEWER R&M VEHICLE SEWER REPAIR EQUIPMENT SEWER REPAIR FACILTS	1,392 659 2,400 67 11,471 3,164 802 6,380 1,527 26,282 42,172 361 389 164 2,917 101,999 277 1,008 1,292 1,218 1,838 4,042 40,682 6,849	1,000 1,000 2,500 1,850 10,500 3,000 350 7,200 1,000 45,300 45,000 250 450 200 2,500 50,000 300 750 800 1,000 2,500 32,000 10,000	2,000 500 3,000 2,000 14,000 3,000 500 10,000 1,500 60,322 40,000 450 200 2,600 50,000 300 1,000 750 1,000 2,000 2,500 40,000 6,000
4013 2008 4013 2009 4013 2011 4013 2012 4013 2013 4013 2014 4013 2016 4013 2017 4013 2501 4013 2502 4013 2502 4013 2503 4013 2504 4013 2505 4013 2506 4013 2523 4013 2526 4013 2536 4013 2536 4013 2536 4013 2536 4013 2539 4013 3001 4013 3002 4013 3011 4013 3013 4013 3015	SEWER JANITORIAL SUPPLY SEWER OPERATIONAL SEWER PROTECT CLOTHING SEWER UNIFORM EXPENSE SEWER GAS, OIL, LUBE SEWER TIRES, BATT, AC SEWER SAFETY EQUIPMENT SEWER CHEMICALS SEWER ADVERTISEMENT SEWER INSURANCE SEWER INSURANCE SEWER DUES/FEES SEWER REG/TUITION SEWER TRANS & TRAVEL SEWER MEETING EXP SEWER MEETING EXP SEWER ELECTRICITY/GAS SEWER PROPERTY TAXES SEWER ENVIR. MANDATES SEWER INTERNET ACCESS SEWER SMALL TOOLS SEWER REPAIR EQUIPMENT SEWER REPAIR EQUIPMENT SEWER REPAIR FACILTS SEWER TOMATEK SYS/RPR	1,392 659 2,400 67 11,471 3,164 802 6,380 1,527 26,282 42,172 361 389 164 2,917 101,999 277 1,008 1,292 1,218 1,838 4,042 40,682 6,849 49,884	1,000 1,000 2,500 1,850 10,500 3,000 350 7,200 1,000 45,300 45,000 250 450 200 2,500 50,000 300 750 800 1,000 2,500 32,000 10,000 80,000	2,000 500 3,000 2,000 14,000 3,000 500 10,000 1,500 60,322 40,000 450 200 2,600 50,000 300 1,000 750 1,000 2,000 2,500 40,000 6,000 70,000
4013 2008 4013 2009 4013 2011 4013 2012 4013 2013 4013 2014 4013 2016 4013 2501 4013 2501 4013 2502 4013 2502 4013 2503 4013 2504 4013 2505 4013 2506 4013 2523 4013 2523 4013 2523 4013 2536 4013 2536 4013 2536 4013 2539 4013 3001 4013 3001 4013 3011 4013 3015 4013 3015 4013 3015 4013 3015	SEWER JANITORIAL SUPPLY SEWER OPERATIONAL SEWER PROTECT CLOTHING SEWER UNIFORM EXPENSE SEWER GAS, OIL, LUBE SEWER TIRES, BATT, AC SEWER SAFETY EQUIPMENT SEWER CHEMICALS SEWER ADVERTISEMENT SEWER INSURANCE SEWER INSURANCE SEWER DUES/FEES SEWER REG/TUITION SEWER TRANS & TRAVEL SEWER MEETING EXP SEWER MEETING EXP SEWER ELECTRICITY/GAS SEWER PROPERTY TAXES SEWER ENVIR. MANDATES SEWER INTERNET ACCESS SEWER SMALL TOOLS SEWER REPAIR EQUIPMENT SEWER REPAIR EQUIPMENT SEWER REPAIR FACILTS SEWER SEWER LINE RPR	1,392 659 2,400 67 11,471 3,164 802 6,380 1,527 26,282 42,172 361 389 164 2,917 101,999 277 1,008 1,292 1,218 1,838 4,042 40,682 6,849 49,884 1,250	1,000 1,000 2,500 1,850 10,500 3,000 350 7,200 1,000 45,300 45,000 250 450 200 2,500 50,000 300 750 800 1,000 2,500 32,000 10,000 80,000 1,500	2,000 500 3,000 2,000 14,000 3,000 500 10,000 1,500 60,322 40,000 1,000 2,600 50,000 300 1,000 750 1,000 2,000 2,500 40,000 6,000 70,000 2,000
4013 2008 4013 2009 4013 2011 4013 2012 4013 2013 4013 2014 4013 2016 4013 2501 4013 2501 4013 2502 4013 2502 4013 2503 4013 2504 4013 2505 4013 2506 4013 2523 4013 2523 4013 2523 4013 2536 4013 2536 4013 2539 4013 3001 4013 3002 4013 3011 4013 3012 4013 3015 4013 3015 4013 3027 4013 3017	SEWER JANITORIAL SUPPLY SEWER OPERATIONAL SEWER PROTECT CLOTHING SEWER UNIFORM EXPENSE SEWER GAS, OIL, LUBE SEWER TIRES, BATT, AC SEWER SAFETY EQUIPMENT SEWER CHEMICALS SEWER ADVERTISEMENT SEWER ADVERTISEMENT SEWER INSURANCE SEWER DUES/FEES SEWER REG/TUITION SEWER TRANS & TRAVEL SEWER MEETING EXP SEWER MEETING EXP SEWER ELECTRICITY/GAS SEWER PROPERTY TAXES SEWER ENVIR. MANDATES SEWER INTERNET ACCESS SEWER SMALL TOOLS SEWER REPAIR EQUIPMENT SEWER REPAIR EQUIPMENT SEWER REPAIR FACILTS SEWER SEWER LINE RPR SEWER SEWER LINE RPR SEWER AUDIT FEES	1,392 659 2,400 67 11,471 3,164 802 6,380 1,527 26,282 42,172 361 389 164 2,917 101,999 277 1,008 1,292 1,218 1,838 4,042 40,682 6,849 49,884 1,250 14,956	1,000 1,000 2,500 1,850 10,500 3,000 350 7,200 1,000 45,300 45,000 250 450 200 2,500 50,000 300 750 800 1,000 2,000 2,500 32,000 10,000 80,000 1,500 13,120	2,000 500 3,000 2,000 14,000 3,000 500 10,000 1,500 60,322 40,000 1,000 450 200 2,600 50,000 300 1,000 750 1,000 2,000 2,500 40,000 6,000 70,000 2,000 13,365
4013 2008 4013 2009 4013 2011 4013 2012 4013 2013 4013 2014 4013 2016 4013 2501 4013 2501 4013 2502 4013 2502 4013 2503 4013 2504 4013 2505 4013 2506 4013 2523 4013 2523 4013 2523 4013 2536 4013 2536 4013 2536 4013 2539 4013 3001 4013 3001 4013 3011 4013 3015 4013 3015 4013 3015 4013 3015	SEWER JANITORIAL SUPPLY SEWER OPERATIONAL SEWER PROTECT CLOTHING SEWER UNIFORM EXPENSE SEWER GAS, OIL, LUBE SEWER TIRES, BATT, AC SEWER SAFETY EQUIPMENT SEWER CHEMICALS SEWER ADVERTISEMENT SEWER INSURANCE SEWER INSURANCE SEWER DUES/FEES SEWER REG/TUITION SEWER TRANS & TRAVEL SEWER MEETING EXP SEWER MEETING EXP SEWER ELECTRICITY/GAS SEWER PROPERTY TAXES SEWER ENVIR. MANDATES SEWER INTERNET ACCESS SEWER SMALL TOOLS SEWER REPAIR EQUIPMENT SEWER REPAIR EQUIPMENT SEWER REPAIR FACILTS SEWER SEWER LINE RPR	1,392 659 2,400 67 11,471 3,164 802 6,380 1,527 26,282 42,172 361 389 164 2,917 101,999 277 1,008 1,292 1,218 1,838 4,042 40,682 6,849 49,884 1,250 14,956 12,513	1,000 1,000 2,500 1,850 10,500 3,000 350 7,200 1,000 45,300 45,000 250 450 200 2,500 50,000 300 750 800 1,000 2,000 2,500 32,000 10,000 80,000 1,500 13,120 20,000	2,000 500 3,000 2,000 14,000 3,000 500 10,000 1,500 60,322 40,000 1,000 450 200 2,600 50,000 300 1,000 750 1,000 2,000 2,500 40,000 6,000 70,000 2,000 13,365 20,000
4013 2008 4013 2009 4013 2011 4013 2012 4013 2013 4013 2014 4013 2016 4013 2017 4013 2501 4013 2502 4013 2502 4013 2503 4013 2504 4013 2506 4013 2523 4013 2526 4013 2523 4013 2526 4013 2536 4013 2536 4013 2536 4013 2539 4013 3001 4013 3002 4013 3011 4013 3012 4013 3015 4013 3015 4013 3027 4013 3501 4013 3501	SEWER JANITORIAL SUPPLY SEWER OPERATIONAL SEWER PROTECT CLOTHING SEWER UNIFORM EXPENSE SEWER GAS, OIL, LUBE SEWER TIRES, BATT, AC SEWER SAFETY EQUIPMENT SEWER CHEMICALS SEWER ADVERTISEMENT SEWER INSURANCE SEWER INSURANCE SEWER DUES/FEES SEWER REG/TUITION SEWER TRANS & TRAVEL SEWER MEETING EXP SEWER MEETING EXP SEWER ELECTRICITY/GAS SEWER PROPERTY TAXES SEWER ENVIR. MANDATES SEWER INTERNET ACCESS SEWER SMALL TOOLS SEWER REPAIR EQUIPMENT SEWER REPAIR EQUIPMENT SEWER REPAIR FACILTS SEWER SEWER LINE RPR SEWER AUDIT FEES SEWER ATTORNEY FEE'S	1,392 659 2,400 67 11,471 3,164 802 6,380 1,527 26,282 42,172 361 389 164 2,917 101,999 277 1,008 1,292 1,218 1,838 4,042 40,682 6,849 49,884 1,250 14,956	1,000 1,000 2,500 1,850 10,500 3,000 350 7,200 1,000 45,300 45,000 250 450 200 2,500 50,000 300 750 800 1,000 2,000 2,500 32,000 10,000 80,000 1,500 13,120	2,000 500 3,000 2,000 14,000 3,000 500 10,000 1,500 60,322 40,000 1,000 450 200 2,600 50,000 300 1,000 750 1,000 2,000 2,500 40,000 6,000 70,000 2,000 13,365

Sewer\_040 40

Expense	Description	3YR AVERAGE	<b>Budget FY 2021-2022</b>	Proposed FY 2022-2023
4013 3511	SEWER LAB ANALYSIS	19,038	25,000	25,000
4013 3513	SEWER OTHER SERVICES	22,319	18,000	15,000
4013 3515	SEWER COMP SERVICE AGREEMENT	4,753	14,251	9,600
4013 3518	SEWER PEST CONTROL	799	800	700
4013 3521	SEWER TRUSTEE FEE	1,902	2,000	2,000
4013 4104	SEWER CONSTRUCTION			
4013 5002	SEWER EQUIPMENT		180,000	<u>=</u>
4013 5035	SEWER VEHICLE/EQUIP		14,000	29,000
	Total Expense	404,130	608,521	460,288
	·		191,115	(148,233)
			35.73%	-24.36%
4013 6042	SEWER 16A SEWER INTER	107,104	103,088	100,839
4013 6043	SEWER 16A SEWER PRINC	*	75,000	75,000
4013 6044	SEWER SOLAR INTEREST	53,787	50,007	49,316
4013 6045	SEWER SOLAR PRINCIPLE		67,412	67,412
		160,892	295,506	292,566
		•	2.67	3.21
	Total Salaries and Expense	927,295	1,504,142	1,406,115
	-	*	408,429	(98,027)
			37.28%	-6.52%
	Total Net	693,391	179,358	272,385
			(370,429)	93,027
			-67.38%	51.87%

<b>FUND #: 041</b>	SEWER CAPITAL ENTERPRISE			
Revenue	Description	3YR AVERAGE	<b>Budget FY 2021-2022</b>	Proposed FY 2022-2023
3301	INTEREST INCOME	(#7)		*
3548	CONNECTION FEES	1,000	3,000	<u> </u>
	Total Revenue	1,000	3,000	-
			2,000	(3,000)
			0.00%	0.00%
<u>Expense</u>	Description	3YR AVERAGE	Budget FY 2021-2022	Proposed FY 2022-2023
4013 5329	SEWER LINE REPAIR	195,822	200,000	
	Total Expense	195,822	200,000	9
	•		200,000	(200,000)
			0.00%	0.00%
	Total Salaries and Expense	195,822	200,000	<del></del>
			200,000	(200,000)
			0.00%	-100.00%
	Total Net	(194,822)	(197,000)	-
			(198,000)	197,000
			-19800.00%	-100.00%

FUND #: 043 Revenue	LIGHT& LANDSCAPE DISTRICT Description	3YR AVERAGE	Budget FY 2021-2022	Proposed FY 2022-2023
3010	INTEREST RECEIVED ON P. TAXES	SIKAVERAGE	Budget F 1 2021-2022	Troposed FT 2022-2025
3301	INTEREST INCOME	400	300	300
3803	ASSESSMENTS RECEIVED	36,980	40,000	63,000
	Total Revenue	37,380	40,300	63,300
	A USAG ALL FUTTING	57,500	-	23,000
			0.00%	57.07%
Expense	Description	3YR AVERAGE	Budget FY 2021-2022	Proposed FY 2022-2023
4014 1000	LANDSCAPE DIST SALARIES	19,571	17,343	22,649
4014 1005	LANDSCAPE DIST OVERTIME	34	2	
4014 1010	LANDSCAPE DIST FICA	970	1,327	1,728
4014 1013	LANDSCAPE DIST PERS	1,619	2,139	2,756
4014 1015	LANDSCAPE DIST WKRS COMP	1,493	1,371	1,892
4014 1022	LANDSCAPE DIST UNFUNDED LIABILITY	1,642	1,900	2,993
4014 1025	LANDSCAPE DIST MEDICAL INSURANCE	2,130	3,181	5,248
4014 1026	LANDSCAPE DIST DENTAL INSURANCE	241	345	432
4014 1027	LANDSCAPE DIST VISION INSURANCE	32	70	67
	Total Salaries	27,731	27,676	37,765
			-	10,089
			0%	36%
<b>Expense</b>	Description	3YR AVERAGE	Budget FY 2021-2022	Proposed FY 2022-2023
Expense 4014 2012	<u>Description</u> LANDSCAPE DIST UNIFORM EXPENSE	3YR AVERAGE	Budget FY 2021-2022	Proposed FY 2022-2023 150
		<u>3YR AVERAGE</u> - 459	150 500	
4014 2012	LANDSCAPE DIST UNIFORM EXPENSE	459 1,325	150 500 1,000	150 500 1,000
4014 2012 4014 2013	LANDSCAPE DIST UNIFORM EXPENSE LANDSCAPE DIST GAS, OIL, LUBE	459	150 500	150 500
4014 2012 4014 2013 4014 2017	LANDSCAPE DIST UNIFORM EXPENSE LANDSCAPE DIST GAS, OIL, LUBE LANDSCAPE DIST CHEMICALS	459 1,325	150 500 1,000	150 500 1,000
4014 2012 4014 2013 4014 2017 4014 2502	LANDSCAPE DIST UNIFORM EXPENSE LANDSCAPE DIST GAS, OIL, LUBE LANDSCAPE DIST CHEMICALS LANDSCAPE DIST INSURANCE LANDSCAPE DIST TELEPHONE LANDSCAPE DIST ELECTRICITY/GAS	459 1,325 1,270	150 500 1,000 2,230	150 500 1,000 1,474
4014 2012 4014 2013 4014 2017 4014 2502 4014 2523	LANDSCAPE DIST UNIFORM EXPENSE LANDSCAPE DIST GAS, OIL, LUBE LANDSCAPE DIST CHEMICALS LANDSCAPE DIST INSURANCE LANDSCAPE DIST TELEPHONE LANDSCAPE DIST ELECTRICITY/GAS LANDSCAPE DIST REPAIR EQUIPMENT	459 1,325 1,270 221	150 500 1,000 2,230 230	150 500 1,000 1,474 230
4014 2012 4014 2013 4014 2017 4014 2502 4014 2523 4014 2526	LANDSCAPE DIST UNIFORM EXPENSE LANDSCAPE DIST GAS, OIL, LUBE LANDSCAPE DIST CHEMICALS LANDSCAPE DIST INSURANCE LANDSCAPE DIST TELEPHONE LANDSCAPE DIST ELECTRICITY/GAS	459 1,325 1,270 221 1,816	150 500 1,000 2,230 230 2,000	150 500 1,000 1,474 230 5,000
4014 2012 4014 2013 4014 2017 4014 2502 4014 2523 4014 2526 4014 3012	LANDSCAPE DIST UNIFORM EXPENSE LANDSCAPE DIST GAS, OIL, LUBE LANDSCAPE DIST CHEMICALS LANDSCAPE DIST INSURANCE LANDSCAPE DIST TELEPHONE LANDSCAPE DIST ELECTRICITY/GAS LANDSCAPE DIST REPAIR EQUIPMENT	459 1,325 1,270 221 1,816 1,606	150 500 1,000 2,230 230 2,000 1,500	150 500 1,000 1,474 230 5,000 1,500
4014 2012 4014 2013 4014 2017 4014 2502 4014 2523 4014 2526 4014 3012 4014 3013	LANDSCAPE DIST UNIFORM EXPENSE LANDSCAPE DIST GAS, OIL, LUBE LANDSCAPE DIST CHEMICALS LANDSCAPE DIST INSURANCE LANDSCAPE DIST TELEPHONE LANDSCAPE DIST ELECTRICITY/GAS LANDSCAPE DIST REPAIR EQUIPMENT LANDSCAPE DIST REPAIR FACILTS	459 1,325 1,270 221 1,816 1,606 4,776	150 500 1,000 2,230 230 2,000 1,500 2,000	150 500 1,000 1,474 230 5,000 1,500 2,000
4014 2012 4014 2013 4014 2017 4014 2502 4014 2523 4014 2526 4014 3012 4014 3013 4014 3506	LANDSCAPE DIST UNIFORM EXPENSE LANDSCAPE DIST GAS, OIL, LUBE LANDSCAPE DIST CHEMICALS LANDSCAPE DIST INSURANCE LANDSCAPE DIST TELEPHONE LANDSCAPE DIST ELECTRICITY/GAS LANDSCAPE DIST REPAIR EQUIPMENT LANDSCAPE DIST REPAIR FACILTS LANDSCAPE DIST ENGINEERING	459 1,325 1,270 221 1,816 1,606 4,776 3,281	150 500 1,000 2,230 230 2,000 1,500 2,000 2,500	150 500 1,000 1,474 230 5,000 1,500 2,000 2,500 1,000
4014 2012 4014 2013 4014 2017 4014 2502 4014 2523 4014 2526 4014 3012 4014 3013 4014 3506	LANDSCAPE DIST UNIFORM EXPENSE LANDSCAPE DIST GAS, OIL, LUBE LANDSCAPE DIST CHEMICALS LANDSCAPE DIST INSURANCE LANDSCAPE DIST TELEPHONE LANDSCAPE DIST ELECTRICITY/GAS LANDSCAPE DIST REPAIR EQUIPMENT LANDSCAPE DIST REPAIR FACILTS LANDSCAPE DIST ENGINEERING LANDSCAPE VEHICLE/EQUIP	459 1,325 1,270 221 1,816 1,606 4,776 3,281	150 500 1,000 2,230 230 2,000 1,500 2,000 2,500	150 500 1,000 1,474 230 5,000 1,500 2,000 2,500 1,000 15,354 3,244
4014 2012 4014 2013 4014 2017 4014 2502 4014 2523 4014 2526 4014 3012 4014 3013 4014 3506	LANDSCAPE DIST UNIFORM EXPENSE LANDSCAPE DIST GAS, OIL, LUBE LANDSCAPE DIST CHEMICALS LANDSCAPE DIST INSURANCE LANDSCAPE DIST TELEPHONE LANDSCAPE DIST ELECTRICITY/GAS LANDSCAPE DIST REPAIR EQUIPMENT LANDSCAPE DIST REPAIR FACILTS LANDSCAPE DIST ENGINEERING LANDSCAPE VEHICLE/EQUIP	459 1,325 1,270 221 1,816 1,606 4,776 3,281	150 500 1,000 2,230 230 2,000 1,500 2,000 2,500	150 500 1,000 1,474 230 5,000 1,500 2,000 2,500 1,000
4014 2012 4014 2013 4014 2017 4014 2502 4014 2523 4014 2526 4014 3012 4014 3013 4014 3506	LANDSCAPE DIST UNIFORM EXPENSE LANDSCAPE DIST GAS, OIL, LUBE LANDSCAPE DIST CHEMICALS LANDSCAPE DIST INSURANCE LANDSCAPE DIST TELEPHONE LANDSCAPE DIST ELECTRICITY/GAS LANDSCAPE DIST REPAIR EQUIPMENT LANDSCAPE DIST REPAIR FACILTS LANDSCAPE DIST ENGINEERING LANDSCAPE VEHICLE/EQUIP	459 1,325 1,270 221 1,816 1,606 4,776 3,281	150 500 1,000 2,230 230 2,000 1,500 2,000 2,500	150 500 1,000 1,474 230 5,000 1,500 2,000 2,500 1,000 15,354 3,244 26.79%
4014 2012 4014 2013 4014 2017 4014 2502 4014 2523 4014 2526 4014 3012 4014 3013 4014 3506	LANDSCAPE DIST UNIFORM EXPENSE LANDSCAPE DIST GAS, OIL, LUBE LANDSCAPE DIST CHEMICALS LANDSCAPE DIST INSURANCE LANDSCAPE DIST TELEPHONE LANDSCAPE DIST ELECTRICITY/GAS LANDSCAPE DIST REPAIR EQUIPMENT LANDSCAPE DIST REPAIR FACILTS LANDSCAPE DIST ENGINEERING LANDSCAPE VEHICLE/EQUIP  Total Expense	459 1,325 1,270 221 1,816 1,606 4,776 3,281	150 500 1,000 2,230 230 2,000 1,500 2,000 2,500 	150 500 1,000 1,474 230 5,000 1,500 2,000 2,500 1,000 15,354 3,244 26.79%
4014 2012 4014 2013 4014 2017 4014 2502 4014 2523 4014 2526 4014 3012 4014 3013 4014 3506	LANDSCAPE DIST UNIFORM EXPENSE LANDSCAPE DIST GAS, OIL, LUBE LANDSCAPE DIST CHEMICALS LANDSCAPE DIST INSURANCE LANDSCAPE DIST TELEPHONE LANDSCAPE DIST ELECTRICITY/GAS LANDSCAPE DIST REPAIR EQUIPMENT LANDSCAPE DIST REPAIR FACILTS LANDSCAPE DIST ENGINEERING LANDSCAPE VEHICLE/EQUIP  Total Expense	459 1,325 1,270 221 1,816 1,606 4,776 3,281	150 500 1,000 2,230 230 2,000 1,500 2,000 2,500 	150 500 1,000 1,474 230 5,000 1,500 2,000 2,500 1,000 15,354 3,244 26.79%
4014 2012 4014 2013 4014 2017 4014 2502 4014 2523 4014 2526 4014 3012 4014 3013 4014 3506	LANDSCAPE DIST UNIFORM EXPENSE LANDSCAPE DIST GAS, OIL, LUBE LANDSCAPE DIST CHEMICALS LANDSCAPE DIST INSURANCE LANDSCAPE DIST TELEPHONE LANDSCAPE DIST ELECTRICITY/GAS LANDSCAPE DIST REPAIR EQUIPMENT LANDSCAPE DIST REPAIR FACILTS LANDSCAPE DIST ENGINEERING LANDSCAPE VEHICLE/EQUIP  Total Expense	459 1,325 1,270 221 1,816 1,606 4,776 3,281	150 500 1,000 2,230 230 2,000 1,500 2,000 2,500 	150 500 1,000 1,474 230 5,000 1,500 2,000 2,500 1,000 15,354 3,244 26.79% 53,119 13,333
4014 2012 4014 2013 4014 2017 4014 2502 4014 2523 4014 2526 4014 3012 4014 3013 4014 3506	LANDSCAPE DIST UNIFORM EXPENSE LANDSCAPE DIST GAS, OIL, LUBE LANDSCAPE DIST CHEMICALS LANDSCAPE DIST INSURANCE LANDSCAPE DIST TELEPHONE LANDSCAPE DIST ELECTRICITY/GAS LANDSCAPE DIST REPAIR EQUIPMENT LANDSCAPE DIST REPAIR FACILTS LANDSCAPE DIST ENGINEERING LANDSCAPE VEHICLE/EQUIP  Total Expense	459 1,325 1,270 221 1,816 1,606 4,776 3,281	150 500 1,000 2,230 230 2,000 1,500 2,000 2,500 	150 500 1,000 1,474 230 5,000 1,500 2,000 2,500 1,000 15,354 3,244 26.79% 53,119 13,333 33.51%

Landscape\_043 43

FUND #: 080	SOLID WASTE			
Revenue	Description	3YR AVERAGE	Budget FY 2021-2022	Proposed FY 2022-2023
3301	INTEREST INCOME	3,641	3,500	3,500
3555	SOLID WASTE SERVICE REVENUE	404,175	407,000	470,156
3575	STREET SWEEPING FEE	33,562	27,810	32,000
	Total Revenue	441,378	438,310	505,656
			7,000	67,346
			1.62%	15.36%
Expense	Description	3YR AVERAGE	<b>Budget FY 2021-2022</b>	Proposed FY 2022-2023
4100 1000	ADMINISTRATION SALARIES	28,392	34,111	35,809
4100 1002	ADMINISTRATION SALARIES	742	2,359	2,467
4100 1005	ADMINISTRATION OVERTIME	122	₹.	9
4100 1010	ADMINISTRATION FICA	2,295	2,790	2,905
4100 1013	ADMINISTRATION PERS	4,848	4,811	5,934
4100 1015	ADMINISTRATION WKRS COMP	2,581	2,883	3,180
4100 1022	ADMINISTRATION UNFUNDED LIABILITY	3,867	3,995	5,689
4100 1025	ADMINISTRATION MEDICAL INSURANCE	5,683	8,331	8,445
4100 1026	ADMINISTRATION DENTAL INSURANCE	604	758	758
4100 1027	ADMINISTRATION VISION INSURANCE	99	129	129
4100 1028	ADMINISTRATION MEDICAL RETIREE	784	1,869	918
	Total Salaries	50,017	62,036	66,234
			3,547	4,198
			6%	7%
Expense	Description	3YR AVERAGE	Budget FY 2021-2022	Proposed FY 2022-2023
4100 2001	ADMINISTRATION OFFICE SUPPLIES	3,201	1,500	2,500
4100 2005	ADMINISTRATION POSTAGE & SHIPPING	4,753	3,500	4,800
4100 2008	ADMINISTRATION JANITORIAL SUPPLY	180	250	500
4100 2011	ADMINISTRATION PROTECT CLOTHNG			
4100 2012	ADMINISTRATION UNIFORM EXPENSE	-	25	25
4100 2502	ADMINISTRATION INSURANCE	2,008	4,685	3,548
4100 2503	ADMINISTRATION DUES/FEES	673	500	500
4100 2523	ADMINISTRATION TELEPHONE	181	100	100
4100 2526	ADMINISTRATION ELECTRICITY/GAS	1,642	500	3,000
4100 2539	ADMINISTRATION INTERNET ACCESS	227	250	250
4100 2560	ADMINISTRATION BAD DEBT			
4100 3001	ADMINISTRATION SMALL TOOLS			
4100 3002	ADMINISTRATION RNT/LEASE EQUIPMENT	1,647	1,800	1,800
4100 3011	ADMINISTRATION R&M VEHICLE			
4100 3012	ADMINISTRATION REPAIR EQUIP			
4100 3013	ADMINISTRATION REPAIR FACILTS	*	5,000	1,000
4100 3021	ADMINISTRATION ST SWEEPER REPR			
4100 3501	ADMINISTRATION AUDIT FEES	#	410	410
4100 3502	ADMINISTRATION ATTORNEY FEE'S			1,000
4100 3504	ADMINISTRATION C/W SERVICE FEE	3,254	3,250	3,250
4100 3513	ADMINISTRATION OTHER SERVICES	343,821	348,000	399,633
4100 3515	ADMINISTRATION COMP SERVICE AGREEMENT	3,544	6,413	400
4100 5035	ADMINISTRATION VEHICLE/EQUIP	<u></u>	<u> </u>	1,000
	Total Expense	365,131	376,183	423,715
	·		16,440	47,532
			4.57%	12.64%
	Total Salaries and Expense	415,148	438,219	489,949
	- u		19,987	51,730
			4.78%	11.80%
	Total Net	26,230	91	15,707
	2000.135		(12,987)	15,616
			, , ,	17159.91%
			-99.30%	

44

IM	IP/	CT	FEES

Revenue	Description	3YR AVERAGE	Budget FY 2021-22	Proposed FY 2022-2023
094 31054	ADMIN/PUBLIC SFTY FACIL, FEES	84,358	-	ş
095 31056	SEWER DEVELOPMENT IMPACT FEES	75,506	989	-
096 31051	STORM DRAIN IMPACT FEES	37,091		2
097 31052	TRAFFIC IMPACT FEES	44,912	(4)	
098 31053	PARKS & RECREATION IMPACT FEES	124,637		¥
099 31055	WATER DEVELOPMENT IMPACT FEES	65,365		
	Total Revenue	431,868	(T):	9
			(1,164,403)	
			-100.00%	# <b>DIV/0!</b>
Expense	Description	3YR AVERAGE	Budget FY 2021-22	Proposed FY 2022-2023
094 4100 2002	ADMIN/PUBLIC SAFETY COMPUTER SUPPLIES		Ü	20,000
094 4100 3013	ADMIN/PUBLIC SAFETY REPAIR FACILTS	91	22	20,000
094 4130 5035	ADMIN/PUBLIC SAFETY FACIL. FEES	i <del>=</del> 0		
094 4130 5104	ADMIN/PUBLIC SAFETY PUBLIC FACILITIES			120,000
095 4013 5003	SEWER EQUIP. PURCHASE	: <b>*</b> /		70,000
096 4100 5101	STORM DRAIN PROJECT PROJECT	35,716		80,000
097 4090 5102	TRAFFIC PROJECT - DEVELOPMENT FEES	35		257,000
098 4080 5103	RECREATION PROJECT	(4)	*	445,000
036 4012 3007	WATER OPER INSTALL WATR MT	20	121	55,000
036 4012 5003	WATER EQUIP. PURCHASE			70,000
036 4012 5004	WATER SOFTWARE		90	15,000
		35,716	: <b>=</b> )	1,152,000
	Total Salaries and Expense	35,716	_	1,152,000
	Total Dataries and Expense	33,710	(35,716)	1,152,000
	Total Net	396,152		(1,152,000)
			-227412.67	-37500

ImpactFees 45

FUND #: 094 <u>Revenue</u> 31054	ADMIN/PUBLIC SAFETY  Description ADMIN/PUBLIC SFTY FACIL. FEES	3YR AVERAGE 84,358	Budget FY 2021-22	Proposed FY 2022-2023
31034	-			
	Total Revenue	84,358		-
			(227,413)	₩.
			-100.00%	#DIV/0!
Expense	Description	3YR AVERAGE	Budget FY 2021-22	Proposed FY 2022-2023
4100 2002	ADMIN/PUBLIC SAFETY COMPUTER SUPPLIES	150	-	20,000
4100 3013	ADMIN/PUBLIC SAFETY REPAIR FACILTS	(#I)	*	20,000
4130 3013	ADMIN/PUBLIC SAFETY REPAIR FACILTS	•	<u> </u>	150,000
4140 5035	ADMIN/PUBLIC SAFETY FACIL. FEES	\$ <b>#</b> 8	*	
4130 5104	ADMIN/PUBLIC SAFETY PUBLIC FACILITIES		<u> </u>	120,000
	Total Expense	(=)	₩	310,000
			·	310,000
	Total Salaries and Expense			310,000

Total Net

84,358

(227,413)

310,000

(310,000)

(310,000)

AdminPoliceFire\_094 46

FUND #: 095 <u>Revenue</u>	SEWER IMPACT  Description	3YR AVERAGE	Budget FY 2021-22	Proposed FY 2022-2023
31056	SEWER DEVELOPMENT IMPACT FEES	75,506		(*)
	Total Revenue	75,506		:#0
			(205,466)	
Expense	Description	3YR AVERAGE	Budget FY 2021-22	Proposed FY 2022-2023
4013 5003	SEWER EQUIP. PURCHASE			70,000
	Total Expense	(元)		70,000
			ž.	70,000
	Total Salaries and Expense			70,000
			in the second se	70,000
	Total Net	75,506		(70,000)
			(205,466)	(70,000)

FUND #: 096 <u>Revenue</u> 31051	STROM DRAIN IMPACT  Description  STORM DRAIN IMPACT FEES  Total Revenue	3YR AVERAGE 37,091 37,091	Budget FY 2021-22 	Proposed FY 2022-2023
Expense 4100 5101	<u>Description</u> STORM DRAIN PROJECT PROJECT <i>Total Expense</i>	3YR AVERAGE 35,716 35,716	Budget FY 2021-22	Proposed FY 2022-2023 80,000 80,000
	Total Salaries and Expense	35,716	(35,716)	80,000 80,000
	Total Net	1,375	(64,744)	(80,000) (80,000)

FUND #: 097 <u>Revenue</u> 31052	TRAFFIC IMPACT  Description  TRAFFIC IMPACT FEES  Total Revenue	3YR AVERAGE 44,912 44,912	Budget FY 2021-22	Proposed FY 2022-2023
Expense 4090 5102	Description TRAFFIC PROJECT - DEVELOPMENT FEES Total Expense	3YR AVERAGE	Budget FY 2021-22	Proposed FY 2022-2023 257,000 257,000
	Total Salaries and Expense _			257,000 257,000
	Total Net	44,912	(119,556)	(257,000) (257,000)

FUND #: 098 Revenue	PARK / REC IMPACT Description	3YR AVERAGE	Budget FY 2021-22	Proposed FY 2022-2023
31053	PARKS & RECREATION IMPACT FEES	124,637	*	380
	Total Revenue	124,637	19 <del>5</del>	EN
Expense 4080 5103	Description RECREATION PROJECT	3YR AVERAGE	Budget FY 2021-22	Proposed FY 2022-2023 445,000
	Total Expense	*	U#	445,000
	Total Salaries and Expense	<del></del>	- <del>18 ;</del> (=	445,000 445,000
	Total Net	124,637	(333,322) -100,00%	(445,000) (445,000) #DIV/0!

FUND #: 099 <u>Revenue</u> 31055	WATER IMPACT FEE  Description WATER DEVELOPMENT IMPACT FEES  Total Revenue	3YR AVERAGE 65,365 65,365	Budget FY 2021-22	Proposed FY 2022-2023
Expense 4012 3007 4012 5003 4012 5004	<u>Description</u> WATER OPER INSTALL WATR MT WATER EQUIP. PURCHASE WATER SOFTWARE <i>Total Expense</i>	3YR AVERAGE	Budget FY 2021-22	Proposed FY 2022-2023 55,000 70,000 15,000 140,000
	Total Salaries and Expense			140,000 140,000
	Total Net	65,365	(178,184)	(140,000) (140,000)

### **GRANT TOTALS**

		GIVAIN	ITOTALS		
Grant Name	Amount	Match Amount	Award Start Date	Fund	Project
Highway 33 Beautyfication	1,768,349		9/10/2008	078	Roadway improvement on HWY33 from 8th St. to 15th St.
CML-5224(023)	67,817	¥	5/13/2019	127	Poso Canal Near the river park & Maldonado Park Entrance at Zozaya St. and Father Craig
C-06-8124-210 Wastewater Treatement Plant Improvement	6,731,794	<b>(4</b> )	10/8/2018	129	Wastewater treatment plant
18-CDBG-12895 Waterline Replacement	2,350,000	87	9/15/2020	131	Water Line Replacement, in the area of Zozaya Street, Allardt Drive, Mendoza, Drive, and "T" Street.
Multi-Benefit Flood Management Project	349,849	<del>1</del> 70	5/14/2019	132	Firebaugh Multi-Benefit Flood Management Project
Cares Act Airport - 3-06-0346-008-2020	20,000		5/26/2020	133	Airport
Tobacco Grant	81,215	-		134	The City of Firebaugh Police Department agrees to assign (1) one full-time Police Officer to the Firebaugh Las Deltas School District schools. The base of operations for the Officer will be Firebaugh High School and Firebaugh Middle School where it is understood that the officer will respond to related school calls, as needed, attend school meetings, and provide anti-tobacco and anti-drug education at all schools and within the community.
STPL-5224(025)	270,000	; <del>7</del> ,/	9/15/2020	135	8th St. from P St. to SR33 - Pavement
20-CDBG-12000 - Fire Station	3,500,000	*1	10/27/2020	136	New Fire House
CML-5244(026) SAIPAN ALLEY	55,000		11/10/2020	137	Saipan Alley from Saipan Ave to 15th St. Soars Alley between 8th St. to 7th St., and Beehive Alley from Saipan Ave to Corregidor Ave.
CML-5244(027) J STREET	54,072	=11	11/17/2020	138	J Street between 10th St. and Nees Ave. and 10th Street between
20-CDBG-CV1-00030 - FOOD BANK / HOT MEAL	18,500	-	3/24/2021	139	Community Development Block Grant - Coronavirus Response Round 3 (CDBG-CV1).
Local Early Action Planning (LEAP) Grants Program Award	65,000	<b>=</b> 0	4/27/2021	140	The LEAP Program reflects the state's commitment to work in partnership with local governments to address Califonia's critical housing needs.
Prop. 64 Public Health & Safety Grant Cohort 2 Agreement # BSCC 947-21	78,578	(2)	5/1/2021	141	Police Officer for PAL and Community Outreach
PD Court House	1,200,000		11/3/2014	199	Police to convert court house to new Police Department
SB170 PUBLIC SAFETY REGIONAL SUPPORT	2,000,000		11/10/2021	196	Police to convert court house to new Police Department
TOTALS	18,610,174	<b></b> 8			

Grant Totals 52

FUND #:078 <u>Revenue</u> 3801	HIGHWAY 33  Description GRANT INCOME	3YR AVERAGE	Budget Fiscal Yr 2020	Actual Fiscal Yr 2020	Approved FY 2020-2021 1,768,349
	Total Revenue	2)	35.1	æ	1,768,349 1,768,349 0.00%
Expense 4090 4102	Description WATER PRELIMINIARY ENGINEERING Total Expense	3YR AVERAGE	Proposed FY 2019-2020	Actual Fiscal Yr 2019	Proposed FY 2019-2020 1,768,349 1,768,349 - 0.00%
	Total Salaries and Expense	**			1,768,349 1,768,349 0.00%
	Total Net	( <u>190</u> )).	(. •		0.00%

HIGHWAY33-Fund078 53

FUND #: 127 Revenue 3801	CML-5224-(023) - Pedestrian Walkway <u>Description</u> GRANT INCOME	3YR AVERAGE	Budget Fiscal Yr 2021 73,150	Actual Fiscal Yr 2021	Approved FY 2021-2022 67,817
	Total Revenue		73,150	æ	67,817 (5,333) -7.29%
Expense	Description	3YR AVERAGE	Budget Fiscal Yr 2021	Actual Fiscal Yr 2021	Approved FY 2021-2022
4092 4102	BICYCLE/PEDESTRIAN PATHWAY - PRELIM, ENGINEERING		73,150	5,333	67,817
	Total Expense	*	73,150	5,333	67,817 (5,333) -7.29%
	Total Salaries and Expense	· · · · · · · · · · · · · · · · · · ·	73,150	5,333	67,817 (5,333) -7.29%
	Total Net			(5,333)	0.00%

CML-5524(023)-FUND127 54

FUND #: 129 <u>Revenue</u> 3801	C-06-8124-210 WASTEWATER TREATMENT Description GRANT INCOME	PLANT INMPROVEME 3YR AVERAGE	Budget Fiscal Yr 2021 6,858,000	Actual Fiscal Yr 2021 58,269	Approved FY 2021-2022 6,731,794
	Total Revenue	***	6,858,000	58,269	6,731,794 (126,206) -1.84%
Expense	Description	3YR AVERAGE	Budget Fiscal Yr 2021	Actual Fiscal Yr 2021	Approved FY 2021-2022
4013 5340	SEWER WASTE WATER TREAMENT PLANT	· · · · · · · · · · · · · · · · · · ·	6,858,000	126,206	6,731,794
	Total Expense	: <u></u>	6,858,000	126,206	6,731,794 (126,206) -1.84%
	Total Salaries and Expense		6.858.000	126,206	6,731,794
	· · · · · · · · · · · · · · · · · · ·		3,030,000	250,200	(126,206) -1.84%
	Total Net	-		(67,937)	0.00%

SEWER - C068124210-FUND129 55

FUND #:131 <u>Revenue</u> 3801	18-CDBG-12895 - WATERLINE REPLACEMENT  Description  GRANT INCOME	3YR AVERAGE	Budget Fiscal Yr 2021	Actual Fiscal Yr 2021	Approved FY 2021-2022 2,350,000
3601	Total Revenue	<u> </u>		•	2,350,000 2,350,000 2,350,000 0.00%
Expense 4012 4102 4012 4103 4012 4104	Description WATER PRELIMINIARY ENGINEERING WATER CONSTRUCTION ENGINEERING WATER CONSTRUCTION  Total Expense	3YR AVERAGE	Budget Fiscal Yr 2021	Actual Fiscal Yr 2021	Approved FY 2021-2022 163,953 14,672 2,171,375 2,350,000
	Total Salaries and Expense	<u> </u>	<u> </u>	- F	2,350,000 2,350,000 0.00%
	Total Net		= = = = = = = = = = = = = = = = = = = =		0.00%

<b>FUND #:132</b>	MULTI-BENEFIT FLOOD MANAGEMENT PRO	JECT			
Revenue 3801	Description GRANT INCOME	3YR AVERAGE	Budget Fiscal Yr 2021	Actual Fiscal Yr 2021 41,720	Approved FY 2021-2022 349,849
	Total Revenue	*		41,720	349,849 349,849 0.00%
Expense 4100 3506	Description ADMINISTRATION ENGINEERING	3YR AVERAGE	Budget Fiscal Yr 2021	Actual Fiscal Yr 2021 57,940	Approved FY 2021-2022 349,849
	Total Expense	Ø <b>₹</b> 2		57,940	349,849 0.00%
	Total Salaries and Expense	(3)	ŧ	57,940	349,849 349,849 0.00%
	Total Net		<u> </u>	(16,219)	
			•		0.00%

FLOOD MANAGEMENT FUND 132 57

Approved FY 2021-2022 20,000	Actual Fiscal Yr 2021	Budget Fiscal Yr 2021	3YR AVERAGE	CARES ACT AIRPORT - 03-06-0346-008-2020  Description GRANT INCOME	FUND #:133 Revenue 3801
20,000 20,000 0.00%			<b>1</b>	Total Revenue	
Approved FY 2021-2022 20,000	Actual Fiscal Yr 2021	Budget Fiscal Yr 2021	3YR AVERAGE	Description AIRPORT PRELIMINIARY ENGINEERING	Expense 4190 3506
20,000 20,000 0.00%	-	er:	œq.	Total Expense	
20,000 20,000 0.00%	5.		<b>3</b> );	Total Salaries and Expense	
				Total Net	

CARES ACT AIRPORT FUND 133 58

<b>FUND #: 134</b>	TOBACCO GRANT FIREBAUGH L	AS-DELTAS SCHOOL				
Expense	Description	3YR AVERAGE	Budget Fiscal Yr 2021	Actual Fiscal Yr 2021	Approved FY 2021-2022	
4130 1000	POLICE SALARIES				55,480	
4130 1010	POLICE FICA				4,245	
4130 1013	POLICE PERS				7,240	
4130 1016	POLICE UNIFORM EXPENSE				900	
4130 1025	POLICE MEDICAL INSURAN				3,600	
4130 1026	POLICE DENTAL INSURANC				1,149	
4130 1027	POLICE VISION INSURANC			15	101	
	Total Salaries			•	72,715	
Expense	Description	3YR AVERAGE	Budget Fiscal Yr 2021	Actual Fiscal Yr 2021	Approved FY 2021-2022	
4130 3509	POLICE OTHER COST			<u> </u>	8,500	
	Total Expense	*	<b>≅</b> 9	·	8,500	
	Total Salaries and Expense		<u> </u>	· · · · · · · · · · · · · · · · · · ·	81,215 81,215	

TOBACCO GRANT FUND 134 59

Approved FY 2021-2022	Actual Fiscal Yr 2021	Budget Fiscal Yr 2021	yement 3YR AVERAGE	P St. to HWY33 - Pav	STPL-5224(025) 8th St. From I Description GRANT INCOME	FUND #: 135 Revenue 3801
270,000 270,000	<del>-</del>			Total Revenue	GRANT INCOME	3001
2,0,000						
Approved FY 2021-2022	Actual Fiscal Yr 2021	Budget Fiscal Yr 2021	3YR AVERAGE		Description	Expense
247,706	: *************************************				8 STS & RDS CONST. ENG.	4090 4103 - G18
22,294				_	8 STS & RDS CONSTRUCTION	4090 4104 - G18
270,000	*	1961	( <b>*</b> ))	Total Expense		
				Total Net		
0.00%						

Revenue	20-CDBG-12000 FIRE Description GRANT INCOME	Total Revenue	3YR AVERAGE	Budget Fiscal Yr 2021	Actual Fiscal Yr 2021	Approved FY 2021-2022 3,500,000 3,500,000
4140 3513 - G15 F	Description FIRE OTHER SERVICES FIRE CONSTRUCTION	Total Expense	3YR AVERAGE	Budget Fiscal Yr 2021	Actual Fiscal Yr 2021	Approved FY 2021-2022 60,000 3,440,000 3,500,000
		Total Net	<u> </u>			0.00%

FUND #: 137 <u>Revenue</u> 3801	CML-5244(026) SAIPAN ALI <u>Description</u> GRANT INCOME	LEY	3YR AVERAGE	Budget Fiscal Yr 2021	Actual Fiscal Yr 2021	Approved FY 2021-2022 55,000
		Total Revenue				55,000
Expense 4090 4102 - G20	Description STS & RDS PRELIM, ENG.		3YR AVERAGE	Budget Fiscal Yr 2021	Actual Fiscal Yr 2021	Approved FY 2021-2022 55,000
		Total Expense	:::	395	-	55,000
		Total Net		(AP)		
						0.00%

CML-5244(026) SAIPAN FUND 137

FUND #: 138 CML-5244 Revenue Descriptio GRANT IN		3YR AVERAGE	Budget Fiscal Yr 2021	Actual Fiscal Yr 2021	Approved FY 2021-2022 54,072 54,072
Expense Descriptio 4090 4102 - G21 STS & RDS		3YR AVERAGE	Budget Fiscal Yr 2021	Actual Fiscal Yr 2021	Approved FY 2021-2022 54,072 54,072
	Total Net		<u>≈</u>	<u>u</u> .	0.00%

Actual Fiscal Yr 2021	Budget Fiscal Yr 2021	3YR AVERAGE	20-CDBG-CV1-030 FOOD BANK / HOT MEALS  Description GRANT INCOME	FUND #: 139 <u>Revenue</u> 3801
=	(2)	*	Total Revenue	
Actual Fiscal Yr 2021	Budget Fiscal Yr 2021	3YR AVERAGE	Description CDBG PROJECTS OTHER SERVICES	Expense 4016 3513 - G16
	3 <b>9</b> 3	: <b>:</b> ::::::::::::::::::::::::::::::::::	Total Expense	
		<u>*</u>	Total Net	

FUND #: 140 <u>Revenue</u> 3801	2020 LOCAL EARLY ACTION PLANNING (LEAD Description GRANT INCOME	P) <u>3YR AVERAGE</u>	Budget Fiscal Yr 2021	Actual Fiscal Yr 2021	Approved FY 2021-2022 65,000
	Total Revenue			•	65,000
Expense 4009 3513 - G17	Description GRANT FUNDING OTHER SERVICES	3YR AVERAGE	Budget Fiscal Yr 2021	Actual Fiscal Yr 2021	Approved FY 2021-2022 65,000
	Total Expense	ä	*	· •	65,000
	Total Net	<u> </u>		<u> </u>	<u> </u>
					0.00%

FUND #: 141 <u>Revenue</u> 3801	BSCC 947-21 (PAL)  Description GRANT INCOME	3YR AVERAGE	Budget Fiscal Yr 2021	Actual Fiscal Yr 2021	Approved FY 2021-2022 78,578
	Total Revenue		· · ·	•	78,578
Expense 4130 1000 4130 1010 4130 1013 4130 1025 4130 1026	Description POLICE SALARIES POLICE FICA POLICE PERS POLICE MEDICAL INSURAN POLICE DENTAL INSURANC	3YR AVERAGE	Budget Fiscal Yr 2021	Actual Fiscal Yr 2021	Approved FY 2021-2022 46,775 3,578 6,101 4,578 1,148
4130 1027	POLICE VISION INSURANC				101
	Total Salaries	2 E	· · · · · · · · · · · · · · · · · · ·	2	62,281 62,281
4130 2001 4130 2009 4130 2505 4133 5005	POLICE OFFICE SUPPLIES POLICE OPERATIONAL POLICE TRANS & TRAVEL PUBLIC SAFETY COMPUTER  Total Expense			(2) (2) (3) (4) (4)	4,300 8,562 985 2,450 16,297
	Total Salaries and Expense	= ====	<del></del>		78,578 78,578
	Total Net		,		(#2)

FUND #: 196 <u>Revenue</u> 3801	SB170 PUBLIC SAFETY REGIONAL SUPPORT  Description GRANT INCOME	3YR AVERAGE	Budget Fiscal Yr 2021	Actual Fiscal Yr 2021	Approved FY 2021-2022 2,000,000
5001	Total Revenue	- 5		SE()	2,000,000
Expense 4130 4104 P03	Description SB170 PUBLIC POLICE CONSTRUCTION Total Expense	3YR AVERAGE	Budget Fiscal Yr 2021	Actual Fiscal Yr 2021	Approved FY 2021-2022 2,000,000 2,000,000
	Total Salaries and Expense				2,000,000 2,000,000
	Total Net			(w):	

SB170 PUBLIC SAFETY FUND196 67

Revenue 3801	Description GRANT INCOME  Total Revenue	3YR AVERAGE	Budget Fiscal Yr 2021	Actual Fiscal Yr 2021 754,026 754,026	Approved FY 2021-2022 529,919 529,919
Expense 4130 3506 4130 3513 4130 4104	Description PD COURT HOUSE POLICE ENGINEERING PD COURT HOUSE POLICE OTHER SERVICES PD COURT HOUSE POLICE CONSTRUCTION  Total Expense	3YR AVERAGE	Budget Fiscal Yr 2021	Actual Fiscal Yr 2021 248 3,678 220,182 224,107	Approved FY 2021-2022
	Total Salaries and Expense		·	224,107	<u>529,919</u> 529,919
	Total Net			529,919	(0)

POLICE COURT HOUSE FUND 199

#### **RESOLUTION NO. 22-32**

# A RESOLUTION OF THE CITY COUNCIL OF THE CITY OF FIREBAUGH, DESIGNATING VOTING DELEGATE AND ALTERNATE(S) FOR THE LEAGUE OF CALIFORNIA CITIES ANNUAL MEETING, SEPTEMBER 7-9, LONG BEACH.

The City Council of the City of Firebaugh does hereby resolve as follows:

Council Member(s)

AYES:

**SECTION 1.** Mayor Brady Jenkins, is hereby designated as the City of Firebaugh voting delegate to the League of California Cities Annual Conference & Expo, September 7-9, in Long Beach.

**SECTION 2.** Council Member Freddy Valdez and City Manager Ben Gallegos, are hereby designated as the City of Firebaugh alternate voting delegates to the League of California Cities Annual Conference & Expo, September 7-9, in Long Beach.

**SECTION 3**. The City Clerk shall certify to the adoption of this Resolution and transmit a certified copy therefor to the appointee.

The foregoing Resolution was approved and adopted at a regular meeting of the City Council of the City of Firebaugh held on the 20<sup>th</sup> day of June, 2022, by the following vote:

Brady Jenkins,	Mayor	Rita Lozano, Deputy City Clerk
APPROVED:		ATTEST:
ABSTAIN:	Council Member(s)	
ABSENT:	Council Member(s)	
NOES:	Council Member(s)	
		Y.



1. VOTING DELEGATE

CITY:	
OFFICIENCE ATTEMPT	

## 2022 ANNUAL CONFERENCE VOTING DELEGATE/ALTERNATE FORM

Please complete this form and return it to Cal Cities office by Friday, <u>September 2</u>, <u>2022</u>. Forms not sent by this deadline may be submitted to the Voting Delegate Desk located in the Annual Conference Registration Area. Your city council may designate one voting delegate and up to two alternates.

To vote at the Annual Business Meeting (General Assembly), voting delegates and alternates must be designated by your city council. Please attach the council resolution as proof of designation. As an alternative, the Mayor or City Clerk may sign this form, affirming that the designation reflects the action taken by the council.

**Please note**: Voting delegates and alternates will be seated in a separate area at the Annual Business Meeting. Admission to this designated area will be limited to individuals (voting delegates and alternates) who are identified with a special sticker on their conference badge. This sticker can be obtained only at the Voting Delegate Desk.

Name:	<u>e</u>
Title:	,
2. VOTING DELEGATE - ALTERNATE	3. VOTING DELEGATE - ALTERNATE
Name:	Name:
Title:	Title:
ATTACH COUNCIL RESOLUTION DESIGNAT	TING VOTING DELEGATE AND ALTERNATES OR
ATTEST: I affirm that the information providesignate the voting delegate and alter	ided reflects action by the city council to nate(s).
Name:	Email
Mayor or City Clerk(circle one) (signature)	Date Phone

Please complete and return by Friday, September 2, 2022 to:

Darla Yacub, Assistant to the Administrative Services Director

E-mail: dyacub@calcities.org; Phone: (916) 658-8254